

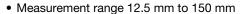
Vishay Sfernice

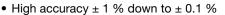
Precision Linear Transducers, Conductive Plastic, Up to 150 mm



The 38 L is a very compact model especially designed for precise measurement of short travels.

FEATURES







- Long life
- · Essentially infinite resolution
- Very small dimension: external diameter = 9.52 mm
- Material categorization: for definitions of compliance please see <u>www.vishay.com/doc?99912</u>

QUICK REFERENCE DATA				
Sensor type	LINEAR, conductive plastic			
Output type	Wires			
Market appliance	Professional			
Dimensions	9.52 mm dia.			

Theoretical electrical travel (TET)	From 12.5 mm to 150 mm see Table 1				
Actual electrical travel (AET)	AET = TET + 1 mm				
Independent linearity (over TET)	\leq ± 1 % - \leq ± 0.5 % \leq ± 0.25 % for E ≥ 25 mm \leq ± 0.1 % for E ≥ 50 mm				
Repeatability	≤ 0.01 %				
Ohmic values (R _T)	From 400 Ω/cm to 4 kΩ/cm				
Resistance tolerance at 20 °C	± 20 %				
Maximum power rating	0.05 W/cm at 70 °C, 0 W at 125 °C				
Wiper current	Recommended: a few µA - 1 mA max. (continuous)				
Load resistance	Minimum 10 ³ x R _T				
Insulation resistance	≥ 1000 MΩ, 500 V _{DC}				
Dielectric strength	≥ 500 V _{RMS} , 50 Hz				

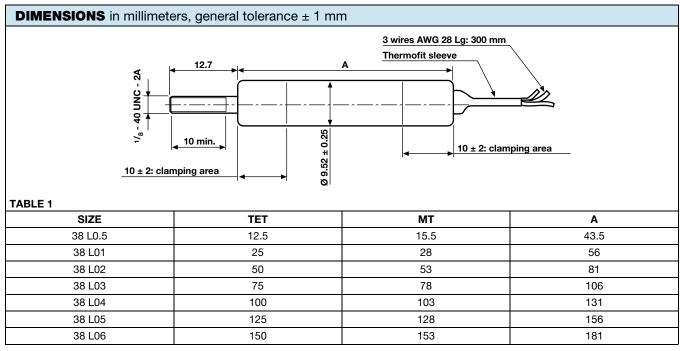
MECHANICAL SPECIFICATIONS					
Mechanical travel (MT)	MT = TET + 3 mm ± 1 mm				
Housing	Anodized aluminum				
Operating force	0.35 N typical				
Termination 3 wires PTFE AWG 26 length: 300 mm					
Wiper	Precious metal multifinger				

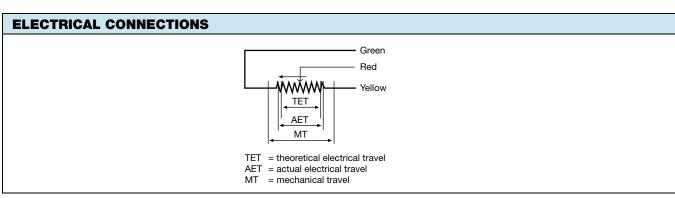
PERFORMANCE					
Operating life	25 million cycles typical/1 Hz/T $^{\circ}$ = 20 $^{\circ}$ C ± 5 $^{\circ}$ C/80 $^{\circ}$ TET				
Temperature range	-55 °C to +125 °C				
Sine vibration on 3 axes	1.5 mm peak to peak or 15 g - 10 Hz - 2000 Hz				
Mechanical shocks on 3 axes	50 g -11 ms - half sine				

Note

• Nothing stated herein shall be construed as a guarantee of quality or durability

Vishay Sfernice





ORDERING INFORMATION / DESCRIPTION							
REC	38	L	0.5	С	102	W	e1
SERIES	MODEL	NUMBER OF TRACKS	ELECTRICAL TRAVEL	LINEARITY	OHMIC VALUE	MODIFICATIONS	LEAD FINISH
		L = 1 track	0.5 = 12.5 mm 1 = 25 mm 2 = 50 mm 3 = 75 mm 4 = 100 mm 5 = 125 mm 6 = 150 mm	A: ± 1 % B: ± 0.5 % C: ± 0.25 % D: ± 0.1 %	First 2 digits are significant numbers 3 rd digit indicates number of zeros	Special feature code number	Sn Ag Cu

SAP PART NUMBERING GUIDELINES						
RE	38 L	0.5	С	C 102		
SERIES	MODEL	TET	LINEARITY	OHMIC VALUE	SPECIAL FEATURES	



Legal Disclaimer Notice

Vishay

Disclaimer

ALL PRODUCT, PRODUCT SPECIFICATIONS AND DATA ARE SUBJECT TO CHANGE WITHOUT NOTICE TO IMPROVE RELIABILITY, FUNCTION OR DESIGN OR OTHERWISE.

Vishay Intertechnology, Inc., its affiliates, agents, and employees, and all persons acting on its or their behalf (collectively, "Vishay"), disclaim any and all liability for any errors, inaccuracies or incompleteness contained in any datasheet or in any other disclosure relating to any product.

Vishay makes no warranty, representation or guarantee regarding the suitability of the products for any particular purpose or the continuing production of any product. To the maximum extent permitted by applicable law, Vishay disclaims (i) any and all liability arising out of the application or use of any product, (ii) any and all liability, including without limitation special, consequential or incidental damages, and (iii) any and all implied warranties, including warranties of fitness for particular purpose, non-infringement and merchantability.

Statements regarding the suitability of products for certain types of applications are based on Vishay's knowledge of typical requirements that are often placed on Vishay products in generic applications. Such statements are not binding statements about the suitability of products for a particular application. It is the customer's responsibility to validate that a particular product with the properties described in the product specification is suitable for use in a particular application. Parameters provided in datasheets and / or specifications may vary in different applications and performance may vary over time. All operating parameters, including typical parameters, must be validated for each customer application by the customer's technical experts. Product specifications do not expand or otherwise modify Vishay's terms and conditions of purchase, including but not limited to the warranty expressed therein.

Hyperlinks included in this datasheet may direct users to third-party websites. These links are provided as a convenience and for informational purposes only. Inclusion of these hyperlinks does not constitute an endorsement or an approval by Vishay of any of the products, services or opinions of the corporation, organization or individual associated with the third-party website. Vishay disclaims any and all liability and bears no responsibility for the accuracy, legality or content of the third-party website or for that of subsequent links.

Except as expressly indicated in writing, Vishay products are not designed for use in medical, life-saving, or life-sustaining applications or for any other application in which the failure of the Vishay product could result in personal injury or death. Customers using or selling Vishay products not expressly indicated for use in such applications do so at their own risk. Please contact authorized Vishay personnel to obtain written terms and conditions regarding products designed for such applications.

No license, express or implied, by estoppel or otherwise, to any intellectual property rights is granted by this document or by any conduct of Vishay. Product names and markings noted herein may be trademarks of their respective owners.

Mouser Electronics

Authorized Distributor

Click to View Pricing, Inventory, Delivery & Lifecycle Information:

Vishay:

RE38L1D202B RE38L1D202 RE38L4D103 RE38L2C502 RE38L4D502