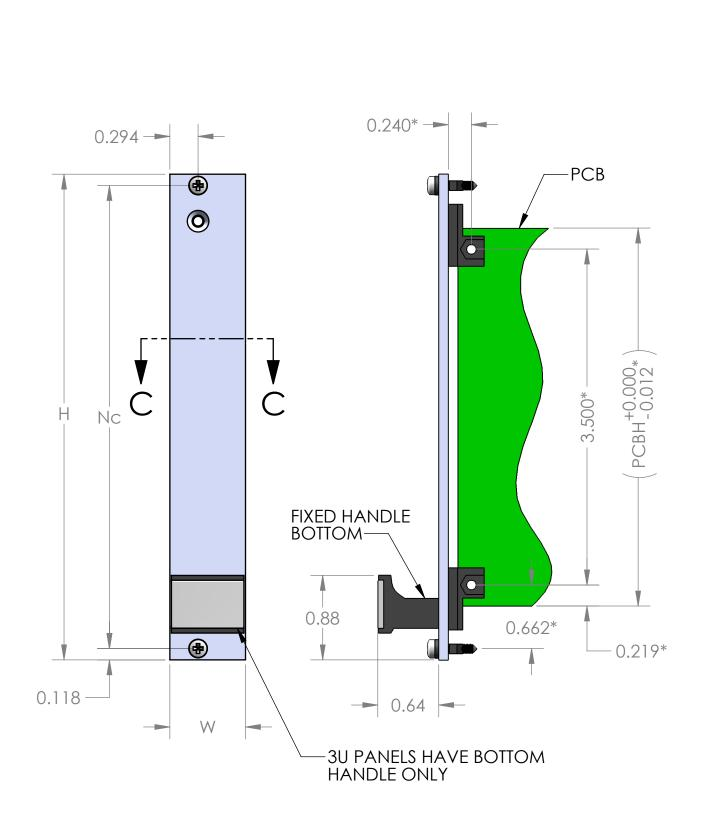
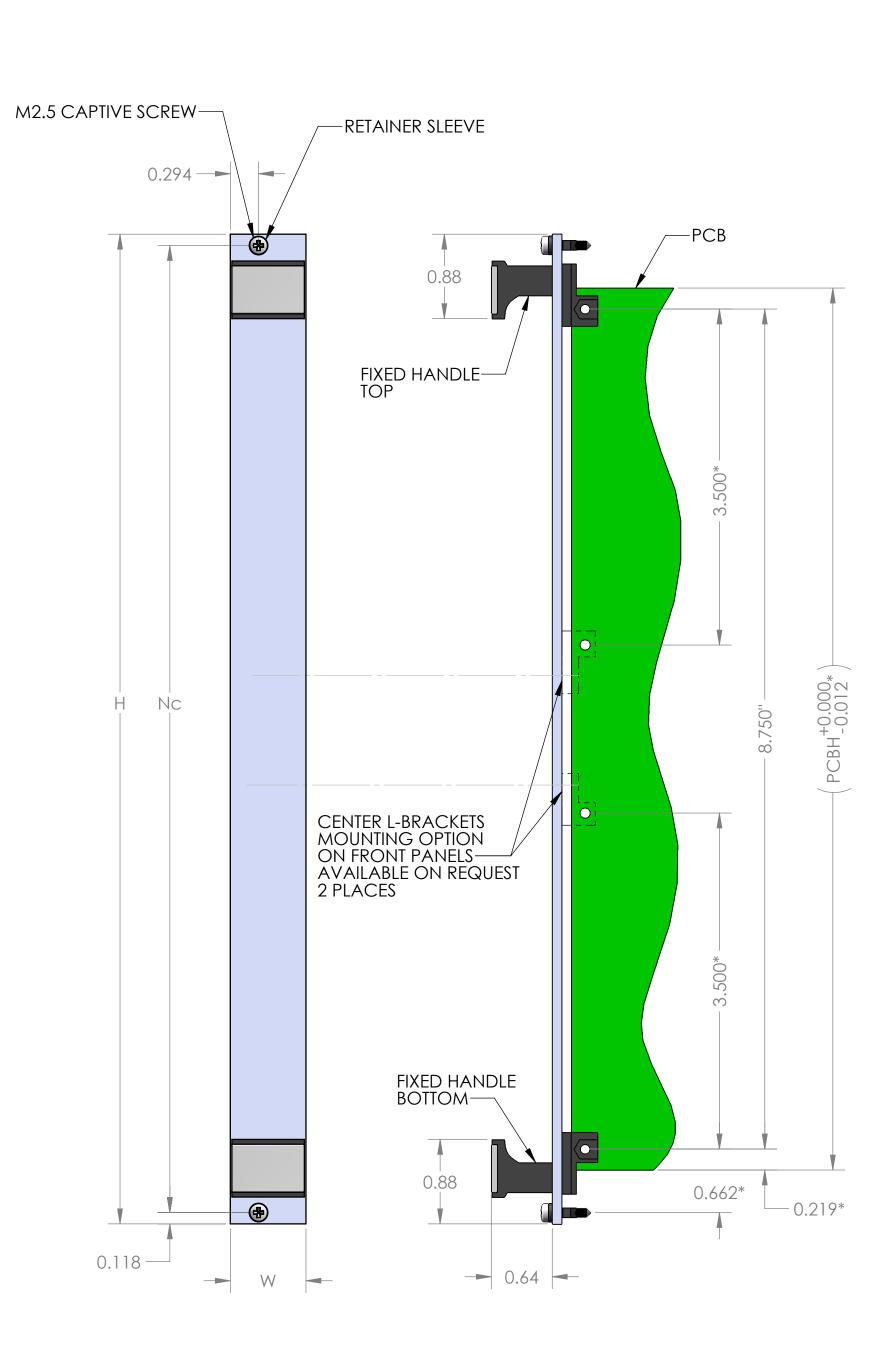
PART NO TABULATION

PART NO	DESCRIPTION	Н	W	Nc	PCBH
FP04-3U	3U X 4HP		0.788		
FP08-3U	3U X 8HP	5.059	1.588	4.823	3.937
FP12-3U	3U X 12HP		2.388		
FP04-6U	6U X 4HP		0.788		
FP08-6U	6U X 8HP	10.309	1.588	10.073	9.187
FP12-6U	6U X 12HP		2.388		
FP04-9U	9U X 4HP		0.788		
FP08-9U	9U X 8HP	15.559	1.588	15.323	14.437
FP12-9U	9U X 12HP		2.388		






6U HIGH PANEL

- 5. FURNISHED UNASSEMBLED
- 4. EACH FRONT PANEL KIT INCLUDES FRONT PANEL, FIXED HANDLES AND PCB ATTACHMENT HARDWARE

3U HIGH PANEL

- 3. * INDICATES DIMENSIONS PER IEEE 1101.1
- 2. PCB SHOWN FOR REFERENCE ONLY. NOT PART OF FRONT PANEL KIT
- 1. FRONT PANELS ARE SHOWN ASSEMBLED WITH TYPE II EJECTOR HANDLES

NOTES: UNLESS OTHERWISE SPECIFIED



O.154*

PCB ATTACHMENT PLANE

PCB FRONT EDGE

FRONT PANEL
INSIDE SURFACE

(0.100) THICK
FRONT PANEL

DESCRIPTION

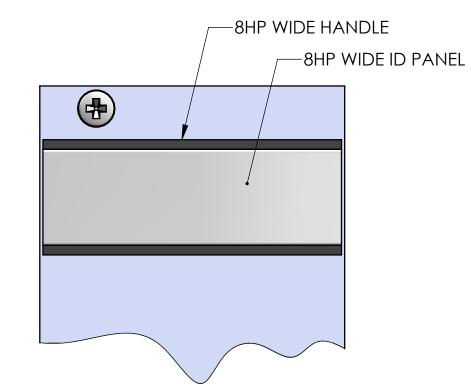
DATE APPROVED

02/14/12

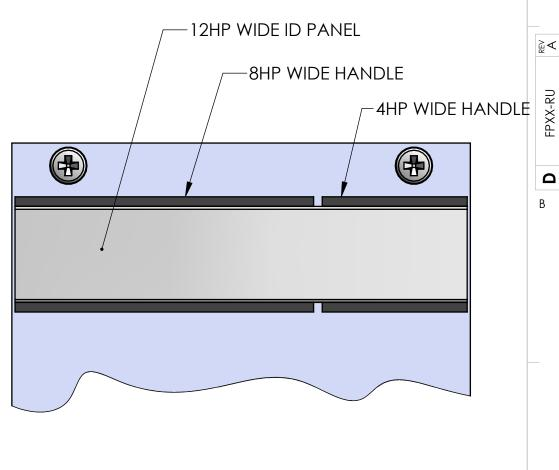
SECTION C-C SCALE 2: 1 FOR 3U, 6U, AND 9U HIGH, 4HP, 8HP, AND 12HP PANELS

ZONE REV

ALL A INITIAL RELEASE



8HP WIDE PANEL DETAIL



12HP WIDE PANEL DETAIL

UNLESS OTHERWISE SPECIFIED:
DIMENSIONS ARE IN INCHES
TOLERANCES:
DEC X.X ±0.1
DEC X.XX ±0.03
DEC X.XX ±0.010
FRACTIONS ±0.050
ANGLES ±1°
THIRD ANGLE PROJECTION
MATERIAL

DATE

DRAWN
TRUSHAR

02/14/12

DRAWN
TRUSHAR

02/14/12

FRONT PANEL, 1101.1
FIXED HANDLE, TYPE V,
NON EMC

SIZE DWG. NO.

REV
FPXX-RU

SCALE: 1:1 CAGE CODE: 82893 SHEET 1 OF 1

9U HIGH PANEL

3

Mouser Electronics

Authorized Distributor

Click to View Pricing, Inventory, Delivery & Lifecycle Information:

Vector:

FP04-6U FP08-6U FP08-3U FP04-3U