222A111-25/225-0 ACTIVE



RAYCHEM

TE Internal #: 584367-000


Heat Shrink Boots, Right Angle, Size 222, 25, 25, Adhesive Precoat

Adhesive Requirement, -75 – 150 °C [-103 – 302 °F]

View on TE.com >



Wire Protection & Management > Heat Shrink Shapes > Heat Shrink Boots > Heat Shrink Boots: Non Lipped, Right Angle



Body Orientation: Right Angle Molded Part Shape Code: 222

Lipped: No

Material Code: 25

Material Systems Code: **25**

All Heat Shrink Boots: Non Lipped, Right Angle (94)

Features

Configuration Features

Lipped	No
Adhesive Requirement	Adhesive Precoat
Body Features	
Primary Product Material	Fluid Resistant Modified Elastomer
Material Code	25
Material Systems Code	25
Housing Features	
Body Orientation	Right Angle
Dimensions	
Compatible Cable Diameter (Max)	5 mm, 6 mm, 7 mm[.196 in][.23 in][.27 in]
Compatible Cable Diameter Range	3.8 – 9.9 mm[3.8 – 9.1 in]
Usage Conditions	
Operating Temperature Range	-75 – 150 °C[-103 – 302 °F]
Resistance Protection	Long-Term Fluid Exposure at High Temperatures

BS-G-198-5-DE, DEF Std 59-97 Issue 3 Type

Industry Standards

Compatible With Approved Standards Products



	DE, IEC 62329-3-102, MIS-34867
Other	
Molded Part Shape Code	222
Adhesive Code	225

Product Compliance

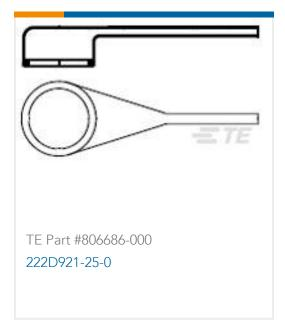
For compliance documentation, visit the product page on TE.com>

EU RoHS Directive 2011/65/EU	Compliant
EU ELV Directive 2000/53/EC	Compliant
China RoHS 2 Directive MIIT Order No 32, 2016	No Restricted Materials Above Threshold
EU REACH Regulation (EC) No. 1907/2006	Current ECHA Candidate List: JAN 2024 (240) Candidate List Declared Against: JAN 2024 (240) Does not contain REACH SVHC
Halogen Content	Low Halogen - Br, Cl, F, I < 900 ppm per homogenous material. Also BFR/CFR/PVC Free
Solder Process Capability	Not applicable for solder process capability

Product Compliance Disclaimer

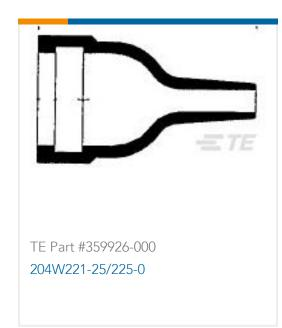
This information is provided based on reasonable inquiry of our suppliers and represents our current actual knowledge based on the information they provided. This information is subject to change. The part numbers that TE has identified as EU RoHS compliant have a maximum concentration of 0.1% by weight in homogenous materials for lead, hexavalent chromium, mercury, PBB, PBDE, DBP, BBP, DEHP, DIBP, and 0.01% for cadmium, or qualify for an exemption to these limits as defined in the Annexes of Directive 2011/65/EU (RoHS2). Finished electrical and electronic equipment products will be CE marked as required by Directive 2011/65/EU. Components may not be CE marked. Additionally, the part numbers that TE has identified as EU ELV compliant have a maximum concentration of 0.1% by weight in homogenous materials for lead, hexavalent chromium, and mercury, and 0.01% for cadmium, or qualify for an exemption to these limits as defined in the Annexes of Directive 2000/53/EC (ELV). Regarding the REACH Regulation, the information TE provides on SVHC in articles for this part number is based on the latest European Chemicals Agency (ECHA) 'Guidance on requirements for substances in articles' posted at this URL: https://echa.europa.eu/guidance-documents/guidance-on-reach

Customers Also Bought













Documents

Datasheets & Catalog Pages

1654025_Sec4_-25

English

Raychem Molded Parts Visual Guide

English

Product Specifications

Product Specification

English

Mouser Electronics

Authorized Distributor

Click to View Pricing, Inventory, Delivery & Lifecycle Information:

TE Connectivity:

222A111-25/225-0