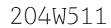
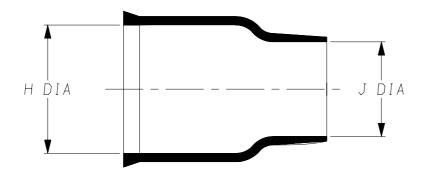


Specification Control Drawing

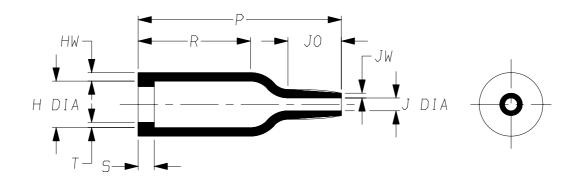


a) Part as supplied.





b) Part after unrestricted recovery.



DIMENSIONS in millimetres (in inches, for reference)

	Н		J		P R		S	Т	JO	ΗW	JW
Part No.	Min	Max	Min	Max	±10%	±10%	±10%	±10%	±10%	±20%	±20%
	a	b	a	b	b	b	b	b	b	b	b
204W511	24	9.2	16	2.8	38	21	3.0	1.0	10	1.6	0.9
	{0.94}	{0.36}	{0.63}	{0.11}	{1.50}	{0.83}	{0.12}	{0.04}	{0.39}	{0.06}	{0.04}

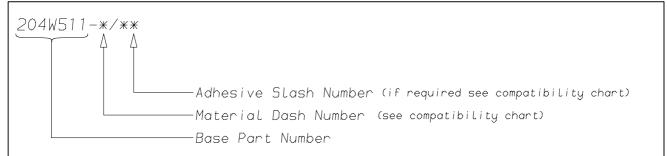
Copyright(!)

The copyright in this drawing is the property of Tyco Electronics UK Ltd. The drawing is issued on the condition that it is not copied, reproduced or disclosed to a third party, either in whole or in part without the prior written consent of Tyco Electronics UK Ltd.

Drawn A.LILLEY.	Checked	Issue	1	Date	September 2008 Conforms to ISO Recommendations
Approval Design	MKTG.	Tech.			3rd Angle Projection Not to Scale

R	aychem	Specific Control	ation Drawing	Part Number	204W511	Issue 1
lss.	Date	E.C.R. No.	Detail	s of Change		

(Ordering Information)



(COMPATIBILITY CHART)

Material Dash Number	Material Description	SPEC Number	Coating Slash Number
-3	POLYOLEFIN, SEMI-RIGID	RT-301	/42,/86, /180
-4	POLYOLEFIN, FLEXIBLE	RT-1304	/42 ,/86, /180
-25	ELASTOMER, FLUID RESISTANT	RW-2070	/42, /86, /225
-130	POLYOLEFIN, COMMERCIAL FLEXIBLE	RW-2008	/42

NOTES

 As supplied dimensions are for uncoated parts, when coating is added entry diameters will reduce by 1.5mm Max.

Tyco Electronics UK Ltd.	Tyco Electronics Corporation
Faraday Road,	300, Constitution Drive,
Swindon, Wiltshire, SN3 5HH	Menlo Park, CA 94025
England	USA
Telephone: (01793) 528171 Fax: 572516	Telephone (650) 361–3860 Fax: (650) 361–5579
Cage Code K1010	Cage Code 06090

Mouser Electronics

Authorized Distributor

Click to View Pricing, Inventory, Delivery & Lifecycle Information:

TE Connectivity: 204W511-25/225-0