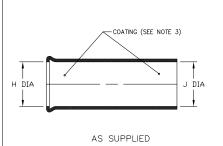
Molded Parts Specification Control Drawing

Part Number : 202G2XX-X-02

Boot, Straight, With Lip Description :

1. All dimensions are in $\frac{\text{Incres}}{[\text{millimeters}]}$

- 2. Dimensions appearing in table are as follows:
 - a As Supplied
 - b After Unrestricted Recovery
- Coating is optional. As supplied dimensions appearing in table are for uncoated parts. When coating is added, entry diameters will be reduced by .06 max.
- On part 202G211, wall thickness will not be measured in transition area.



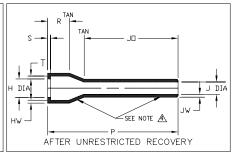


TABLE OF DIMENSIONS											
PART NUMBER	н		J		Р	R	s	Т	JO	HW	JW
	Min	Max	Min	Max	±10%	±10%	Ref	Ref	±10%	Ref	Ref
	a	b	a	ь	ь	b	b	ь	ь	b	ь
202G211-X-02	.94	.39	.94	.29	2.50	<u>.46</u>	.04	.05	1.73	.04	<u>.03</u>
	[23,9]	[9,9]	[23,9]	[7,4]	[63,5]	[11,7]	[1,0]	[1,3]	[43,9]	[1,0]	[0,7]
202G221-X-02	1.07	.52	1.07	.33	2.50	.48	.04	.05	1.17	.04	.03
	[27,2]	[13,2]	[27,2]	[8,4]	[63,5]	[12,2]	[1,0]	[1,3]	[29,7]	[1,0]	[0,7]
202G232-X-02	1.22	.73	1.22	. <u>37</u>	2.50	.48	.04	.05	1.15	.04	.03
	[31,0]	[18,5]	[31,0]	[9,4]	[63,5]	[12,2]	[1,0]	[1,3]	[29,2]	[1,0]	[0,7]
202G242-X-02	1.25	.87	1.25	<u>.42</u>	2.50	<u>.48</u>	.04	.06	1.12	.04	<u>.03</u>
	[31,7]	[22,1]	[31,7]	[10,7]	[63,5]	[12,2]	[1,0]	[1,5]	[12,4]	[1,0]	[0,7]
202G253-X-02	1.53	1.11	1.53	. <u>47</u>	3.50	.42	.05	. <u>07</u>	2.15	.05	.04
	[38,9]	[28,2]	[38,9]	[11,9]	[88,9]	[10,6]	[1,3]	[1,8]	[54,5]	[1,3]	[1,0]



Revision : C

Part Number :

202G2XX-X-02

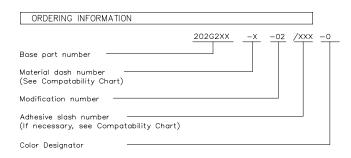
Date: 6/24/05

Description: Boot, Straight, With Lip

Molded Parts Specification Control Drawing

Part Number :	202G2XX-X-02	
Description :	Boot, Straight, With L	.ip

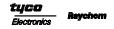
COMPATABILITY CHART							
MATERIAL DASH NO.	MATERIAL DESCRIPTION	RT SPEC	COATING SLASH NO.	COATING S NO.	COATING DESCRIPTION		
-55	Fluoropolymer	RT-1330					
-780	NBCCS	RT-780 TYPE II					
-790	NBCCS	RT-790 TYPE II					



If this document is printed it becomes uncontrolled. Check for the latest revision.

THIS DRAWING IS SUBJECT TO CHANGE WITHOUT NOTICE; CONSULT YOUR NEAREST FIELD REPRESENTATIVE FOR CURRENT REVISION

© 2005 Tyco Electronics Corparation. All rights reserved



TYCO ELECTRONICS 300 CONSTITUTION DRIVE MENLO PARK, CALIFORNIA 94025

Revision: C Date: 6/24/05 Part Number : 202G2XX-X-02 Description: Boot, Straight, With Lip

CAD FILE MP05073

Mouser Electronics

Authorized Distributor

Click to View Pricing, Inventory, Delivery & Lifecycle Information:

TE Connectivity:

202G221-55-0 202G221-780-02-0 202G253-780-3