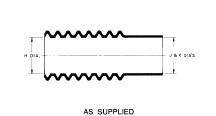


#### Notes:

- 1. All dimensions are in <u>Inches</u> [Millimeters]
- 2. Dimensions appearing in table are as follows:
  - a as supplied
  - b after unrestricted recovery
- 3. Part number 202B521 does not have bulb section.



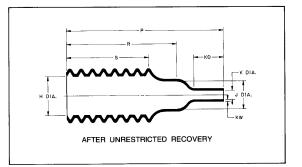


Table of Dimensions											
Part Number	H			l i	K		Р	R	S	ко	KW
	Min a	±5% b	Min a	Max b	Min a	Max b	±10% b	±10% b	±10% 5	±10% b	±20% b
202B521	.99	.99	See Note Three		.99	.22	3.26	See Note Three	2.00	.83	.07
	[25,1]	[25,1]			[25,1]	[5,6]	[82,8]		[50,8]	[21,1]	[1,78]
202B532	1.12	1.12	1.12	.72	1.12	.26	4.16	2.90	2.37	.66	.07
	[28,4]	[28,4]	[28,4]	[18,3]	[28,4]	[6,6]	[105,7]	[73,7]	[60,2]	[16,8]	[1,78]
202B542	1.26	1.26	1.26	.87	1.26	.28	4.63	3.22	2.37	.70	.08
	[32,0]	[32,0]	[32,0]	[22,1]	[32,0]	[7,1]	[117,6]	[81,8]	[60,2]	[17,8]	[2,03]
202B553	1.44	1.44	1.44	1.06	1.44	.33	5.81	3.92	3.09	1.06	.08
	[36,6]	[36,6]	[36,6]	[26,9]	[36,6]	[8,4]	[147,6]	[99,6]	[78,5]	[26,9]	[2,03]
202B563	1.69	1.69	1.69	1.33	1.69	.39	6.80	4.66	3.09	1.11	.08
	[42,9]	[42,9]	[42,9]	[33,8]	[42,9]	[9,9]	[172,7]	[118,4]	[78,5]	[28,2]	[2,03]
202B574	2.03	2.03	2.03	1.67	2.03	.62	7.96	5.02	3.46	1.66	.09
	[51,6]	[51,6]	[51,6]	[42,4]	[51,6]	[15,7]	[202,2]	[127,5]	[87,9]	[42,2]	[2,29]
202B585	2.57	2.57	2.57	2.09	2.57	.80	9.74	6.07	3.46	2.18	.10
	[65,3]	[65,3]	[65,3]	[53,1]	[65,3]	[20,3]	[247,4]	[154,2]	[87,9]	[55,4]	[2,54]
2028596	2.82	2.82	2.82	2.61	2.82	1.05	11.84	7.40	4.19	2.70	.11
	[71,6]	[71,6]	[71,6]	[66,3]	[71,6]	[26,7]	[300,7]	[188,0]	[106,4]	[68,6]	[2,79]
202B598	3.50	3.50	3.42	2.61	3.42	1.05	11.84	7.40	4.19	2.70	.11
	[88,9]	[88,9]	[88,9]	[66,3]	[88,9]	[26,7]	[300,7]	[188,0]	[106,4]	[68,6]	[2,79]

## Raychem

Raychern Corporation 300 Constitution Drive Menio Park, California 94025 415) 361 6055

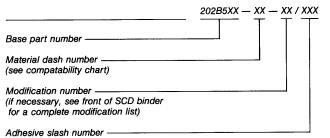
If this document is printed it becomes uncontrolled. Check for the latest revision. Revision: **L** Date: **8-1-85**  Part Number: 202B521 thru 598 Description: Boot, Connector Protector

Part Number: 202B521 thru 598 Description: Boot, Connector Protector Thermofit<sup>®</sup> Molded Parts Specification Control Drawing

### Part Number: 202B521 thru 598 Description: Boot, Connector Protector

Compatability Chart									
Material Dash No.	Material Description	RT Spec	Coating Slash No.	Coating S No.	Coating Description				
- 3	Polyolefin, Semi-Rigid	RT-301	N/A						
- 4	Polyolefin, Flexible	RT-1304	N/A						
- 6	Silicone, Flame Retarded	RT-602	N/A						
- 25	Elastomer, Fluid Resistant	RT-1325	N/A						

#### **Ordering Information:**



(if necessary, see compatability chart)

If this document is printed it becomes uncontrolled. Check for the latest revision.

This drawing is subject to change without notice; consult your nearest field representative for current revision.

## Raychem

Raychern Corporation 300 Constitution Drive Menio Park, California 94025 415) 361 6055

Part Number: 202B521 thru 598 Description: Boot, Connector Protector

# **Mouser Electronics**

Authorized Distributor

Click to View Pricing, Inventory, Delivery & Lifecycle Information:

TE Connectivity: 435130-000