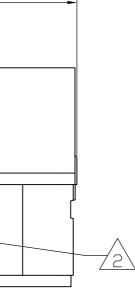
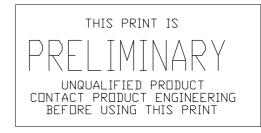
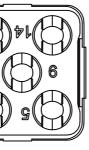
		3	
	THIS DRAWING IS UNPUBLISHED.       RELEASED FOR PUBLICATION         C COPYRIGHT –       BY TYCO ELECTRONICS CORPORATION.	- , TS RESERVED.	
D	CONTACT RETENTION A DATE CODE: YEAR 3. DESCRIPTIVE PART THIS INSERT CONTA 14 CAVITIES FOR S	NUMBER: GPRBN14SA	PER ASTM D5948 ASTM B194
	UNDER A LICENSE		
С			1     2     3     4     1       1     0     6     7     0     8       10     11     12     13     1   MATING FACE
			27.00 [1.063] 26.96 [1.061]
			83] REF
В	12.05 [.474] 12.01 [.473]		Tyco Electronics YY WW 1738120-1
А			

2					1				
	LOC	DIST			REVISIONS				
	DF	00	P	LTR	DESCRIPTION	DATE	DWN	APVD	
				0	CONVERTED RADIALL DWG TO TYCO ACAD DWG	11/03	_	—	
				1	REVISED	22APR10	RF	JM	









۱	THIS DRAWING IS A CO	ONTROLLED DOCUMENT.	DWN NOVO3				
	ITIIS DIVAMING IS A CO	DIVINOLLED DOCOMENT.	R FLAIG	NOV03     Tyco     Electronics     Corporation       NOV03     Electronics     Harrisburg, PA 17105–3608			
ŀ	DIMENSIONS:	TOLERANCES LINUESS	J MOSIER				
	mm [INCHES]	TOLERANCES UNLESS OTHERWISE SPECIFIED:	APVD NOVO3				
ŀ		0 PLC ± -	PRODUCT SPEC	GPR-B SOCKET INSERT			
		PLC ± - PLC ± 0.05 [.002]	_				
		3 PLC ± -	APPLICATION SPEC				
		4 PLC ± - ANGLES ± -	_	SIZE CAGE CODE DRAWING NO RESTRICTED TO			
		FINISH	WEIGHT	A2 00779 <b>C-</b> 1738120 -			
	1		CUSTOMER DRAWING	SCALE 1:1 SHEET 1 OF 1 REV 1			

D

С

1738120

В

А

1738120-1

PART NUMBER

## **Mouser Electronics**

Authorized Distributor

Click to View Pricing, Inventory, Delivery & Lifecycle Information:

TE Connectivity: <u>1738120-1</u>