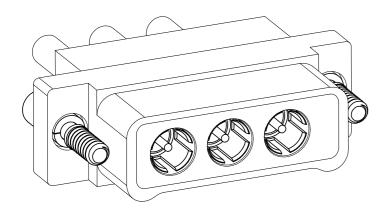
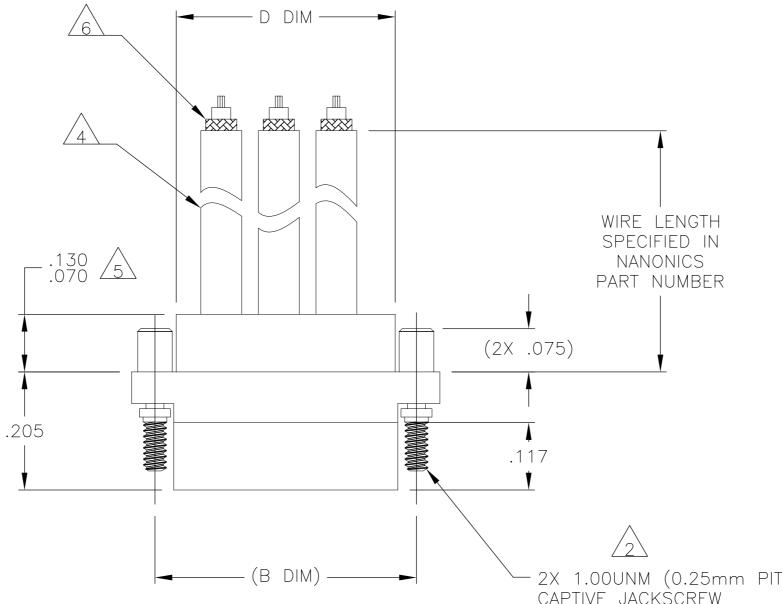
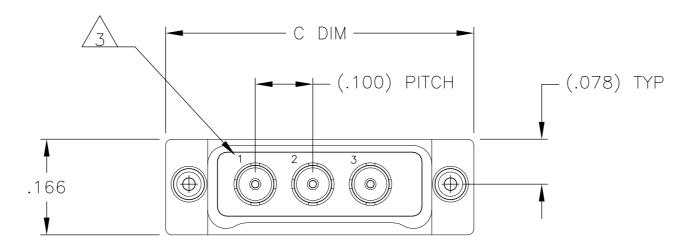
4			3	
THIS DRAWING IS UNPUBLISHED.	RELEASED FOR PUBLICATION	-,		
C COPYRIGHT – By –	ALL RIGHTS RESERVED.			
e contractin by				







1	SHELL MA	TERIAL: 6	6061-T6 A	ALUMINUM,	ELECTROL	ESS NICKEL	PLATED PER	SAE-AMS-C-	-26074 OR	SAE-AMS-2404E
~	INSULATOR	R MATERIA	AL: LIQUID	CRYSTAL	POLYMER	(LCP) PER	MIL-M-2451	9 OR PER AST	FM D5138	

2 STANDARD 1.00UNM CAPTIVE JACKSCREWS ARE SHOWN FOR REFERENCE ONLY AND MUST BE SPECIFIED IN THE NANONICS PART NUMBER WHEN REQUIRED. JACKSCREW MATERIAL IS 303 STAINLESS STEEL, PASSIVATED PER SAE-AMS-2700, AND DRY LUBED PER DOD-L-85645. RETAINING RING IS 17-4 STAINLESS STEEL, PASSIVATED PER SAE-AMS-2700. JACKSCREWS HAVE A .9mm HEX SOCKET HEAD. 1.20UNM JACKSCREWS ALSO AVAILABLE.

CONTACT NUMBERS ARE FOR REFERENCE ONLY AND ARE NOT MARKED ON THE PART.  $\overline{3}$ 

/4 This configuration may be terminated with RG-178 50 ohm coaxial cable, or other 50 ohm coaxial cabl 30 AWG OR SMALLER CENTER CONDUCTORS. CABLE TYPE AND LENGTH SHALL BE SPECIFIED IN THE NANONICS PART 5 BACKPOTTING STANDARD FOR WIRED COAX ASSEMBLIES.

6 STRIPPED COAXES ARE SHOWN FOR VISUAL PURPOSES ONLY. WIRE TERMINATIONS ARE UNSTRIPPED.

7 THIS DRAWING PREVIOUSLY IDENTIFIED AS NANONICS 303-0046.

 $\square$ 

А

D

С

В

2					1									
	LOC	DIST			REVISIONS									
	-	-	Р	LTR		DESC		DATE	DWN	APVD				
				H1	REVISED PER ECO-11-005139				21MAR1	RK	HMR			
						No. COAX POSITIONS	(B DIM)	C DI	M D	DIM				
						1	(.254)	.335	.1	8				
						2	(.354)	.435	.2	8				
						3	(.454)	.535	.3	8				
						4	(.554)	.635	.4	8				
						5	(.654)	.735	.5	8				
						6	(.754)	.835	.6	8				
						7	(.854)	.935	.7	8				

(.954)

(1.054)

8

9

1.035

1.135

.88

.98

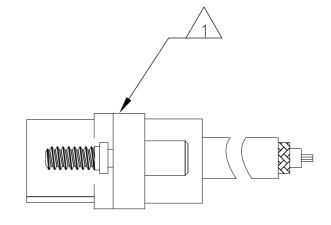
С

1589070

В

А

2X 1.00UNM (0.25mm PITCH) CAPTIVE JACKSCREW



	THIS DRAWING IS A CO	DWN D. RYAN CHK	30 AUG 99 3 SEP 99	-STE	TE Connectiv	tivity	
ES WITH	DIMENSIONS:	TOLERANCES UNLESS OTHERWISE SPECIFIED:	E. PAULUS		NAME		
NUMBER.	INCHES	0 PLC ± -	APVD 			SEMBLY, 1-9 COAX	
	$\oplus$	1 PLC ± - 2 PLC ± .010 3 PLC ± .005				NLY, 50 OHM, Metal	
	I	4 PLC $\pm$ – ANGLES $\pm$ 1°	_		SIZE CAGE CODE DRAWING NO		RESTRICTED TO
	MATERIAL SEE NOTES	FINISH SEE NOTES	WEIGHT		A2 OPJN9 <b>C-</b> 158	89070	_
	SLL NUTES	JEL NOILS	CUSTOMER DR	AWING		SCALE 6:1 SHEET 1 OF	1 <sup>REV</sup> H1

## **Mouser Electronics**

Authorized Distributor

Click to View Pricing, Inventory, Delivery & Lifecycle Information:

TE Connectivity: 1589070-4