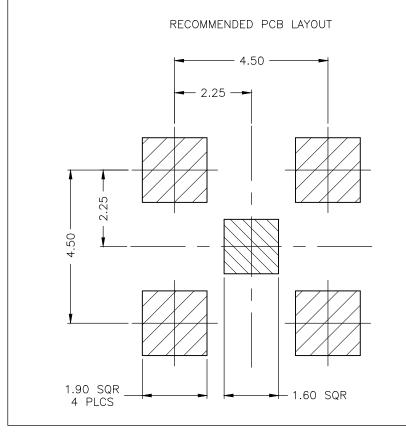
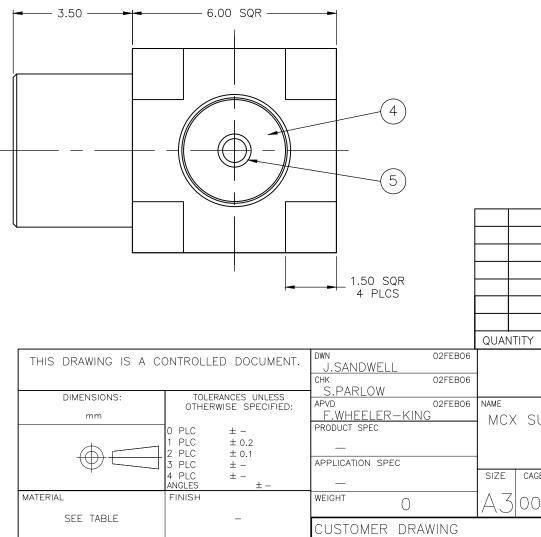
	4		3	2		
	THIS DRAWING IS UNPUBLISHED.		,2006.			F
	С соругіднт 2006 ву –	ALL RIGHTS RESERVED.			P LTR	
	NOTES:			-	E2	REVISE PER ECR-17
	Λ single packing: one connector i	PER LABELED BAG PACKAGED. LABELED PER TE	EC-107-115	L	ļ	
D	\bigtriangleup tape and reel packaging option	AS PER NOTES 9 AND 16				
	🖄 au plating					
		DC – 6 GHz 50 Ohm 500 MOhm 335 Volts RMS at Sea Level 1000 Volts RMS Max 5.00 mOhm Max 2.50 mOhm Max 1.5 Max 0.10 Max 63 N Max 8N Min TO 20N Max 500 Cycles Min -40 to +85 °C JR LOCAL TYCO ELECTRONICS SALES OFFICE REFERENCE ONLY UNLESS OTHERWISE STATED			CENTER PIN 3.5 GREATER TH	SHOULD NOT
			3.50	6.00 SQR		

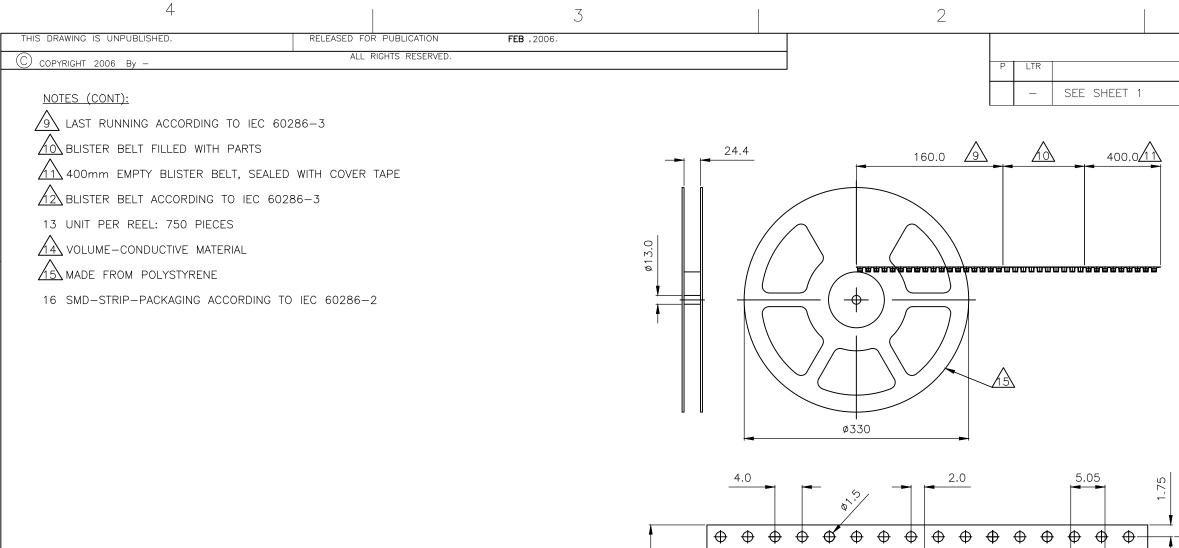


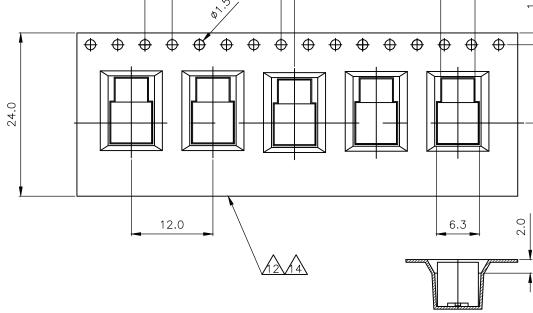


В

А

-007278				APVD
	19	MAY2017	BW	RS
1 BRASS 1 PTFE	A	CONTAC ⁻ INSULAT		5
1 BERYLLIUM	COPPER A	CONTAC		4
1 PTFE		INSULAT		2
1 BRASS	▲	BODY		1
-0 10 MAT	FERIAL	DESCRI	PHON	ITEN
ASSY	PARTS LI	IST		
STE ·	FE Connect	ivity		
	BOW PCB S	SOCKET	50 C	ЭНМ
ACE MOUNT ELE				
ACE MOUNT ELE	_			
ACE MOUNT ELE			RESTRIC	TED TO
			RESTRIC	TED TO





THIS DRAWING IS	A CONTROLLED DOCUMENT.	DWN 02FEB06		
		CHK 02FEB06	r.	
DIMENSIONS:	TOLERANCES UNLESS OTHERWISE SPECIFIED:	S.PARLOW APVD 02FEB06	6 NAME	
mm		F.WHEELER-KING	🗕 МСХ	(S
\odot	$0 PLC \pm -$ $1 PLC \pm -$ $2 PLC \pm -$ $3 PLC \pm -$	PRODUCT SPEC 	_	
Ŧ	4 PLC ± – ANGLES ± –	_	SIZE	CA
MATERIAL	FINISH	WEIGHT —	7A3	00
SEE TABLE	_	CUSTOMER DRAWING		

D

С

В

А

1				
REVISIONS				
DESCRIPTION	DATE	DWN	APVD	
	_	_	_	
				D
s t				
				С
2.0 6.9				
⊦⊲──₽┤				В
ETE TE Conne	ectivity			
SURFACE MOUNT ELBOW PCE	SOCKET	50 (онм	
	, JUONET	00 0	UT 11VI	А
AGE CODE DRAWING NO		RESTRIC	CTED TO	, ,
0779 C-1337583			_	
SCALE NTS SHE	ET 2 OF 2	REV	'F2	
		_	Γ∠	

Mouser Electronics

Authorized Distributor

Click to View Pricing, Inventory, Delivery & Lifecycle Information:

TE Connectivity: <u>1-1337583-0</u>