



#### **FEATURES**

- 8-30 VDC supply voltage
- Up to ±90 degree tolerance on 2nd axis
- Digital signal processing includes
  - filter (e.g. vibration damping)
  - temperature compensation
- 12 bit resolution
- 100 Hz refresh rate
- -40 °C to 85 °C temperature range
- Accuracy typically
  - o 0.5° | 40 °C to 85 °C
  - o 0.15° | 25 °C

## **APPLICATIONS**

- Mobile and stationary cranes
- Lift platforms
- Building control
- Weighing systems
- Truck chassis levelling
- Vehicle applications
- Road construction machines

# DOG1 MEMS SERIES VOLTAGE INCLINOMETER

#### **SPECIFICATIONS**

- Single axis inclinometer
- Measurement range ±180°
- Voltage output

The **DOG1 MEMS-Series inclinometer** single axis is mainly developed with focus on platform leveling, dynamic engine management, tip-over protection and tilt alarm.

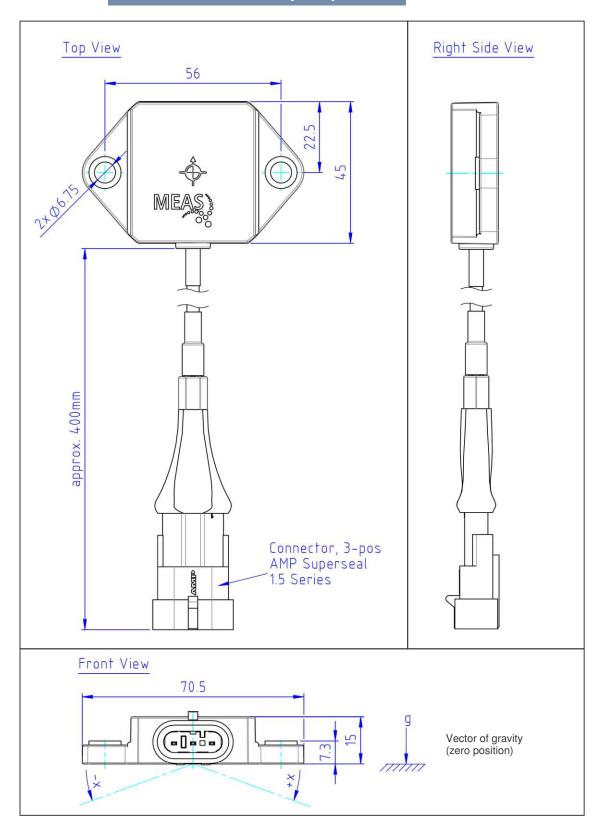
A fast response time and good accuracy makes this device the ideal choice for mobile leveling applications. It features digital signal processing including temperature compensation.

The integrated filter improves performance and allows using the sensor in many noisy environments (e.g. vibrations).

The inclinometer includes a powerful digital signal processing that offers various filteralgorithms and allows customer specific OEM solutions. It is possible to adjust the sensor to different environments yielding an optimized performance. Customization can also be made in terms of angular range and connectivity, i.e. cable and connector.

The PA6.6 housing is very compact in size and has compression limiter bushings for safe installation of the sensor. It is compatible with oil, grease and fuel also. Therefore it is frequently used for engine and vehicle applications.

# Dimensions [mm]



## **PARAMETERS**

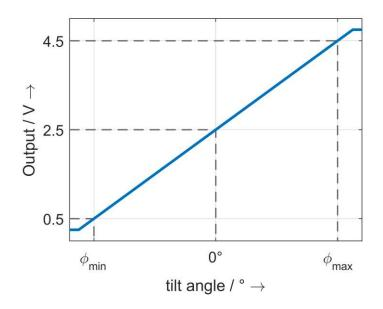
Parameter	Value	Comment
Range	±180°	Single axis sensor; other axis has to be kept in a ±90° range
Accuracy, typ.	0.6°	T= -40 °C to +85 °C
Accuracy, typ.	0.2°	T= 25 °C
Resolution	12 bit	
Refresh rate, intern	100 Hz	
Startup time	<1 s	Valid output signal
Supply/excitation voltage	8 to 30 V	Direct current (DC) stabilized
Supply current, typ.	15 mA	No load
Output	0.5 to 4.5 V	-180° to 180°, x-direction only
Connector	AMP Superseal 1.5-Series, 3-pos. cap housing TE Connectivity part-no. 282105-1	Requires 3-pos. plug housing AMP Superseal 1.5-Series at connecting harness, TE Connectivity part-no. 282087-1
Cable	3 wire 0.25 mm <sup>2</sup> , outer diameter Ø3.9mm	PUR, length incl. connector 400 mm, full temperature range, flexible
Operation temperature range	-40 °C to +85 °C	
Storage temperature range	-40 °C to +85 °C	
Weight, typ.	60 g	
Dimensions	70.5 mm x 45 mm x 15 mm	WxDxH

# **CONNECTOR PINNING**

Pin	Function	Description
1	Vcc	8 to 30 V supply input (+)
2	GND	GND
3	Output	0.5 to 4.5 V, X axis output




# TRANSFER CHARACTERISTIC



Part-No.	$oldsymbol{\phi}_{min}$	$oldsymbol{\phi}_{max}$
G-NSDOG-006	-180°	180°

Linear transfer characteristic between  $oldsymbol{arPhi}_{min}$  and  $oldsymbol{arPhi}_{max}$ 

## **FUNCTION VIEW**



This DOG1 MEMS series voltage inclinometer is designed for floor mount application.

#### **COMMENTS**

The main axis gives unique output over ±180° (0 to 360°) while the other axis has to be kept in a ±90° range.

#### ORDERING INFORMATION

PART NUMBER	NAME	DESCRIPTION
G-NSDOG1-006	180DOG1 MEMS SERIES VOLTAGE	Single axis inclinometer, floor mount, range $\pm 180^{\circ}$ , supply 8 to 30 VDC, output voltage 0.5 to 4.5 V

#### **NORTH AMERICA**

Measurement Specialties, Inc., a TE Connectivity Company Phone: 800-522-6752 Email: <a href="mailto:customercare.hmpt@te.com">customercare.hmpt@te.com</a>

#### **EUROPE**

MEAS Deutschland GmbH (Europe) a TE Connectivity Company Phone: 800-440-5100 Email: <u>customercare.tlse@te.com</u>

#### **ASIA**

Measurement Specialties (China), Ltd., a TE Connectivity Company Phone: 0400-820-6015 Email: <a href="mailto:customercare.shzn@te.com">customercare.shzn@te.com</a>

#### TE.com/sensorsolutions

Measurement Specialties, Inc., a TE Connectivity company.

Measurement Specialties, TE Connectivity, TE Connectivity (logo) and EVERY CONNECTION COUNTS are trademarks. All other logos, products and/or company names referred to herein might be trademarks of their respective owners.

The information given herein, including drawings, illustrations and schematics which are intended for illustration purposes only, is believed to be reliable. However, TE Connectivity makes no warranties as to its accuracy or completeness and disclaims any liability in connection with its use. TE Connectivity's obligations shall only be as set forth in TE Connectivity's Standard Terms and Conditions of Sale for this product and in no case will TE Connectivity be liable for any incidental, indirect or consequential damages arising out of the sale, resale, use or misuse of the product. Users of TE Connectivity products should make their own evaluation to determine the suitability of each such product for the specific application.

© 2015 TE Connectivity Ltd. family of companies All Rights Reserved.

# **Mouser Electronics**

**Authorized Distributor** 

Click to View Pricing, Inventory, Delivery & Lifecycle Information:

TE Connectivity: