

Relay Package RT

- Relay package consisting of RT relay, DIN-rail socket, plastic retaining clip, module and marking tag
- 1 CO with 12 A or 2 CO with 8 A rated load
- Sensitive DC- or AC coil
- Reinforced insulation (protection class II / VDE 0700), safe separation to VDE 0160
- Jumper bars for interconnection
- Further accessories see Accessories RT

Approvals

Relay: VDE Cert. No. 40007571	, cULus E214025

Socket: VDE Cert. No. 4007571, cULus E135149 Technical data of approved types on request

oomac	t data		1-pole	2-p	2-pole		
Contact of	configuration		1 CO	2 (CO		
Contact :	set		si	ngle contact			
Type of ir	nterruption		micro disconnection				
Rated vo	Itage/max. sw	vitching voltag	age AC 240/400VAC				
Rated cu			16 A*) 8 A				
Limiting of	continous curr	rent	16 A*)	16 A*) 8 A, UL: 10 A			
Maximun	n breaking ca	oacity AC	4000 VA	. 200	0 VA		
Limiting r	naking capad	city,					
max. 4	ls, df 10%		30 A	15	δA		
Contact I			AgNi90/10,	AgNi90/10 gc	ld plated		
Rated fre	quency of op	eration					
with/w	rithout load		6	/ 1200 min ⁻¹			
*) for full loa	ad current (16 A)	the relay termina	als 11-21, 12-22	and 14-24 have	to be bridged		
Contact							
For conta	act ratings see	e datasheet	Interfac	e Power Relay	RT		
Coil da	ta						
	ta il voltage ranç	je					
Coil da Rated co DC co	il voltage rang	ge		24 VDC			
Rated co	il voltage rang il	je	24,	24 VDC 115, 230 VAC			
Rated co DC co AC co	il voltage rang il	, 	24,				
Rated co DC co AC co	il voltage rang il il	, 	24,	115, 230 VAC			
Rated co DC co AC co	il voltage rang il il	, 	24,	115, 230 VAC			
Rated co DC co AC co Operative	il voltage rang il il	61810	24,	115, 230 VAC			
Rated co DC co AC co Operative	il voltage rang il il e range to IEC	61810	24, Release	115, 230 VAC	Rated coi		
Rated co DC co AC co Operative	il voltage rang il e range to IEC sions, DC co	61810		115, 230 VAC 2			
Rated co DC co AC co Operative Coil vers	il voltage rang il il e range to IEC sions, DC co Rated	61810 il Operate	Release	115, 230 VAC 2 Coil	Rated coi		
Rated co DC co AC co Operative Coil vers	il voltage rang il il e range to IEC sions, DC co Rated voltage	il Operate voltage	Release voltage	Coil resistance	Rated coi power		
Rated co DC co AC co Operative Coil vers Coil code	il voltage rang il il <u>a range to IEC</u> sions, DC co Rated voltage VDC	il Operate voltage VDC	Release voltage VDC	115, 230 VAC 2 Coil resistance Ω±10%	Rated coi power mW		
Rated co DC co AC co Operative Coil vers Coil code	il voltage rang il a range to IEC sions, DC co Rated voltage VDC 24	il Operate voltage VDC 16.8	Release voltage VDC	115, 230 VAC 2 Coil resistance Ω±10%	Rated coi power mW		
Rated co DC co AC co Operative Coil vers Coil code	il voltage rang il il <u>a range to IEC</u> sions, DC co Rated voltage VDC	il Operate voltage VDC 16.8	Release voltage VDC 2.4	115, 230 VAC 2 Coil resistance Ω±10%	Rated coi power mW 400		
Rated co DC co AC co Operative Coil vers Coil code LC4 Coil vers	il voltage rang il il e range to IEC sions, DC co Rated voltage VDC 24 sions, AC co Rated	il Operate voltage VDC 16.8 il 50 Hz Operate	Release voltage VDC 2.4 Release	115, 230 VAC 2 Coil resistance Ω±10% 1440	Rated coi power mW 400 Rated coi		
Rated cc DC co AC co Operative Coil vers Coil code LC4 Coil vers Coil	il voltage rang il il e range to IEC sions, DC co Rated voltage VDC 24 sions, AC co	il Operate voltage VDC 16.8 il 50 Hz	Release voltage VDC 2.4	115, 230 VAC 2 Coil resistance Ω±10% 1440 Coil	Rated coi power mW 400		

 T30
 230
 172.5
 34.5
 32500±15%
 0.74

 All figures are given for coil without preenergization, at ambient temperature +23°C.
 Other coil voltages on request.
 0.74

3.6

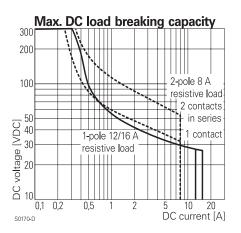
17.3

18.0

86.3







Insulation	1-pole	2-pole		
Dielectric strength		-		
coil-contact circuit	5000 V _{rms}			
open contact circuit	1000	O V _{rms}		
adjacent contact circuits	2500	O V _{rms}		
Clearance / creepage				
coil-contact circuit	≥ 10/10 mm			
Material group of insulation parts	Illa			
Tracking index of relay base	PTI 250 V			
Insulation to IEC 60664-1				
Type of insulation				
coil-contact circuit	reinforced			
open contact circuit	micro disconnection			
adjacent cont. circuits	functional			
Rated insulation voltage	250 V			
Pollution degree	3 2			
Rated voltage system	240 V	230/240 V		
Overvoltage category				

24

115

R24

S15

Datasheets and product specification according to IEC 61810-1 and to be used only together with the 'Definitions' section.

350±10%

8100±15%

0.76

0.76

Datasheets and product data is subject to the terms of the disclaimer and all chapters of the 'Definitions' section, available at http://relays.te.com/definitions

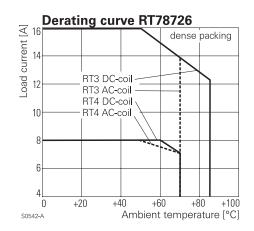
Datasheets, product data, 'Definitions' section, application notes and all specifications are subject to change.

1

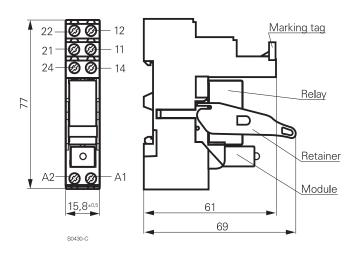


Relay Package RT (Continued)

Other data	1-pole	2-pole		
Mechanical endurance				
DC coil	> 30 x 10 ⁶	$> 30 \times 10^{6}$		
AC coil	> 10 x 10 ⁶	> 5 x 10 ⁶		
Material compliance: EU RoHS/ELV, Ch	nina RoHS, REA	ACH, Halogen content		
refer to the Pro	oduct Compliar	nce Support Center at		
www.te.com/	customersuppo	ort/rohssupportcenter		
Ambient temperature range				
DC coil		+85°C		
AC coil	-20+70°C			
Processing				
Terminals	SC	rew		
Terminal screw torque acc. IEC 6198		5 Nm		
max.	0.7	' Nm		
Wire cross section				
single wire		.5 mm²		
fine wire		.5 mm²		
with bootlace crimp (DIN 46228/	1) 2 x 1.	.5 mm²		
Insertion cycles	A	(10)		
Max. Insertion Force total		00 N		
Mounting distance		cking of sockets		
Weight	5	4 g		
Packaging unit	10	pcs		



Dimensions



2

Datasheets and product specification according to IEC 61810-1 and to be used only together with the 'Definitions' section.

Datasheets and product data is subject to the terms of the disclaimer and all chapters of the 'Definitions' section, available at http://relays.te.com/definitions

Datasheets, product data, 'Definitions' section, application notes and all specifications are subject to change.



Relay Package RT (Continued)

Prod	uct code structure	Typical product code	RT	4S	4	Т30
Туре						
RT	Relay Package RT					
Versio 3S 4S	n Relay set: RT 1-pole CO contacts (1 form C), 16 A, red LED Relay set: RT 2-pole CO contacts (2 form C), 8 A, red LED					
Conta 4 5	ct material AgNi 90/10, CO contact AgNi 90/10 gold plated, CO contact					
Coil LC4 R24 S15 T30	24 VAC 115 VAC					

Other types on request

Product code	Socket	Retainer	Marking tag	Module	Relay	Coil	Part Number
RT3S4LC4	RT78726	RT17017	RT17040	PTML0024	RT314024	24 VDC	4-1415073-1
RT3S4R24				PTML0524	RT314524	24 VAC	5-1415073-1
RT3S4S15				PTML0730	RT314615	115 VAC	5-1415528-1
RT3S4T30				PTML0730	RT314730	230 VAC	6-1415073-1
RT3S5LC4				PTML0024	RT315024	24 VDC	7-1415073-1
RT3S5R24				PTML0524	RT315524	24 VAC	8-1415073-1
RT3S5T30				PTML0730	RT315730	230 VAC	9-1415073-1
RT4S4LC4				PTML0024	RT424024	24 VDC	1-1415073-1
RT4S4R24				PTML0524	RT424524	24 VAC	2-1415073-1
RT4S4S15				PTML0730	RT424615	115 VAC	8-1415532-1
RT4S4T30				PTML0730	RT424730	230 VAC	3-1415073-1
RT4S5LC4				PTML0024	RT425024	24 VDC	1415074-1
RT4S5R24				PTML0524	RT425524	24 VAC	1-1415074-1
RT4S5T30				PTML0730	RT425730	230 VAC	2-1415074-1

3

Mouser Electronics

Authorized Distributor

Click to View Pricing, Inventory, Delivery & Lifecycle Information:

TE Connectivity: RT4S5T30