MOLDED PARTS SPECIFICATION CONTROL DRAWING **THERMOFIT**

NOTES

- 1. All dimensions are in inches.
- 2. Dimensions appearing in table are as follows:

a - AS SUPPLIED b - AFTER UNRESTRICTED RECOVERY

The following coatings are optional: S-1017 (/42) adhesive and

S-1048 (/86) adhesive for -3 or -4 material only

Dimensions appearing in table are for uncoated parts. When coating is added entry diameters will be reduced .06 max.

- 4. Molding ports are optional. When -00 modification number is specified they will be located as shown.
- 5. Weight shown in table of dimensions is based on polyolefin part.

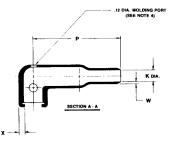
ORDERING INFORMATION

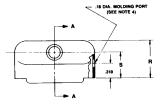
Matl. No.	Description	Raychem RT Spec	
-3	Polyolefin, Semi-Rigid	RT-301	
-4	Polyolefin, Flexible	RT-1304	
-8	Polyolefin, Space	RT-1308	
-25	Elastomer, Semi-Rigid	RT-1325	

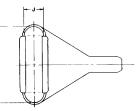
Add material dash number as suffix to part number; Example 1 - Order 234A711-3 when polyolefin, semi-rigid is required.

Add coating slash number as suffix to material dash number when coating is required. Example 2 - Order 234A752-X/42 when S-1017 adhesive is required.

Example 3 - Order 234A732-3-00 when molding ports are required.









AS SUPPLIED



AFTER UNRESTRICTED RECOVERY

If this document is printed it becomes uncontrolled. Check for the latest revision.

TABLE OF DIMENSIONS

PART NUMBER	Min a	±5% b	Min a	±5% b	K Min Ma a b	P ±10% b	#10% b		S ±10% b	W ±20% b	X ±20% b	Weight lbs ±10%	This Boot Fits Cannon
234A711 234A721 234A732 234A742 234A752	.63 .75 1.15 1.35 1.48	.80 1.11 1.66 2.31 2.28	.63 .75 1.15 1.35 1.48	.42 .42 .42 .42 .54	.63 .1 .75 .2 1.15 .2 1.35 .3 1.48 .3	1 1.38 5 1.87 1 2.35	.73 .74 .79 .79 1.04		.50 .50 .56 .56 .69	.04 .04 .04 .04 .04	.12 .12 .12 .12 .12	.0059 .0086 .0143 .0220 .0260	DE-9 DA-15 DB-25 DC-37 DD-50
D	<u> </u>		E.O	REV D	TE DESCRIPTION		DRN	ic	PART DESCRIPTION		PART NO.		REV LTR

Raychem

Raychem Corporation 300 Constitution Drive Menlo Park, CA 94025-1164 415) 361 6055

JSC RKG AUTH DDR AUTH

BOOT, RECTANGULAR, SUBMINIATURE, 90°, SIDE ENTRY, OVEREXPANDED

234A711 thru 752

September 3, 1987

Mouser Electronics

Authorized Distributor

Click to View Pricing, Inventory, Delivery & Lifecycle Information:

TE Connectivity:

<u>234A711-3-0</u> <u>234A721-3-0</u> <u>234A721-3-02/42-0</u> <u>234A711-3-02/42-0</u> <u>234A752-3-02/42-0</u> <u>234A732-3-0</u> <u>234A732-0</u> <u>234A732-0</u>