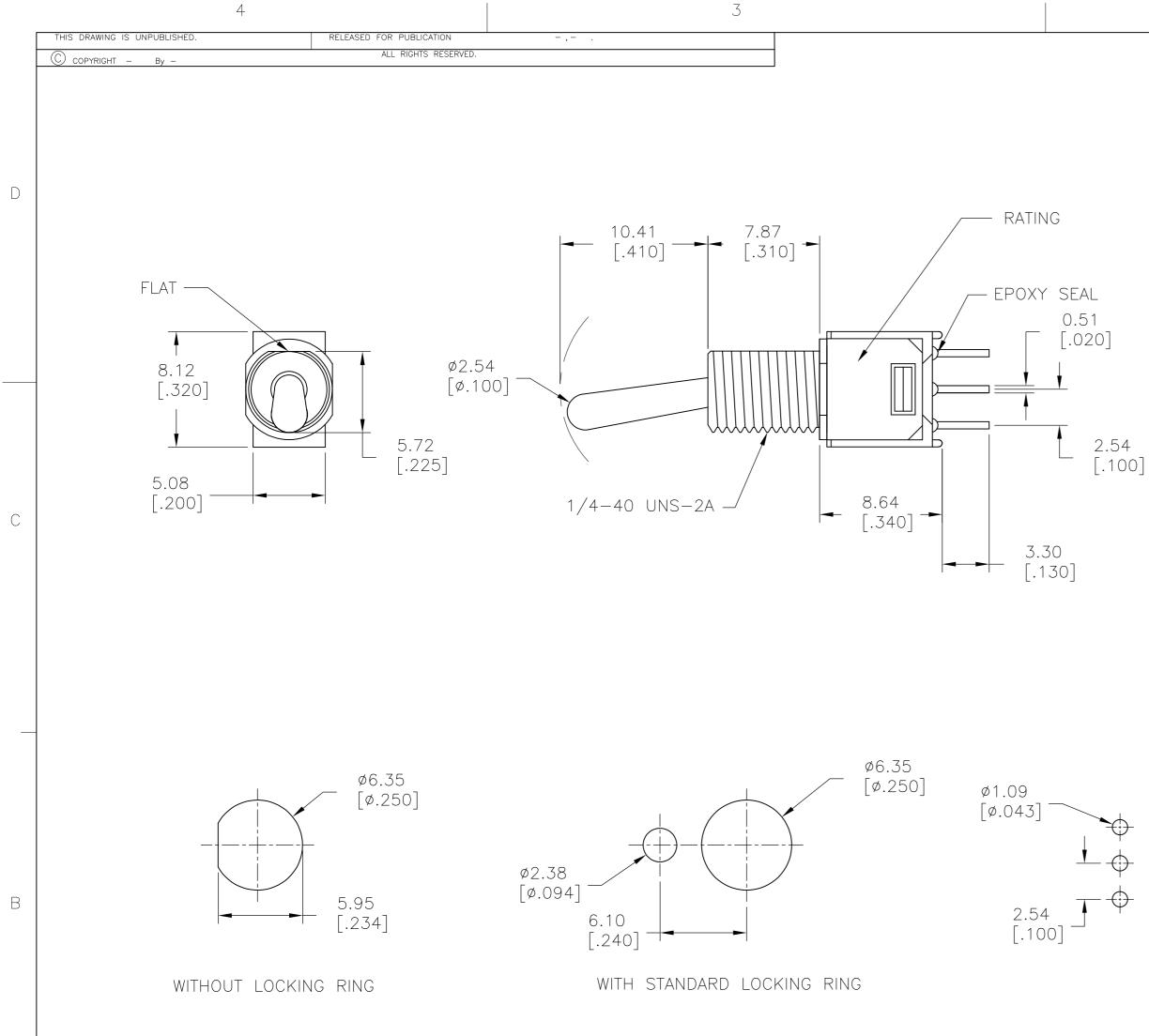


А

2				1		
		IARDWARE	REVISIONS Description REVISED PER ECO-15-014342 SUPPLIED WITH THRE		dwn apvd 5 NK RH	
	F 3 2 1	Parts onl	Y: TE P/N 2213733- P/N 2213733- MODEL NO. TMS ON TERM. COMM. 2-3,5-6	-2 (LOCKING WAS POS.2 POS.3 NONE ON	SHER) X1	D
	0.76 [.030] 5.08 [.200]		SCHEMATIC	5 Comm. 06		С
5.08 [.200] 2.54 6 5 5 4 4 4 4						
I <u>TING</u>	LAYC)UT F	OR PN 22	67077-2		0/97

VER	٩O	N-ON	SOLD	er lug	,	VERTICAL			2		2	TMD1T	4B5M	1QE	2267	077-3				
OLD	10	N-ON	PC THRC)UGH H	OLE	VERTICAL		VERTICAL		VERTICAL		2		2	TMD1T	4B5M	2RE	2267	077-2	
OLD	10	N-ON	PC THRC)UGH H	OLE	VERTICAL		VERTICAL			1		2	TMS1T	4B5M2	2RE	2267	077-1		
MATERIAL	FUN	ICTION	TERM	IINATION	1	MOL	JNT	ANGL	.E	POLES	; Т	HROWS	DESCR	IPTIVE	E PN	TE	PN			
		DIM		TOLERAN OTHERWIS 0 PLC 1 PLC 2 PLC 3 PLC	DOCUMENT. CES UNLESS E SPECIFIED: ± - ± 0.38[.015] ± 0.25[.010] ± - ± - ± 5.		CHK HILL APVD HILL PRODUC	ALAKSH ., RYAN ., RYAN .t spec ation spe		10JUL2014	NAME SIZE	S	DRAWING NO	TURE T	OGGLE	Connectivi	RESTRICTED -	10		
			-		_		CUST	OMER	DRA	AWING				SCALE Z	5:1 ^{s⊦}	HEET 1 OF	3 ^{REV} A2			

А



PANEL MOUNTING

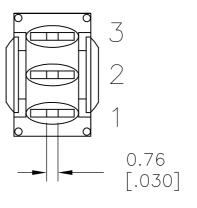
P.C MOUNTING

А

2							1			
	LOC	DIST				REVISIONS				
	—	_	P	LTR		DESCRIPTION		DATE	DWN	APVD
				_	SEE SHEET 1			-	-	_
					1			1		
				_				1		

	POS.1	POS.2	POS.3
MODEL NO.			
TMD	ON	NONE	ON
TERM. COMM.	2-3	N/A	2-1
SCHEMATIC	2 Comm. 3		2 Comm. 0 3

SWITCH FUNCTION



LAYOUT FOR PN 2267077-1

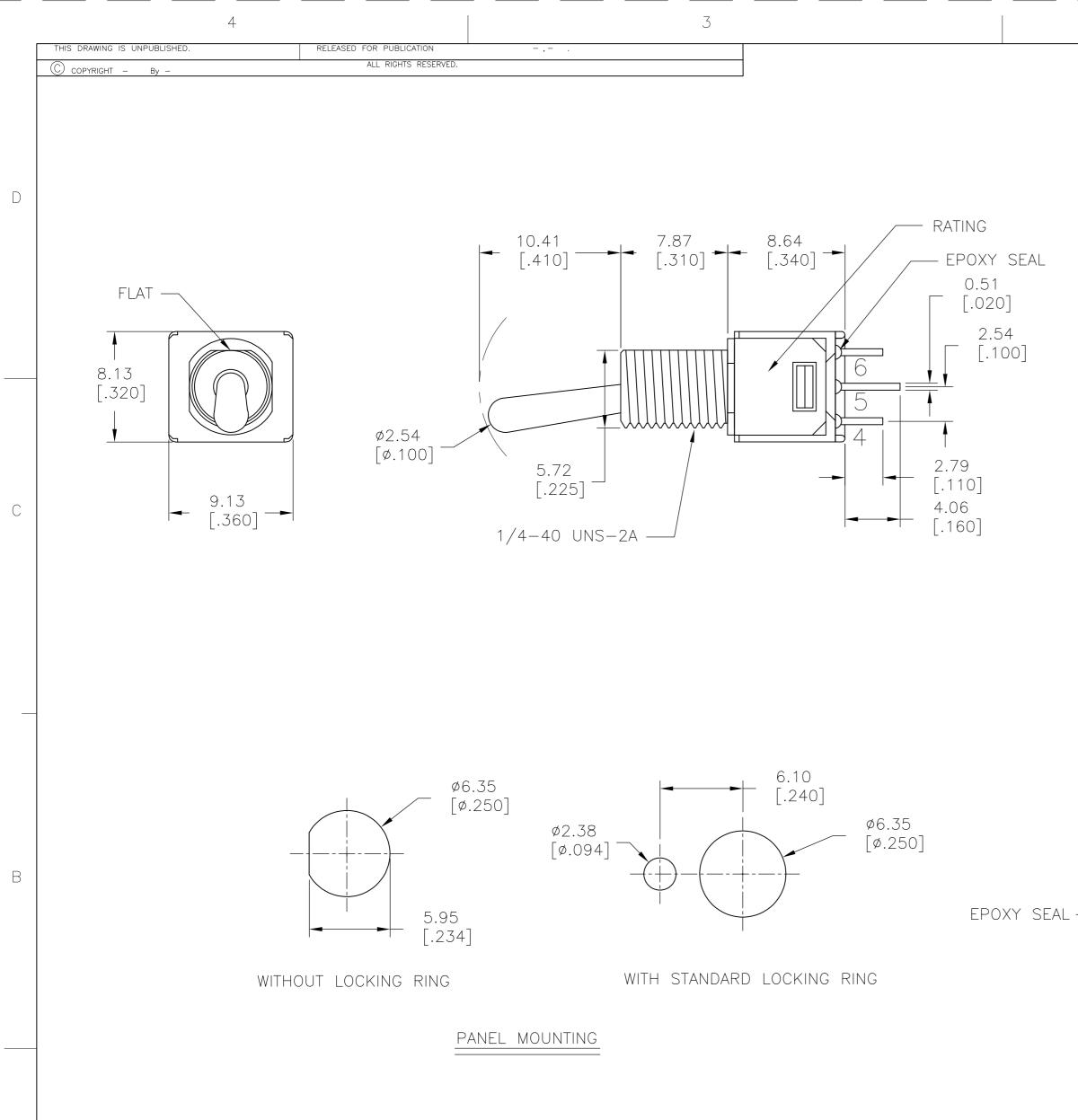
THIS DRAWING IS A CO	NAGALAKSHMI K	JUL2014	_	E TE	TF	- Conr	nectivit	V	
			JUL2014				_ 00111		,
DIMENSIONS:	TOLERANCES UNLESS	HILL, RYAN Apvd 10j	JUL2014 NAME						
mm [INCHES]	OTHERWISE SPECIFIED:	HILL, RYAN	JULZUI4 NAME						
	OPLC ± -	PRODUCT SPEC							
	1 PLC ± 0.38[.015] 2 PLC ± 0.25[.010]	_		2	ORWINIAI	FURE TOGG	le SW	IICH	
	$3 PLC \pm -$	APPLICATION SPEC							
'	4 PLC $\pm -$ ANGLES $\pm 5^{\circ}$	_	SIZE	CAGE CODE	DRAWING NO				RESTRICTED TO
MATERIAL	FINISH	WEIGHT	— A2	200779	C- 226	67077			—
		CUSTOMER DRAW	'ING			scale 3:1	SHEET	2 OF 3	A2

А

D

С

W 2267077



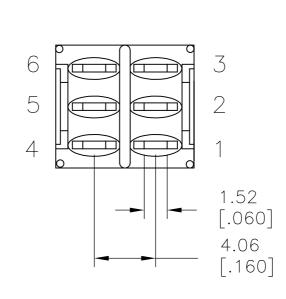
А

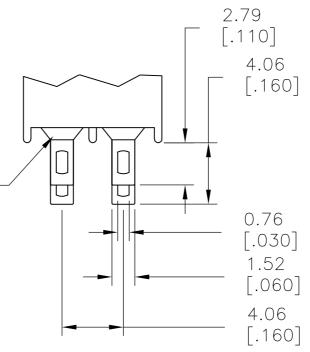
1471-9 (3/11)

2					1			
	LOC	DIST			REVISIONS			
	—	—	Р	LTR	DESCRIPTION	DATE	DWN	APVD
				_	SEE SHEET 1	_	—	—

	POS.1	POS.2	POS.3
MODEL NO.			
TMD	ON	NONE	ON
TERM. COMM.	2-3,5-6		2-1,5-4
SCHEMATIC	2 Comm. 3	N/A	2 Comm. 03
	4 5 5 Comm. 6		5 Comm. 6

SWITCH FUNCTION





LAYOUT FOR PN 2267077-3

SOLDER LUG

THIS DRAWING IS A CO	ONTROLLED DOCUMENT.	DWN 10JUL2014 NAGALAKSHMI K	
		CHK 10JUL2014 HILL, RYAN	TE Connectivity
DIMENSIONS:	TOLERANCES UNLESS OTHERWISE SPECIFIED:	APVD 10JUL2014	NAME
mm [INCHES]		HILL, RYAN	
	0 PLC ± -	PRODUCT SPEC	
	1 PLC ± 0.38[.015] 2 PLC ± 0.25[.010]	_	SUBMINIATURE TOGGLE SWITCH
	$3 \text{ PLC} \pm 0.25[.010]$	APPLICATION SPEC	
I	$4 \text{ PLC} \pm -$	_	SIZE CAGE CODE DRAWING NO RESTRICTED TO
MATERIAL	ANGLES ± 5' FINISH	WEIGHT	A2 00779 C- 2267077 -
_	_		
		CUSTOMER DRAWING	SCALE 3:1 SHEET 3 OF 3 REV A2

А

D

С

W 2267077

Mouser Electronics

Authorized Distributor

Click to View Pricing, Inventory, Delivery & Lifecycle Information:

TE Connectivity: TMS1T4B5M2RE