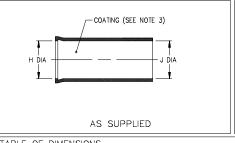
Thermofit® Molded Parts Specification Control Drawing Limited Distribution

Part Number : 202D2XX-X-22

Description: Boot, Straight, With Lip

NOTES

- 1. All dimensions are in $\frac{\text{inches}}{[\text{millimeters}]}$
- 2. Dimensions appearing in table are as follows:
 - a As Supplied
 - b After Unrestricted Recovery
- Coating is optional. As supplied dimensions appearing in table are for uncoated parts. When coating is added, entry diameters will be reduced by .06 max.



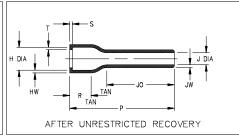


TABLE OF DIM	ENSION	S											
PART NUMBER	Н		J				Р	R	s	Т	JO	HW	JW
	Min	Max	Min -3,-4,-25	Min -6	Min -12,-100	Max	±10%	Ref	Ref	Ref	±10%	±20%	±20%
	а	b	3, 7, 23	ď	12, 100	ь	ь	ь	ь	ь	b	ь	b
202D211-X-22	. <u>88</u>	.45	.88	<u>.55</u>	<u>.55</u>	.25	3.00	<u>.46</u>	<u>.12</u>	.04	2.23	.06	. <u>045</u>
	[22,4]	[11,4]	[22,4]	[14,0]	[14,0]	[6,4]	[76,2]	[11,7]	[3,0]	1,0]	[56,6]	[1,5]	[1,14]
202D221-X-22	1.01	.59	1.01	.63	.63	.29	3.25	.48	.12	. <u>04</u>	2.36	.06	.045
	[25,7]	[15,0]	[25,7]	[16,0]	[16,0]	[7,4]	[82,5]	[12,2]	[3,0]	[1,0]	[59,9]	[1,5]	[1,14]
202D232-X-22	1.16	.74	1.16	.72	.72	.33	3.50	.48	.12	.04	2.48	. <u>07</u>	. <u>045</u>
	[29,5]	[18,8]	[29,5]	[18,3]	[18,3]	[8,4]	[88,9]	[12,2]	[3,0]	[1,0]	[63,0]	[1,8]	[1,14]
202D242-X-22	1.34	.90	1.34	1.20	<u>.84</u>	. <u>38</u>	4.00	.48	.12	.04	2.87	.07	. <u>045</u>
	[34,0]	[22,9]	[34,0]	[30,5]	[21,3]	[9,7]	[101,6]	[12,2]	[3,0]	[1,0]	[72,9]	[1,8]	[1,14]
202D253-X-22	1.47	1.16	1.47	1.43	<u>.91</u>	.41	4.25	.55	.12	. <u>065</u>	2.85	.08	. <u>045</u>
	[37,3]	[29,5]	[37,3]	[36,2]	[23,1]	[10,4]	[107,9]	[14,0]	[3,0]	[1,65]	[72,4]	[2,0]	[1,14]
202D263-X-22	1.72	1.34	1.72	1.72	1.07	.48	4.50	.60	.12	. <u>065</u>	2.92	.08	. <u>045</u>
	[43,7]	[34,0]	[43,7]	[43,7]	[27,2]	[12,2]	[114,3]	[15,2]	[3,0]	[1,65]	[74,1]	[2,0]	[1,14]
202D274-X-22	1.97	1.62	1.97	1.81	1.24	.56	4.65	.60	.12	. <u>065</u>	2.86	.09	. <u>055</u>
	[50,0]	[41,2]	[50,0]	[46,0]	[31,5]	[14,2]	[118,1]	[15,2]	[3,0]	[1,65]	[72,6]	[2,3]	[1,40]
202D285-X-22	2.47	1.85	2.47	1.54	1.54	.69	4.75	.63	.12	.08	2.78	.10	. <u>055</u>
	[62,7]	[47,0]	[62,7]	[39,1]	[39,1]	[17,5]	[120,6]	[16,0]	[3,0]	[2,0]	[70.6]	[2,5]	[1,40]
202D296-X-22	2.73	2.35	2.73	1.70	1.70	.77	<u>5.00</u>	.63	.12	.08	2.64	.10	. <u>055</u>
	[69,3]	[59,7]	[69,3]	[43,2]	[43,2]	[19,6]	[127,0]	[16,0]	[3,0]	[2,0]	[67,0]	[2,5]	[1,40]
202D299-X-22	3.22	2.64	3.22	2.01	2.01	.90	5.25	<u>.63</u>	.12	.08	2.70	.10	. <u>055</u>
	[81,8]	[67,1]	[81,8]	[51,1]	[51,1]	[22,9]	[133,3]	[16,0]	[3,0]	[2,0]	[68,5]	[2,5]	[1,40]

Raychem

RAYCHEM CORPORATION 300 CONSTITUTION DRIVE MENLO PARK, CALIFORNIA 94025 (415) 361-6055

Revision : A

Part Number :

202D2XX-X-22

Date: 8/20/92 Description

Description: Boot, Straight, With Lip


Thermofit Molded Parts Specification Control Drawing Limited Distribution

Part Number : 202D2XX-X-22

Description : Boot, Straight, With Lip

COMPATABILITY CHART								
MATERIAL DASH NO.	MATERIAL DESCRIPTION	RT SPEC	COATING SLASH NO.	COATING S NO.	COATING DESCRIPTION			
-3	Polyolefin, Semi-rigid	RT-301	/42; /86; /87; /180	S-1017; S-1048	Adhesive			
-4	Polyolefin, Flexible	RT-1304	/42; /86; /87; /180	S-1017; S-1048	Adhesive			
-6	Silicone	RT-602	N/A					
-12	*VITON, Flexible	RT-1312	N/A					
-25	Elastomer, Fluid Resistant	RT-1325	/86	S-1048	Adhesive			
-100	Polyolefin, Semi-flexible ZEROHAL ^M	RT-1323	/86; /184	S-1048; S-1030	Adhesive			

*VITON is a Registered Trademark of Dupont



THIS DRAWING IS SUBJECT TO CHANGE WITHOUT NOTICE; CONSULT YOUR NEAREST FIELD REPRESENTATIVE FOR CURRENT REVISION

If this document is printed it becomes uncontrolled. Check for the latest revision.

Raychem

RAYCHEM CORPORATION 300 CONSTITUTION DRIVE MENLO PARK, CALIFORNIA 94025 (415) 361-6055

Revision : A
Date : 8/20/92

Part Number : 202D2XX-X-22

Description : Boot, Straight, Wiht Lip

CAD FILE MP92398

Mouser Electronics

Authorized Distributor

Click to View Pricing, Inventory, Delivery & Lifecycle Information:

<u>TE Connectivity</u>: 202D242-4-22-0