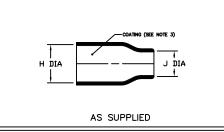
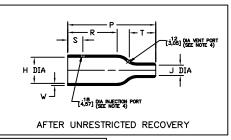
Molded Parts Specification Control Drawing

NOTES

1. All dimensions are in $\frac{\text{inches}}{[\text{millimeters}]}; \frac{\text{lbs}}{[\text{gms}]}$

- 2. Dimensions appearing in table are as follows:
 - a As Supplied
 - b After Unrestricted Recovery
- Coating is optional. As supplied dimensions appearing in table are for uncoated parts. When coating is added, entry diameters will be reduced by .06 max.
- Molding ports are optional. When
 —00 modification number is
 specified molding ports will be
 located as shown. On sizes
 202A011 and 202A021 .12 dia.
 vent port will be eliminated.
- 5. Weight shown in table of dimensions is based on polyolefin part.
- 202A0XX parts are made from 202A1XX family parts and will have a white label for identification.





202A011 thru 096

Boot, Straight, Thin Wall

Part Number :

Description:

TABLE OF DIMENSIONS										
PART NUMBER	н		J		P	R	s	т	w	Weight
	Min	Max	Min	Max	±10%	±10%	±10%	±10%	±20%	Nom
	a	ь	a	ь	ь	ь	ь	ь	ь	ь
202A011	<u>.42</u> [10,7]	.31 [7,9]	.33 [8,4]	. <u>15</u> [3,8]	1.00 [25,4]	<u>.56</u> [14,2]	<u>.50</u> [12,7]	N/A	<u>.05</u> [1,27]	.002 [0,9]
202A021	.54 [13,7]	.39 [9,9]	<u>.46</u> [11,7]	<u>.21</u> [5,3]	1.50 [38,1]	<u>.86</u> [21,8]	<u>.60</u> [15,2]	N/A	<u>.06</u> [1,52]	.004 [1,8]
202A032	<u>.76</u>	.56	<u>.56</u>	. <u>26</u>	2.02	1.10	<u>.75</u>	<u>.63</u>	<u>.07</u>	.008
	[19,3]	[14,2]	[14,2]	[6,6]	[51,3]	[27,9]	[19,1]	[16,0]	[1,78]	[3,6]
202A042	<u>.94</u>	<u>.70</u>	<u>.61</u>	<u>.29</u>	2.63	1.40	<u>.75</u>	<u>.87</u>	<u>.07</u>	. <u>014</u>
	[23,9]	[17,8]	[15,5]	[7,4]	[66,8]	[35,6]	[19,1]	[22,1]	[1,78]	[6,4]
202A053	1.18	<u>.86</u>	<u>.71</u>	<u>.34</u>	2.90	1.63	<u>.75</u>	<u>.87</u>	<u>.07</u>	.025
	[30,0]	[21,9]	[18,0]	[8,6]	[73,7]	[41,4]	[19,1]	[22,1]	[1,78]	[11,3]
202A063	1,49	1.08	<u>.84</u>	.37	3.90	2.47	<u>.75</u>	<u>.99</u>	<u>.08</u>	.040
	[37,8]	[27,4]	[21,3]	[9,4]	[99,1]	[62,7]	[19,1]	[25,1]	[2,03]	[18,1]
202A074	1.85	1.39	1.40	<u>.63</u>	<u>5.13</u>	2.55	1.00	2.00	<u>.13</u>	.100
	[47,0]	[35,3]	[35,6]	[16,0]	[130,3]	[64,8]	[25,4]	[50,8]	[3,30]	[45,4]
202A085	2.34	1.72	1.72	<u>.77</u>	6.35	3.55	1.00	2 <u>.15</u>	<u>.15</u>	.193
	[59,4]	[43,7]	[43,7]	[19,6]	[161,3]	[90,2]	[25,4]	[54,6]	[3,81]	[87,5]
202A096	3.20	2.25	2.19	1.06	<u>8.37</u>	<u>4.45</u>	1.00	<u>3.15</u>	<u>.16</u>	<u>.367</u>
	[81,3]	[57,2]	[55,6]	[26,9]	[212,6]	[113,0]	[25,4]	[80,0]	[4,06]	[166,5]

Electronics

Reychom

TYCO ELECTRONICS
300 CONSTITUTION DRIVE
MENLO PARK, CALIFORNIA 94025
© 2004 Tyco Electronics Corparation. All rights reserved

Revision: N Date: 7/29/04 Part Number : 202A011

202A011 thru 096

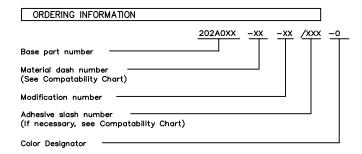
Description : Boot, Straight, Thin Wall

Molded Parts Specification Control Drawing

Part Number: 202A011 thru 096
Description: Boot, Straight, Thin Wall

COMPATABILITY CHART									
MATERIAL DASH NO.	MATERIAL DESCRIPTION	RT SPEC	COATING SLASH NO.	COATING S NO.	COATING DESCRIPTION				
-3	Polyolefin, Semi-rigid	RT-301	/42	S-1017	Adhesive				
-4	Polyolefin, Flexible	RT-1304	/42	S-1017	Adhesive				
-5	Elastomer, Flexible	RT-501	N/A						
-6	Silicone	RT-602	N/A						
-12	*VITON, Flexible	RT-1312	N/A						
-25	Elastomer, Fluid Resistant	RT-1325	/42; /86	S-1017; S-1048	Adhesive				

*VITON is a Registered Trademark of Dupont



THIS DRAWING IS SUBJECT TO CHANGE WITHOUT NOTICE; CONSULT YOUR NEAREST FIELD REPRESENTATIVE FOR CURRENT REVISION

If this document is printed it becomes uncontrolled. Check for the latest revision.



Reychem

TYCO ELECTRONICS
300 CONSTITUTION DRIVE
MENLO PARK, CALIFORNIA 94025

Revision: N Date: 7/29/04

Pc De

Part Number: 202A011 thru 096
Description: Boot, Straight, Thin Wall

CAD FILE MP04036

Mouser Electronics

Authorized Distributor

Click to View Pricing, Inventory, Delivery & Lifecycle Information:

<u>TE Connectivity</u>: 202A212-3/42-0