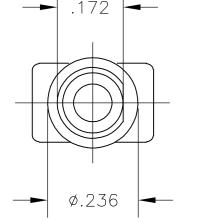
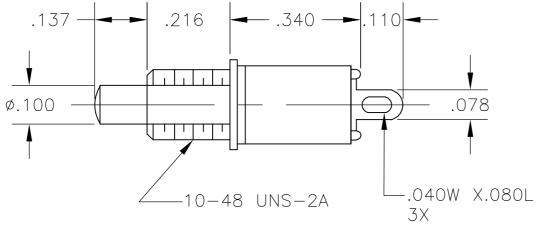
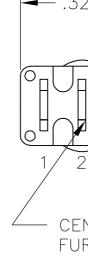
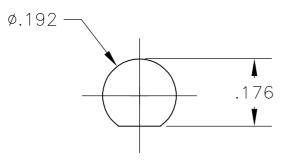
	4		3			
	THIS DRAWING IS UNPUBLISHED.	RELEASED FOR PUBLICATION	-,			
	C COPYRIGHT - BY TYCO ELECTRONICS C	ALL RIGHTS RESERVED.				
D						
					320	







FLAT CENTER TERMINALS NOT FURNISHED ON TPC13C\*

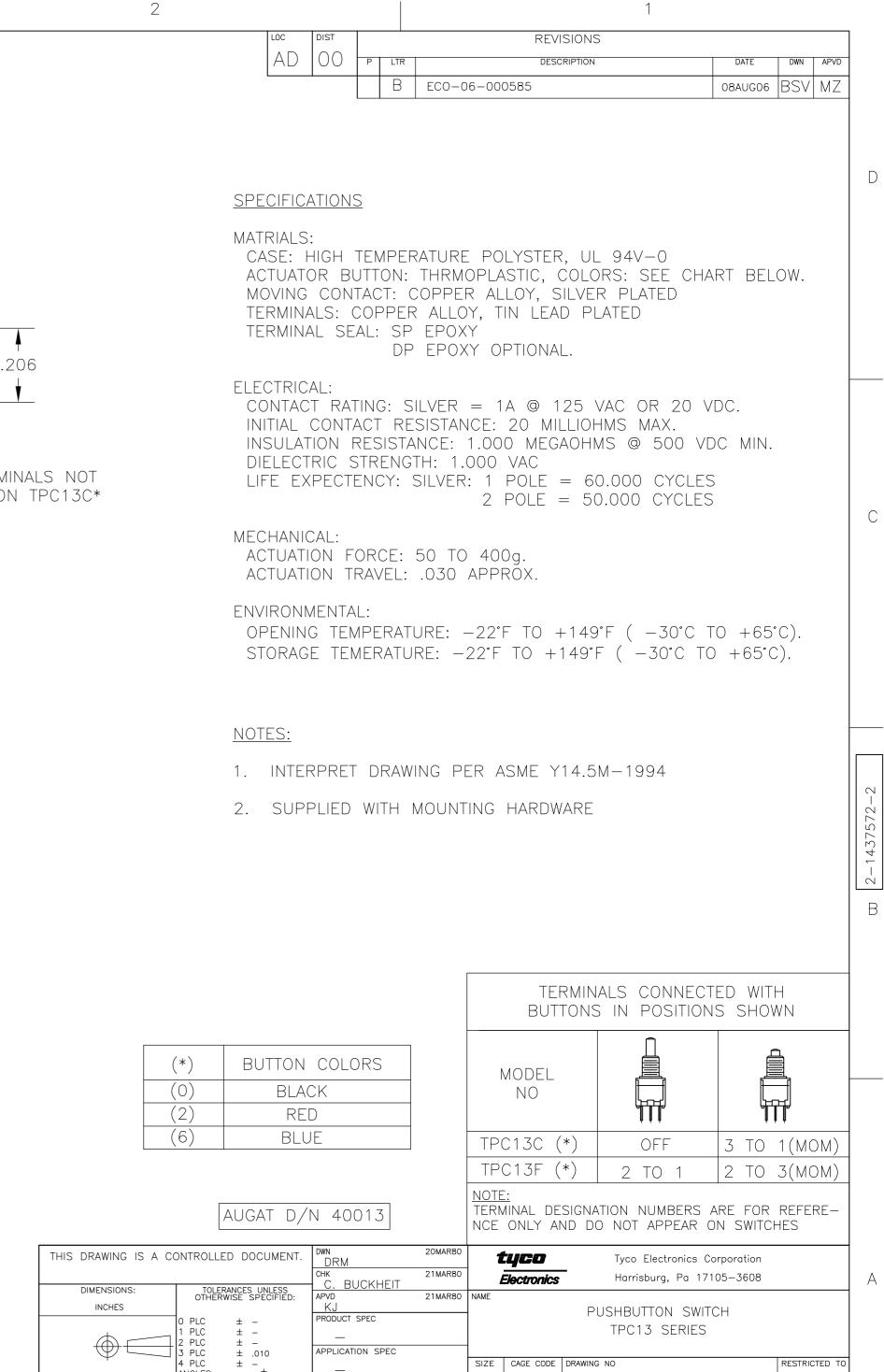


RECOMMENDED HOLE LAYOUT TOLERANCE ±.002 UNLESS OTHERWISE NOTED

А

В

С



A2|00779|**C−**2−1437572−2

SCALE

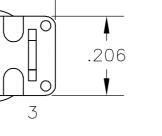
4:1

SHEET

\_\_\_\_

REV

1 <sup>OF</sup> 1



CENTER TERMINALS NOT FURNISHED ON TPC13C\*

NGLES

FINISH

SEE SPECIFICATIONS | SEE SPECIFICATIONS

WEIGHT

CUSTOMER DRAWING

MATERIAL

## **Mouser Electronics**

Authorized Distributor

Click to View Pricing, Inventory, Delivery & Lifecycle Information:

TE Connectivity: TPC13C2