

## Common mode filters **Automotive signal line (for infotainment) ACM** series









# ACM2012 type













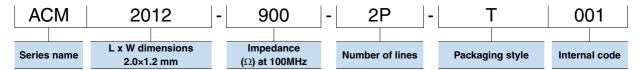
## **FEATURES**

- $\bigcirc$  Highly reliable with a temperature range of -40 to +105°C.
- O Impedance variation: Extensive lineup are available for compatibility with various usages
- Ocommon mode EMI measure: Possible to suppress waveform common mode EMI without straining the waveform.
- Operating temperature range: -40 to +105°C
- Ocompliant with AEC-Q200

### APPLICATION

- Radiated noise suppression for car multimedia interfaces (MOST, USB2.0, IDB-1394, etc.).
- O Application guides: Car Infotainment

#### PART NUMBER CONSTRUCTION



### **■ CHARACTERISTICS SPECIFICATION TABLE**

Common mode impedance		DC resistance	Rated current	Rated voltage	Part No.
[100MHz]*		[1 line]			
( $\Omega$ )min.	( $\Omega$ )typ.	( $\Omega$ )max.	(mA)max.	(V)max.	
65	90	0.19	400	50	ACM2012-900-2P-T001
90	120	0.22	370	50	ACM2012-121-2P-T001
150	200	0.25	350	50	ACM2012-201-2P-T001
270	360	0.50	220	50	ACM2012-361-2P-T001
510	680	1.3	200	50	ACM2012-681-2P-T001
750	1000	1.5	190	50	ACM2012-102-2P-T001
1500	2200	2.5	150	50	ACM2012-222-2P-T001

<sup>·</sup> Operating temperature range: -40 to +105°C

## Measurement equipment

Measurement item	Product No.	Manufacturer
Common mode impedance	4991A	Keysight Technologies
DC resistance	4338A	Keysight Technologies
Insulation resistance	4339A	Keysight Technologies

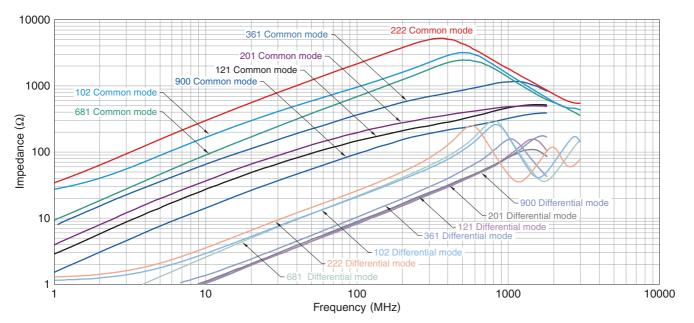
<sup>\*</sup> Equivalent measurement equipment may be used.





# ACM2012 type

## IMPEDANCE VS. FREQUENCY CHARACTERISTICS



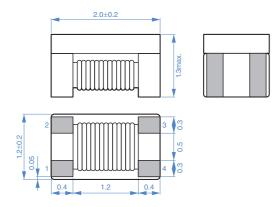
#### Measurement equipment

Product No.	Manufacturer
4991A	Keysight Technologies

<sup>\*</sup> Equivalent measurement equipment may be used.

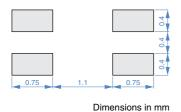
# ACM2012 type

### **SHAPE & DIMENSIONS**

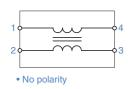


Dimensions in mm

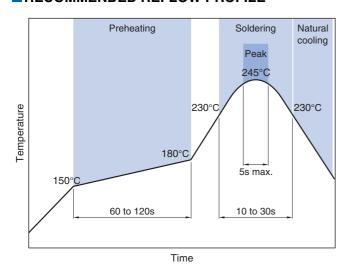
## ■ RECOMMENDED LAND PATTERN



## **CIRCUIT DIAGRAM**

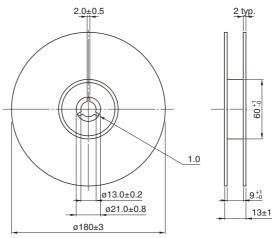


### ■ RECOMMENDED REFLOW PROFILE



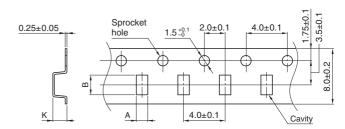
#### **■ PACKAGING STYLE**

#### **REEL DIMENSIONS**



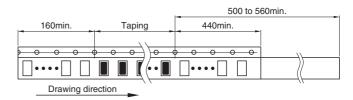
Dimensions in mm

#### **TAPE DIMENSIONS**



Dimensions in mm

Type	Α	В	K
ACM2012	1.4±0.1	2.25±0.1	1.4±0.1



Dimensions in mm

#### **□PACKAGE QUANTITY**

Package quantity	2,000 pcs/reel

## ■TEMPERATURE RANGE, INDIVIDUAL WEIGHT

Operating temperature range	Storage temperature range*	Individual weight
–40 to +105 °C	-40 to +105 °C	10 mg

<sup>\*</sup> The storage temperature range is for after the assembly.

## REMINDERS FOR USING THESE PRODUCTS

Before using these products, be sure to request the delivery specifications.

## **SAFETY REMINDERS**

Please pay sufficient attention to the warnings for safe designing when using this products.

⚠ REMINDERS	
The storage period is less than 6 months. Be sure to follow the storage conditions (temperature: 5 to 40°C, humidity: 10 to 75% RH less).  If the storage period elapses, the soldering of the terminal electrodes may deteriorate.	l or
Do not use or store in locations where there are conditions such as gas corrosion (salt, acid, alkali, etc.).	
Before soldering, be sure to preheat components.  The preheating temperature should be set so that the temperature difference between the solder temperature and chip temperature does not exceed 150°C.	ure
Soldering corrections after mounting should be within the range of the conditions determined in the specifications.  If overheated, a short circuit, performance deterioration, or lifespan shortening may occur.	
When embedding a printed circuit board where a chip is mounted to a set, be sure that residual stress is not given to the chip due the overall distortion of the printed circuit board and partial distortion such as at screw tightening portions.	to:
Self heating (temperature increase) occurs when the power is turned ON, so the tolerance should be sufficient for the set therr design.	nal
Carefully lay out the coil for the circuit board design of the non-magnetic shield type.  A malfunction may occur due to magnetic interference.	
Use a wrist band to discharge static electricity in your body through the grounding wire.	
Do not expose the products to magnets or magnetic fields.	
Do not use for a purpose outside of the contents regulated in the delivery specifications.	
The products listed on this catalog are intended for use in general electronic equipment (AV equipment, telecommunications equipment, home appliances, amusement equipment, computer equipment, personal equipment, office equipment, measurement equipment, industrial robots) under a normal operation and use condition.  The products are not designed or warranted to meet the requirements of the applications listed below, whose performance and/or quity require a more stringent level of safety or reliability, or whose failure, malfunction or trouble could cause serious damage to society.	ıip- ıal-

- (1) Aerospace/aviation equipment
- (2) Transportation equipment (electric trains, ships, etc.)

set forth in the each catalog, please contact us.

(3) Medical equipment

person or property.

- (4) Power-generation control equipment
- (5) Atomic energy-related equipment
- (6) Seabed equipment
- (7) Transportation control equipment

- (8) Public information-processing equipment
- (9) Military equipment
- (10) Electric heating apparatus, burning equipment
- (11) Disaster prevention/crime prevention equipment
- (12) Safety equipment
- (13) Other applications that are not considered general-purpose applications

When designing your equipment even for general-purpose applications, you are kindly requested to take into consideration securing protection circuit/device or providing backup circuits in your equipment.

If you intend to use the products in the applications listed below or if you have special requirements exceeding the range or conditions

# **Mouser Electronics**

**Authorized Distributor** 

Click to View Pricing, Inventory, Delivery & Lifecycle Information:

## TDK:

ACM2012-201-2P ACM2012-361-2P ACM2012-900-2P ACM2012-900-2P-T ACM2012-121-2P ACM2012-121-2P-T000 ACM2012-201-2P-T ACM2012-900-2P-T002 ACM2012-121-2P-T001 ACM2012-121-2P-T002 ACM2012-361-2P-T002 ACM2012-201-2P-T001 ACM2012-361-2P-T001 ACM2012-361-3P-T001 ACM2012-3P-T001 ACM2012-3P-T001