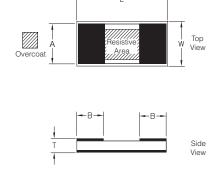
High Power Resistive Products

Chip Resistors – CR1 Style

GENERAL SPECIFICATIONS

- Resistance: 100 Ω standard, (other Ω values available)
- Resistive Tolerance: ±5% standard (2% Available)
- Operating Temp Range: -55 to +150°C
- Temperature Coefficient: <150 ppm/°C
- Resistive Elements: Proprietary Thin Film
- Substrate Material: Aluminum Nitride
- Terminals: Silver
- Lead-Free, RoHS Compliant
- Reliability: MIL-PRF-55342
- Non-Magnetic
- Tape and Reel Specifications:





KYOCERa

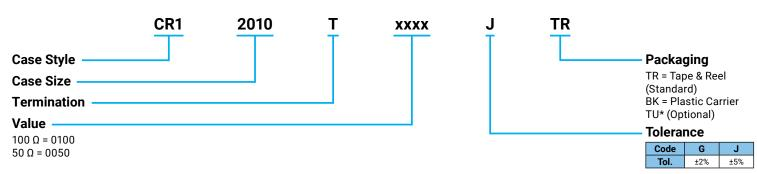
Part Number*	W ± .010	L ± .010	T ± .005	A ± .005	В (Тур.)	Capacitance (pF)	Power Max** (Watts)
CR11005TxxxxJ	.050	.100	.025	.045	.020	.75	5W
CR11206TxxxxJ	.060	.120	.025	.055	.020	.90	15W
CR12010TxxxxJ	.100	.200	.040	.090	.020	1.0	30W
CR12525TxxxxJ	.245	.245	.040	.130	.020	2.0	60W
CR12525TxxxxJ01	.245	.245	.040	.130	.020	2.0	100W
CR13725TxxxxJ	.250	.375	.040	.198	.025	4.15	150W
CR13737TxxxxJ	.370	.370	.040	.330	.025	6.0	250W

* xxxx denotes Ohm value.

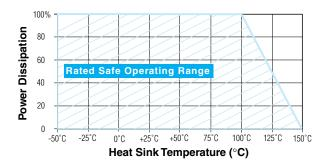
** Test Condition: Chip soldered to a large copper carrier whose surface is at 100° C; maximum rated power applied.

Specification: The resistance of the film shall change no more than 0.5% during and after a 1000-hr. Burn-in per Mil-PRF-55342.

HOW TO ORDER



POWER DERATING



KUCCERA available online at www.avx.com/disclaimer/ by reference and should be reviewed in full before placing any order.

Mouser Electronics

Authorized Distributor

Click to View Pricing, Inventory, Delivery & Lifecycle Information:

Kyocera AVX:

 CR11206T0100JTR
 CR12010T0050JTR
 CR12525T0050JTR
 CR13725T0050JTR
 CR13737T0050JTR

 CR12010T0100JTR
 CR591C104MAATR1
 CR12010T0100JTR
 CR13737T0050JTR
 CR13737T0050JTR