## **AXIAL LEADS**

## SpinGuard® - AA Series - Automotive



#### GENERAL INFORMATION

#### **AA Series**

#### Electrical Characteristics: AA101C103K4R

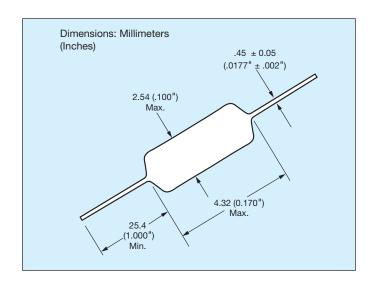
Capacitance @ 25°C, 1kHz, 1Vrms  $0.0100 \mu F$ Capacitance Tolerance ±10 % Dissipation Factor @ 25°C 2.5% Max Rated Voltage 100Vdc Dielectric Withstand Voltage 250Vdc Insulation Resistance @ 25°C @ Rated Voltage 100000 Mohms

#### **Temperature Characteristics:**


 $X7R (-55 \text{ to} + 125^{\circ}C \pm 15\% @ 0Vdc)$ 

### Lead Material:

100% Tin **RoHS Compliant** 



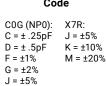
#### **HOW TO ORDER**





First two digits are the significant figures of capacitance. Third digit indicates the additional number of zeros. For example, order 100,000 pF as 104. (For values below 10pF use "R" in place of decimal point, e.g., 1R4 = 1.4pF.)





 $K = \pm 10\%$ 



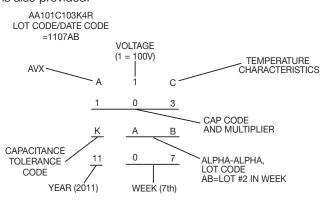


R



## **MARKING (EXAMPLE)**

SpinGuard marking includes full date code/lot code identification. A first in the industry, this format provides complete traceability to all manufacturing processes involving the basic chip and final assembly. Total Shipment traceability is also provided.



### PACKAGING REQUIREMENTS

Tape and Reel Ø 14": 7500 pieces

## **AXIAL LEADS**



# SpinGuard® - AA Series - Automotive - C0G (NP0) Dielectric

### SIZE AND CAPACITANCE SPECIFICATIONS

Dimensions: Mil	llimeters (Inches)		——		—	_	
	Style AA10			AA30			
Length		4.32			7.37		
	(L)		(.170")			(.290")	
Diameter (D)		2.54 (.100")			3.81 (.150")		
Lead		.445			.445		
Diameter		(.0175")			(.0175")		
	Lead		25.4		25	.4	
	Length	(1.00")		(1.00")			
Cap. in.	Typical	WVDC		WVDC			
pF	Part Nos.	200	100	50	100	50	
100	AAA101K4R						
120	AAA121K4R						
150	AAA151K4R						
180	AAA181K4R						
220	AAA221K4R						
270	AAA271K4R						
330	AAA331K4R						
390	AAA391K4R						
470	AAA471K4R						
560	AAA561K4R						
680	AAA681K4R						
820	AAA821K4R						
1,000	AAA102K4R						
1,200	AAA122K4R						
1,500	AAA152K4R						
1,800	AAA182K4R						
2,200	AAA222K4R						
2,700	AAA272K4R						
3,300	AAA332K4R						
3,900	AAA392K4R						
4,700	AAA472K4R						
5,600	AAA562K4R						
6,800	AAA682K4R						
8,200	AAA822K4R						
10,000	AAA103K4R						

For other voltage and tolerances contact factory.

<sup>\*</sup>Other capacitance values available upon special request.

## **AXIAL LEADS**



# SpinGuard® - AA Series - Automotive - X7R Dielectric

### SIZE AND CAPACITANCE SPECIFICATIONS

Dimensions: Milli	imeters (Inches)	—	<u> </u>	_(		
	Style		AA10		AA30	
Length		4.32		7.37		
(L)		(.170")		(.290")		
	Diameter		2.54		3.81	
	(D)	•	100")	(.15		
	Lead Diameter		.445 (.0175")		.445 (.0175")	
	Lead		25.4			
	Length			25.4 (1.00")		
Cap. in.	Typical	WVDC		WVDC		
pF	Part Nos.	100	50	100	50	
220	AAC221K4R					
270	AAC271K4R					
330	AAC331K4R					
390	AAC391K4R					
470	AAC471K4R					
560	AAC561K4R					
680	AAC681K4R					
820	AAC821K4R				İ	
1,000	AAC102K4R					
1,200	AAC122K4R					
1,500	AAC152K4R					
1,800	AAC182K4R					
2,200	AAC222K4R					
2,700	AAC272K4R					
3,300	AAC332K4R					
3,900	AAC392K4R					
,700	AAC472K4R					
5,600	AAC562K4R AAC682K4R					
6,800 8,200	AAC682K4R AAC822K4R					
10,000	AAC022R4R AAC103K4R					
12,000	AAC123K4R					
15.000	AAC153K4R					
18,000	AAC183K4R					
22,000	AAC223K4R					
27,000	AAC273K4R					
33,000	AAC333K4R					
39,000	AAC393K4R					
47,000	AAC473K4R					
56,000	AAC563K4R					
68,000	AAC683K4R					
82,000	AAC823K4R					

For other voltage and tolerances contact factory.

100,000

AA\_\_C104K4R

<sup>\*</sup>Other capacitance values available upon special request.

# **Mouser Electronics**

**Authorized Distributor** 

Click to View Pricing, Inventory, Delivery & Lifecycle Information:

KYOCERA AVX: SR301A222KARAP1