

TAMURÁ Corporation of America

Model

Switch Mode Power Supply

PAS150

150 Watts_{max} output power

Power Factor Correction

Single Output

Electrical Specifications

Input Voltage: 85-132/180-264 VAC, 47-63 Hz, 1 phase

Input Current: <3.2A RMS @ 115 VAC @ full load

<1.6A RMS @ 230 VAC @ full load

Inrush Current: <25A, pk @ 132 VAC @ cold start

<50A, pk @ 265 VAC @ cold start

Harmonic Distortion: Meets EN61000-3-2 for Class A

EMI Filtering: Meets CISPR 11 and 22 and FCC Part 15

Class B (conducted)

Input Protection: Internal AC line fuse; 250 VAC, 6.3A

Output Power: 150W with 15CFM air; 80W Convection

Line Regulation: $\pm 0.3\%$ Load Regulation: $\pm 0.5\%$

PARD: <1% or 50mV;

20MHz bandwidth

Hold-up Time: 20 ms @ full load (120 VAC)

Output Polarity: Output is floating
Minimum Load: 0% of rated load

Transient Response: 3% for 25% load change @ 1A/µs;

50% duty cycle 50/60 Hz

Output Rise Time: <100 ms (10% to 90%)


Current Limit: 105-130% of rated current; Hiccup

Remote Sense: Compensates for up to 250mV of total cable

drop

Remote On/Off: Optional

H.A.L.T. Highly Accelerated Life Testing



Thermal Shutdown Standard

DC OK: Standard; Open Collector

Turn-on Delay: <1 second after application of AC Input

Stability: <0.1% for 8 hours after 1/2-hour warm up

Isolation: >20 M Ω @ 100 VDC between output

terminals and chassis ground

AC Power Fail: TTL_{LOW} logic "0" at least 2 ms before

output drops 5%; Open Collector

Overvoltage Protect: Factory set, 125% ±5%,

cycle AC to reset

Reverse Voltage: Output has reverse voltage protection;

Reverse current limited to 100% of output

ating

Efficiency: Up to 85%

MTBF: MIL-STD-HDBK 217E

>200,000 hours @ 25°C Highly Accelerated Life Testing

Available Voltage Outputs*

Voltage Codes	Voltages (Volts)	Continuous Current (Amps)
-2	3.3	30
-3	5.0	30
-4	12.0	12.5
-5	15.0	10.5
-6	24.0	6.5
-7	28.0	5.5
-8	36.0	4.5
-9	48.0	3.5

^{*} Consult factory for other voltages and OEM quantities.

Note: Standard models are shown bold

PART # STRUCTURE:

MODEL - VOLTAGE CODE - OPTION CODES (See back)
- V1 -

PAS150 - X - ABC....

Example: Part Number <u>PAS150-4-CF</u>= 150W Power Factor Corrected, 12V @ 12.5A with a fan assembly and power fail invert. See 3rd page for PAS150 CODE TABLE AND AVAILABLE OPTIONS.



「CANUSA Corporation of America

PAS150

12V@0.5A Aux./Fan Drive (A)

Fan Assembly (C)
PF Invert (F)
Single Wire Current Share ±5% (I)
Molex Connector (K)
OR-ing Diode (O)

Remote On/Off Invert (S)

Droop Current Share ±10% (B)
DC OK Invert (E)

Field-Configurable (G)
Square Current Limit (J)
Metric Mounting (M)

Metric Mounting (M)
Remote On/Off (R)

Surge & ESD Test Levels

EN61000-4-5 Level 3 EN61000-4-2 Level 2

EN61000-3-2 for Class A EN61000-4-2 Level 3 (Air Only)

EN61000-4-4 Level 3 EN61000-4-11

Meets Class B conducted limits per CISPR 11/22 and 47 CFR 15 subpt B

Physical Specifications

Dimensions: (HxWxL) 1.5" x 4.0" x 6"

Operating Temp: 0 to 70°C; rated power to 50°C

derate linearly to 50% at 70°C.

Relative Humidity: 5% to 90%, non-condensing

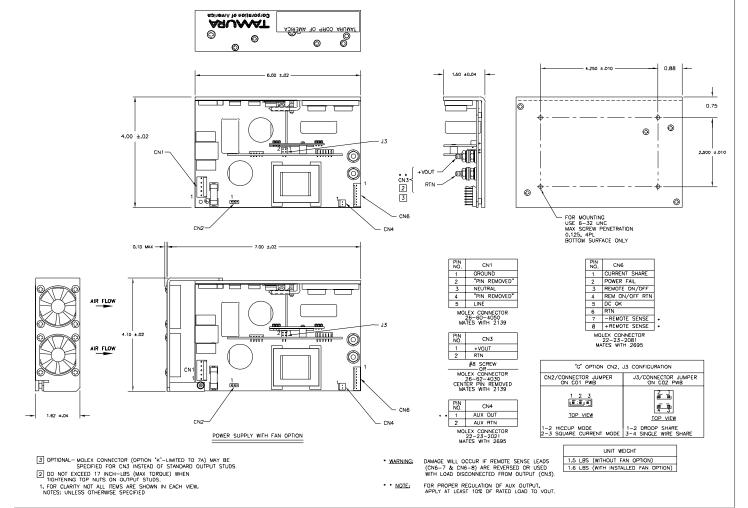
Storage: -50 to 85°C/20-90% RH
Altitude: 6561

40,000' storage

Safety Compliance

IEC / EN / UL / CSA 60950-1

CE Declaration to Low Voltage Directive 2006/95/EC and RoHS Directive 2011/65/EU



© Copyright 2011 TAMURA CORPORATION OF AMERICA. Specifications subject to change without notice.

Item 40614 Rev A







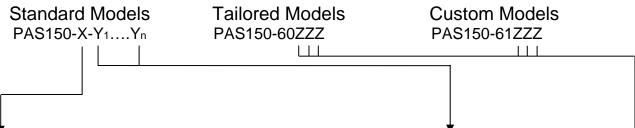
1040 South Andreasen Drive, STE, 100 Escondido, CA 92029-1951



PRODUCT CODE TABLE



PAS150 Series Power Supply



 				
	Voltage and Cu	ırrent Ratings	Standard Options	
X Codes	Volts	Amps	"Y" Code Descriptions	
1	Not Available		A 12Vdc, 0.5A Auxiliary Output** B Droop Share* C Fan Assembly**	
2	3.3	30.0	C Fan Assembly** E DCOK Invert F PF Invert	
3	5.0	30.0	G Field configurable options – B, I, and J I Single Wire Share*	
4	12.0	12.5	J Square Current Limit K Molex Connector, 7A max. (#8 studs standard)	
5	15.0	10.5	M Metric Mounting O ORing Diode	
6	24.0	6.5	R Remote On/Off (closed is OFF) S Remote On/Off Invert (open is OFF)	
7	28.0	5.5	*Includes Option J **Options A and C are not available together	
8	36.0	4.5		
9	48.0	3.5	Tailored Units (no safety changes)	
			Custom Units (safety critical changes)	
			61ZZZ, where ZZZ = Factory Assigned Number	

Mouser Electronics

Authorized Distributor

Click to View Pricing, Inventory, Delivery & Lifecycle Information:

Tamura:

PAS150-2AG PAS150-6AG PAS150-5AG PAS150-9AG PAS150-4AG PAS150-3AG