	8		7		6		5	$\downarrow$	4
F									
Ε									
D (C	Ø 0.156 [3.97] REF 0.56 [14.3]			- 0.375 [9.53] REF - 0.28 [7.1] - ∅ 0.25 [6.4]	Ø0.4 [11.3 RI	448 88] — — EF	1.015 REF [25.78] 0.56 [14.3]		
			- 0.86 [21.8]	[6.4]			-		2.953 I [75.07
В — А	NOTES: 1. MATERIALS: FRAME - STEEL, NICKE BUSHING - BRASS, NIC SPRINGS - NICKEL SIL CONTACTS - WELDED SPACERS - PHENOLIC LIFTERS - NYLON TERMINALS - HOT TIN SCREWS - STEEL, NIC	CKEL PLATED VER - SPRING TEM CROSS BAR PALL/ DIPPED, LEAD FRE	ADIUM						

2. MATES WITH M642/4-1 OR M642/4-2.

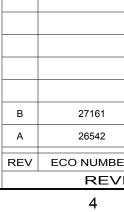
8

3. THIS PRODUCT IS RoHS COMPLIANT.

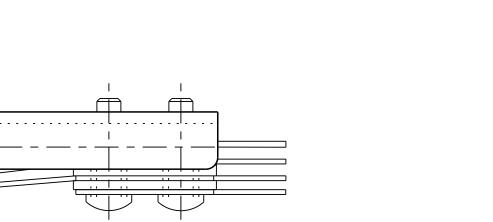
7

5

6

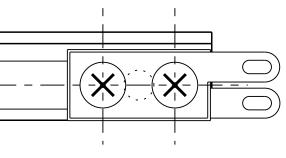


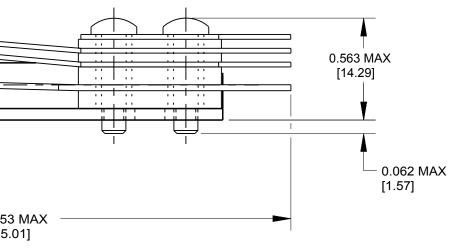
4

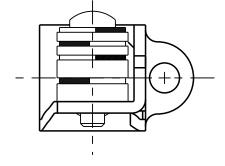


3

2







1

F

Е

D

 $\Leftrightarrow$ 

С

В

 $\overline{}$  $\frac{\mathsf{CHCRAFT}}{\mathsf{R}} \oplus \bigoplus \bigoplus \bigoplus$  $\square$ 

											USTON	/IER	DRA	WING	
				STAR SYMBOL DENOTES CRITICAL DIMENSION						ROPRIETARY IN NATURE, DEVELOPED AND MANUFACTURED IFIDENTIAL BASIS FOR IDENTIFICATION PURPOSES ONLY.					
				UNLESS OTHERWISE SPECIFIED	SIZE	W	IDTH	MULT			LBS/M		TEMP	ER	
				1. ALL DIMENSIONS IN INCHES -TWO PLACE DECIMALS ±0.01	FINISH					MATERIAL					1.
				-THREE PLACE DECIMALS $\pm 0.005$	SPEC No.					SPEC No.					A
				-ALL DIA. CONCENTRIC WITHIN 0.005 T.I.R.	FIRST USED ON SCALE										
	05-30-13	PC	тјк	2. FEATURES ON THE SAME CENTERLINE MUST BE ALIGNED WITHIN ±0.002	DATE DRAWN	BY	СНКД			SU	IJŢĿĿ	HOR	BL	aft <sup>®</sup>	
	5-6-10	то	тјк	3. REMOVE ALL BURRS	19-May-10	ТО	TJK 5-6-10		JK 6-10		SHEET	1	OF	1	
BER	DATE	BY	APVD		NAME					PART No.				REV	
VISIONS				DO NOT SCALE DRAWING	TELEPHONE JACK				<u>MT333X</u> E			B	J		
				Pro/Engineer CAD File	C	2						1			

## CUSTOMER DRAWING

## **Mouser Electronics**

Authorized Distributor

Click to View Pricing, Inventory, Delivery & Lifecycle Information:

Switchcraft: MT333X