

X-NUCLEO-IDB05A1

Bluetooth Low Energy expansion board based on the SPBTLE-RF module for STM32 Nucleo

Data brief



Features

- STM32 expansion board based on the SPBTLE-RF module for STM32 Nucleo
- X-NUCLEO-IDB05A1 contains FCC and IC certified module SPBTLE-RF (FCC ID: S9NSPBTLERF and IC: 8976C-SPBTLERF)
- SPBTLE-RF:
 - Bluetooth Low Energy FCC and IC certified module based on Bluetooth® SMART 4.1 network processor BlueNRG-MS
 - Integrated Balun (BALF-NRG-01D3)
 - Chip antenna
- Compatible with STM32 Nucleo boards
- Equipped with Arduino UNO R3 connector
- Scalable solution, capable of cascading multiple boards for larger systems
- Free comprehensive development firmware library and example for BlueNRG-MS, compatible with STM32Cube firmware
- RoHS compliant

Description

The X-NUCLEO-IDB05A1 is a Bluetooth Low Energy evaluation board based on the SPBTLE-RF BlueNRG-MS RF module to allow expansion of the STM32 Nucleo boards. The SPBTLE-RF module is FCC (FCC ID: S9NSPBTLERF) and IC certified (IC: 8976C-SPBTLERF).

The X-NUCLEO-IDB05A1 is compatible with the ST Morpho and Arduino UNO R3 connector layout (the user can mount the ST Morpho connectors, if required). The X-NUCLEO-IDB05A1 interfaces with the STM32 microcontroller via the SPI pin, and the user can change the default SPI clock, the SPI chip select and SPI IRQ by changing one resistor on the evaluation board.

1 Formal notices required by the U.S. Federal Communications Commission ("FCC")

Any changes or modifications to this equipment not expressly approved by STMicroelectronics may cause harmful interference and void the user's authorization to operate this equipment.

This device complies with Part 15 of the FCC rules. Operation is subject to the following two conditions: (1) this device may not cause harmful interference, and (2) this device must accept any interference received, including any interference that may cause undesired operation.

This device uses, generates and radiates radio frequency energy. The radio frequency energy produced by this device is well below the maximum exposure allowed by the Federal Communications Commission (FCC).

The X-NUCLEO-IDB05A1 contains FCC certified module SPBTLE-RF (FCC ID: S9NSPBTLERF).



Formal notices required by the Industry Canada 2 ("IC")

English:

This device complies with Industry Canada license-exempt RSS standard(s). Operation is subject to the following two conditions: (1) this device may not cause interference, and (2) this device must accept any interference, including interference that may cause undesired operation of the device.

French:

Le présent appareil est conforme aux CNR d'Industrie Canada applicables aux appareils radio exempts de licence. Exploitation est autorisée aux deux conditions suivantes: (1) l'appareil ne doit pas produire de brouillage, et (2) l'utilisateur de l'appareil doit accepter tout brouillage radioélectrique subi, même si le brouillage est susceptible d'en compromettre le fonctionnement.

The X-NUCLEO-IDB05A1 contains IC certified module SPBTLE-RF (IC: 8976C-SPBTLERF).



3 Hardware schematic diagrams

MORPHO SX Connector MORPHO DX Connector CN7 CN10 PC10 PC12 VDD BOOT0 NC/PF6 PC6 PC5 U5V 6 8 10 PB9 AVDD GND PA5 PA6 PA7 E5V GND IOREF NC/PF7 PA13 PA14 PA12 PA11 PB12 11 13 15 17 19 21 23 25 27 29 31 33 35 37 RESET +3V3 14 16 PA15 GND PB7 PB6 PC7 PA9 PB11/NC 18 20 22 24 26 28 30 32 34 36 18 20 22 24 26 28 30 32 34 36 GND GND VIN GND PB2 PA8 PB10 PB4 PB1 PB15 PB14 NC/ PH0/PF0/PD0 29 PH1/PF1/PD1 31 VLCD/VBAT 33 PA1 PA4 PB5 PB3 PA10 PB13 AGND PC4 NC/PF5 NC/PF4 38 HEADER 19x2 HEADER 19x2 Pass-Through: Female on Pass-Through: Female on Bottom and Male on Top Bottom and Male on Top ARDUINO SX Connector <u>CN5</u> **ARDUINO DX Connector** CN6 CN9 AVDD GND PA5 <u>CN8</u> PA8 IOREF RESET PB10 PA0 PA1 PA4 PB0 +3V3 +5V PA6 PA7 PB5 PB3 GND PA2 PA3 GND VIN HEADER 8 HEADER 6 HEADER 10 HEADER 8 Pass-Through: Pass-Through: Pass-Through: Pass-Through: Male on Bottom Male on Bottom Male on Bottom Male on Bottom and Female on and Female on and Female on and Female on Top Top Top Top GSPG1205151625SG

Figure 1: Nucleo connectors

Figure 2: SPBTLE-RF

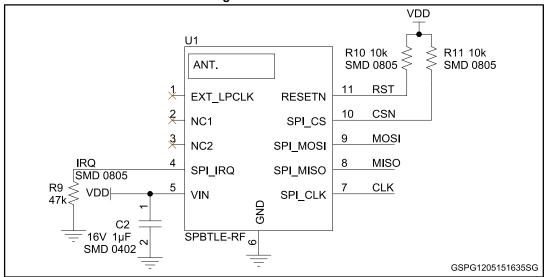


Figure 3: Nucleo connections

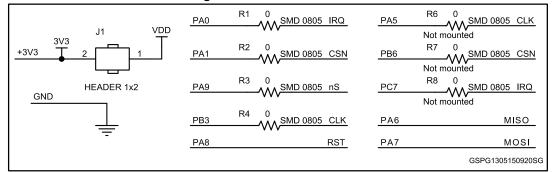
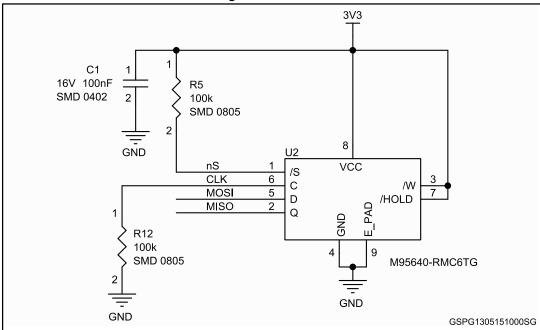


Figure 4: EEPROM



Revision history X-NUCLEO-IDB05A1

4 Revision history

Table 1: Document revision history

Date	Version	Changes
17-Jul-2015	1	Initial release.

IMPORTANT NOTICE - PLEASE READ CAREFULLY

STMicroelectronics NV and its subsidiaries ("ST") reserve the right to make changes, corrections, enhancements, modifications, and improvements to ST products and/or to this document at any time without notice. Purchasers should obtain the latest relevant information on ST products before placing orders. ST products are sold pursuant to ST's terms and conditions of sale in place at the time of order acknowledgement.

Purchasers are solely responsible for the choice, selection, and use of ST products and ST assumes no liability for application assistance or the design of Purchasers' products.

No license, express or implied, to any intellectual property right is granted by ST herein.

Resale of ST products with provisions different from the information set forth herein shall void any warranty granted by ST for such product.

ST and the ST logo are trademarks of ST. All other product or service names are the property of their respective owners.

Information in this document supersedes and replaces information previously supplied in any prior versions of this document.

© 2015 STMicroelectronics - All rights reserved



Mouser Electronics

Authorized Distributor

Click to View Pricing, Inventory, Delivery & Lifecycle Information:

STMicroelectronics: X-NUCLEO-IDB05A1