


### **EVAL-L99ASC03**

#### L99ASC03 Evaluation Board

**Data brief** 



#### **Features**

- Two separated and signal shielded stages: driver & power
- ISO pulse protection (not soldered)
- Reverse polarity protection available on each battery voltage input: Vs, VSREG, power stage
- Current reference comparator
- PCB temperature sensor
- Hall sensors connector and conditioning circuit
- INH wake-up button
- Microcontroller configured to be supplied by L99ASC03 5V LDO
- Flash mode configurable
- Compatible with external power boards

#### **Description**

The EVAL-L99ASC03 is an evaluation board designed for sensorless 3Phase BLDC motor control. It's composed by a mother-board and a daughter-board on which is pre-assembled the L99ASC03. The system features an enhanced power management power supply functionalities including various standby modes.

The motherboard, based on STM8 microcontroller, provides the logic section for monitoring and driving the L99ASC03 assembled in the daughterboard.

With the aim to make the board usage and settings simpler, ST provides a dedicated user-friendly software with a Graphic User Interface (GUI). This enables the user to set L99ASC03 parameters and at the same time it shows real time device information as the current evolution, motor speed (RPM), the fault flags, the board temperature and much more.

**Table 1. Device summary** 

Order code	Reference
EVAL-L99ASC03	L99ASC03
L VAL-L99AGG03	evaluation board

Contents EVAL-L99ASC03

### **Contents**

1	Dem	Demonstration software				
	1.1	System requirements	3			
Appen	dix A	Application schematics and layouts	4			
	A.1	L99ASC03 daughterboard	4			
Revisio	on histo	rv	6			



### 1 Demonstration software

A software GUI (Graphical User Interface) for easy demonstration of the L99ASC03 is available on www.st.com.

## 1.1 System requirements

- Windows OS (XP, 7, 8)
- USB type B



## Appendix A Application schematics and layouts

### A.1 L99ASC03 daughterboard

Figure 1. EVAL-L99ASC03 top layer

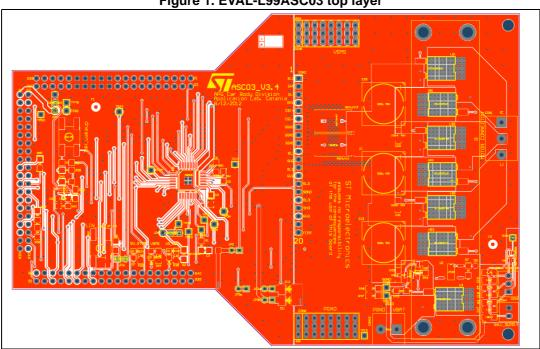
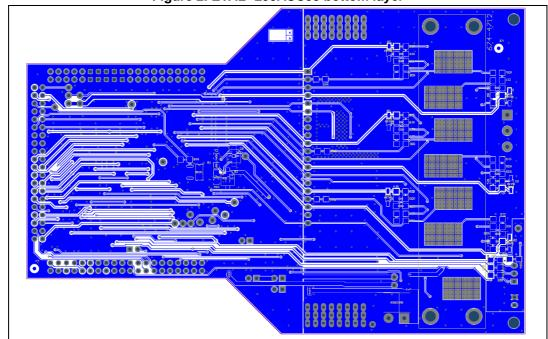


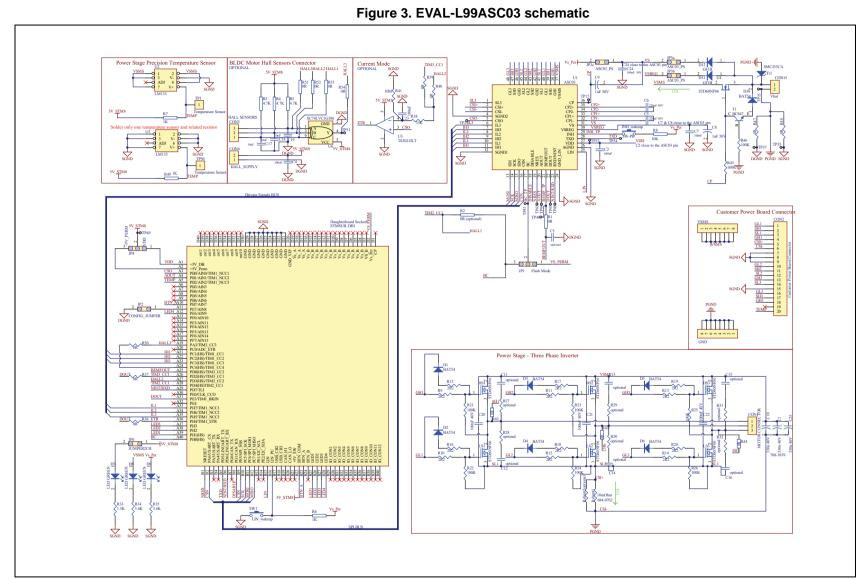
Figure 2. EVAL- L99ASC03 bottom layer



5/

4/7





DocID031386 Rev 1

Revision history EVAL-L99ASC03

# **Revision history**

**Table 2. Document revision history** 

Date	Revision	Changes
14-Dec-2017	1	Initial release.

#### **IMPORTANT NOTICE - PLEASE READ CAREFULLY**

STMicroelectronics NV and its subsidiaries ("ST") reserve the right to make changes, corrections, enhancements, modifications, and improvements to ST products and/or to this document at any time without notice. Purchasers should obtain the latest relevant information on ST products before placing orders. ST products are sold pursuant to ST's terms and conditions of sale in place at the time of order acknowledgement.

Purchasers are solely responsible for the choice, selection, and use of ST products and ST assumes no liability for application assistance or the design of Purchasers' products.

No license, express or implied, to any intellectual property right is granted by ST herein.

Resale of ST products with provisions different from the information set forth herein shall void any warranty granted by ST for such product.

ST and the ST logo are trademarks of ST. All other product or service names are the property of their respective owners.

Information in this document supersedes and replaces information previously supplied in any prior versions of this document.

© 2017 STMicroelectronics - All rights reserved



# **Mouser Electronics**

**Authorized Distributor** 

Click to View Pricing, Inventory, Delivery & Lifecycle Information:

STMicroelectronics:

EVAL-L99ASC03