PENB1035B

Universal 56V, 35W (IEEE802.3at Compliant)

PoE Gigabit

3 Year Warranty

- •10/100/1000 (MbPS) Data Rates
- ·Self-contained Injector
- •100-240Vac Universal Input
- •IEEE802.3at Compliant Detection, Disconnect, Overload, and Overvoltage Control Function
- ·Load Diagnostic LEDs
- Overload Shutdown and Short Circuit Protection
- •Regulated Output with Low Ripple
- •Compliant to UL/IEC/EN60950-1
- •LPS (Limited Power Source) Compliant



Description

The PENB1035 Series of Power-over-Ethernet (PoE) adapters operate from a 90 to 264Vac input range, and provide up to 35W of output power at an output voltage of 56Vdc. These models are capable of operating with Gigabit Data rates, and are available in IEEE802.3at compliant and non-compliant versions. Features include power and diagnostic LEDs, and overvoltage, overload, and short circuit protection.

Specifications

	Al	l specifications are typical at nominal	input, full load at 25°C unless otherwise stated
AC Input	90-264Vac, 47-63 Hz single phase	MTBF	100K hours, calculated
Input Current	1.5A @ 90Vac 0.75A @ 180Vac	Hold-Up Time	10mS min. @ 115Vac, 60Hz 60mS min. @ 230Vac, 50Hz
Inrush Current	60A peak, cold start	Efficiency	See models' chart
Input Protection	Internal Primary Fuse (3.15A/250V) provided	Turn On Time	2.0 sec max. @ 115Vac, 60Hz 2.0 sec max. @ 230Vac, 50Hz
Dialectric Withstand	4242Vdc Primary – Secondary, 2,150Vdc Primary – GND, 500Vdc Secondary - GND	Output Rise Time	100mS max. @ 115Vac, 60Hz 100mS max. @ 230Vac, 50Hz
Earth Leakage Current	<250µA @ 264Vac, 60Hz	Short Circuit Protection	10 minutes max @264Vac/60Hz
Output Power	35W continuous, convection cooled	Overvoltage Protection	Provided
Ripple and Noise	See chart	Operating Temperature	0° to +40°C
Output Voltage	See chart	Storage Temperature	-30° to +85°C
Total Regulation	See chart	Relative Humidity	5% to 95%, non-condensing
Case Material	94V-0 Black Polycarbonate	Altitude	0 to 10,000 ft
Dimensions	W: 2.13" x L: 5.24" x H: 1.38". Weight: 180g	Safety Standards	UL/IEC/EN60950-1, CE, CB

Models

Model	Output	Output Current		Ripple	Max.	Regulation		AC Input
Number	Voltage	Min	Max	& Noise ¹	Power	Line	Load	Receptacle ²
PENB1035B5600F01	56Vdc	0A	0.6A	560mV pk-pk	35W	±1%	±5%	IEC320, C14

Notes: 1. Measured at 20MHz bandwidth, with noise probe directly across output terminals, and load terminated with 0.1μF ceramic and 10μF low ESR electrolytic capacitors.

Input Receptacle Options:

"F" = IEC320 C14 Class I -Grounded



"Q" = IEC320 C18 Class II -Ungrounded



"N" = IEC320 C8 Class II -Ungrounded



PENB1035B



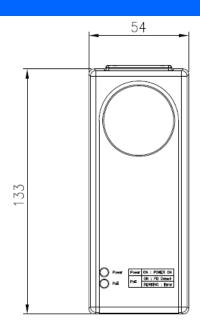
Universal 56V, 35W (IEEE802.3at Compliant)

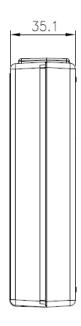
PoE Gigabit 3 Year Warranty

EMI/EMC Compliance

Emissions	EN55022, EN55024		
Static Discharge Immunity	EN61000-4-2		
Radiated RF Immunity	EN61000-4-3		
EFT/Burst Immunity	EN61000-4-4		
Line Surge Immunity	EN61000-4-5		
Conducted RF Immunity	EN61000-4-6		
Power Frequency Magnetic Field Immunity	EN61000-4-8		
Voltage Dip Immunity	EN61000-4-11		
Line Harmonic Emissions	EN61000-3-2		
Flicker Test	EN61000-3-3		

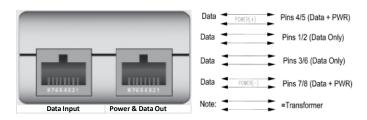
Outline Drawing





Pinout:

"Personalized PoE":



SL Power can "personalize" your PoE adapter products in many ways:

- Custom Label Artwork.
- Custom Safety Agency Approvals
- Mounting bracket options
- Input/Output Cables/cords
- Custom packaging

Contact your local SL Power Sales Representative for details.

Data Sheet © 2012 SL Power Electronics Corp. The information and specifications contained herein are believed to be correct at the time of publication. Rev. 9/17/2012 However, SL Power accepts no responsibility for consequences arising from reproduction errors or inaccuracies. Specifications are subject to change without notice.

Mouser Electronics

Authorized Distributor

Click to View Pricing, Inventory, Delivery & Lifecycle Information:

SL Power:

PENB1035B5600F01