#### Push button for PCB mounting





PMS IP67

PMS Variable height, IP40

#### See below:

#### **Approvals and Compliances**

## **Description**

- Switches are possible with different heights
- High-quality gold contacts
- Solder terminals

## **Unique Selling Proposition**

- Reliable tactile feedback on input
- Simple assembly
- Long life time

#### Weblinks

**Climatical Data** 

pdf data sheet, html datasheet, General Product Information, CAD-Drawings, Product News, Detailed request for product

#### **Technical Data**

Electrical Data			
Switching Voltage	30 VAC/ 42 VDC		
Switching Current	50 mA		
Rated Switching Capacity	0.12 W		
Lifetime	> 1 million actuations at Rated Swit- ching Capacity		
Contact Resistance	$<$ 50 m $\Omega$		
	$<$ 150 m $\Omega$ after lifetime		
Insulation Resistance	> 100 MΩ		
Duration of Bounce	typ. 0.15 ms		
Mechanical Data			
Actuating Force	IP40 : 1.8 ± 0.4 N		
	IP67: 2.2 ± 0.4 N		
Actuating Travel	$0.35 \pm 0.1 \text{ mm}$		
End Stop Strength	> 100 N		
Lifetime	> 1 million actuations		

Operating Temperature	-40 °C to 85 °C
Storage Temperature	-40 °C to 85 °C
IP-Protection	IP40 / IP67
Soldering Data	
Soldering Methods	Wave
Solderability	245°C / 5 sec (IEC 60068-2-58 Test Td)
Resistance to Soldering Heat	260 °C / 10 sec (IEC 60068-2-58 Test
	Td)
Material	
Sealing membrane IP67	VMQ
Contact Material Gold	CuZn37 1.5 µm Ni 0.5 µm Au
Terminals	CuZn37 SnNi
Socket	Thermoplastic (PA 4.6)
Actuator	PA4
Cover of Actuator	X 12 CrNi 17 7
Elongated Button	Thermoplastic (PC)

#### **Approvals and Compliances**

Detailed information on product approvals, code requirements, usage instructions and detailed test conditions can be looked up in Details about Approvals

SCHURTER products are designed for use in industrial environments. They have approvals from independent testing bodies according to national and international standards. Products with specific characteristics and requirements such as required in the automotive sector according to IATF 16949, medical technology according to ISO 13485 or in the aerospace industry can be offered exclusively with customer-specific, individual agreements by SCHURTER.

## **Application standards**

Application standards where the product can be used

Organization Design Standard Description IEC/UL 62368-1 Audio/video, information and communication technology equipment - Part Designed for applications acc. <u>IEC</u> 1: Safety requirements

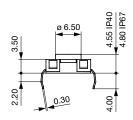
## Compliances

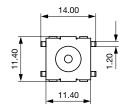
The product complies with following Guide Lines

Identification	Details	Initiator	Description
ROHS	RoHS	SCHURTER AG	Directive RoHS 2011/65/EU, Amendment (EU) 2015/863
<b>30</b>	China RoHS	SCHURTER AG	The law SJ / T 11363-2006 (China RoHS) has been in force since 1 March 2007. It is similar to the EU directive RoHS.
REACH	REACH	SCHURTER AG	On 1 June 2007, Regulation (EC) No 1907/2006 on the Registration, Evaluation, Authorization and Restriction of Chemicals 1 (abbreviated as "REACH") entered into force.

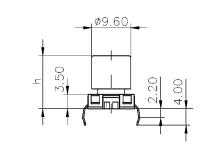
# Dimension [mm]

PMS PCB Base module

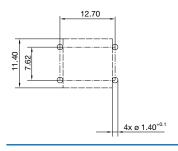




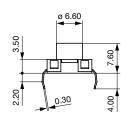
## PMS PCB with elogated button

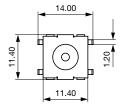


## **Drilling diagrams**



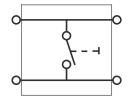
# PMS PCB Variable height





# Diagrams

Circuit Diagram SMS/PMS



# **All Variants**

IP Protection Class Front Side	Terminal	Туре	Overall height / Color	Order Number
IP40	-	Short actuator	-	1241.1602
IP67	-	Short actuator	-	1241.1608
IP40	-	Long actuator	-	1241.1614
IP67	-	Long actuator	-	1241.1620
IP40	-	Height variable	8.35 mm / yellow	1241.1624.1
IP40	-	Height variable	14.35 mm / yellow + black	1241.1624.11
IP40	-	Height variable	9.10 mm / orange	1241.1624.2
IP40	-	Height variable	15.10 mm / orange + black	1241.1624.21
IP40	-	Height variable	9.85 mm / red	1241.1624.3
IP40	-	Height variable	15.85 mm / red + black	1241.1624.31
IP40	-	Height variable	10.60 mm / blue	1241.1624.4
IP40	-	Height variable	16.60 mm / blue + black	1241.1624.41
IP40	-	Height variable	11.35 mm / green	1241.1624.5
IP40	-	Height variable	17.35 mm / green + black	1241.1624.51
IP40	-	Height variable	12.10 mm / grey	1241.1624.6
IP40	-	Height variable	18.10 mm / grey + black	1241.1624.61
IP40	-	Height variable	12.85 mm / black	1241.1624.7
IP40	-	Height variable	18.85 mm / black + black	1241.1624.71
IP40	-	Height variable	13.60 mm / white	1241.1624.8
IP40	-	Height variable	19.60 mm / white + black	1241.1624.81
IP67	-	Height variable	8.35 mm / yellow	1241.1625.1
IP67	_	Height variable	14.35 mm / yellow + black	1241.1625.11
IP67	-	Height variable	9.10 mm / orange	1241.1625.2
IP67	-	Height variable	15.10 mm / orange + black	1241.1625.21
IP67	_	Height variable	9.85 mm / red	1241.1625.3
IP67	_	Height variable	15.85 mm / red + black	1241.1625.31
IP67		•	10.60 mm / blue	
IP67	<u>-</u>	Height variable Height variable	16.60 mm / blue + black	1241.1625.4 1241.1625.41
IP67	_	Height variable	11.35 mm / green	1241.1625.5
IP67		Height variable	17.35 mm / green + black	1241.1625.51
	-		·	
IP67	-	Height variable	12.10 mm / grey	1241.1625.6
IP67	-	Height variable	18.10 mm / grey + black	1241.1625.61
IP67	-	Height variable	12.85 mm / black	1241.1625.7
IP67	-	Height variable	18.85 mm / black + black	1241.1625.71
IP67	-	Height variable	13.60 mm / white	1241.1625.8

IP Protection Class Front Side	Terminal	Туре	Overall height / Color	Order Number
IP67	-	Height variable	19.60 mm / white + black	1241.1625.81

Most Popular.

Availability for all products can be searched real-time:https://www.schurter.com/en/Stock-Check/Stock-Check-SCHURTER

Starting with 14:50 mm the heights are realized with an additional (second) elongated button in black color

loose in boxes (100 pcs.) Packaging unit

product selected for their own applications.

# **Mouser Electronics**

**Authorized Distributor** 

Click to View Pricing, Inventory, Delivery & Lifecycle Information:

Schurter: 1241.1620