Product data sheet Characteristics

RXM3AB2P7 Miniature Plug-in relay - Zelio RXM 3 C/O 230 V AC 10 A with LED

Product availability: Non-Stock - Not normally stocked in distribution facility



Main	
Range of product	Zelio Relay
Series name	Miniature
Product or component type	Plug-in relay
Device short name	RXM
Contacts type and com- position	3 C/O
[Uc] control circuit volt- age	230 V AC, 50/60 Hz
[Ithe] conventional en- closed thermal current	10 A at -40131 °F (-4055 °C)
Status LED	With
Control type	Lockable test button
Utilisation coefficient	20 %

Complementary

Complementary	
Shape of pin	Flat
[Ui] rated insulation voltage	250 V conforming to IEC
	300 V conforming to UL
	300 V conforming to CSA
[Uimp] rated impulse withstand voltage	4 kV 1.2/50 μs
Contacts material	AgNi
[le] rated operational current	10 A at 28 V DC (NO) conforming to IEC
	10 A at 250 V AC (NO) conforming to IEC
	5 A at 28 V DC (NC) conforming to IEC 5 A at 250 V AC (NC) conforming to IEC
	10 A at 30 V DC conforming to UL
	10 A at 277 V AC conforming to UL
Maximum switching voltage	250 V conforming to IEC
Resistive rated load	10 A at 250 V AC
	10 A at 28 V DC
Maximum switching capacity	2500 VA/280 W
Minimum switching capacity	170 mW at 10 mA, 17 V
Operating rate	<= 18000 cycles/hour no-load
	<= 1200 cycles/hour under load
Mechanical durability	1000000 cycles
Electrical durability	100000 cycles resistive load
Average coil consumption in VA	1.2 at 60 Hz
Average consumption	1.2 VA 60 Hz
Drop-out voltage threshold	>= 0.15 Uc
Operate time	20 ms
Release time	20 ms
Average coil resistance	15000 Ohm at 20 °C +/- 15 %
Rated operational voltage limits	184253 V AC
Safety reliability data	B10d = 100000
Protection category	RT I
Test levels	Level A group mounting
Operating position	Any position
CAD overall height	82.8 mm
CAD overall depth	80.35 mm



Product weight	0.21 lb(US) (0.096 kg)
Device presentation	Complete product
Environment	
Dielectric strength	1300 V AC between contacts with micro disconnection insulation 2000 V AC between coil and contact with reinforced insulation 2000 V AC between poles with basic insulation
Product certifications	UL CSA RoHS CE GOST REACH Lloyd's
Standards	CSA C22.2 No 14 EN/IEC 61810-1 UL 508
Ambient air temperature for storage	-40185 °F (-4085 °C)
Ambient air temperature for operation	-40131 °F (-4055 °C)
Vibration resistance	3 gn (f = 10150 Hz), amplitude +/- 1 mm (on 5 cycles in operation) 5 gn (f = 10150 Hz), amplitude +/- 1 mm (on 5 cycles not operating)
IP degree of protection	IP40 conforming to EN/IEC 60529

	5 gn (i = 10150 Hz), amplitude +/- 1 mm (of 5 cycles not operating)
IP degree of protection	IP40 conforming to EN/IEC 60529
Shock resistance	10 gn in operation 30 gn not operating
Pollution degree	2

Ordering and shipping details

Category	21127 - ZELIO ICE CUBE RELAYS
Discount Schedule	CP2
GTIN	00785901583806
Nbr. of units in pkg.	10
Package weight(Lbs)	8.0000000000002E-2
Returnability	Ν
Country of origin	CN

Offer Sustainability

California proposition 65	WARNING: This product can expose you to chemicals including:
Substance 1	Nickel compounds, which is known to the State of California to cause cancer, and
Substance 2	Di-isodecyl phthalate (DIDP), which is known to the State of California to cause birth defects or other reproductive harm.
More information	For more information go to www.p65warnings.ca.gov

Contractual warranty

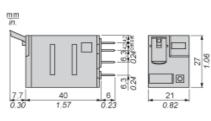
Warranty period

18 months

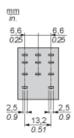
Product data sheet Dimensions Drawings

RXM3AB2P7

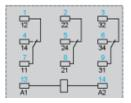
Dimensions



Pin Side View



Wiring Diagram



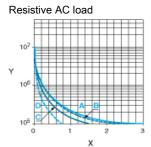
Symbols shown in blue correspond to Nema marking.

Product data sheet **Performance Curves**

RXM3AB2P7

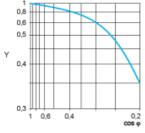
Electrical Durability of Contacts

Durability (inductive load) = durability (resistive load) x reduction coefficient.



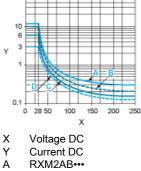
- Switching capacity (kVA)
- X Y Durability (Number of operating cycles)
- A RXM2AB.
- В RXM3AB•••
- С RXM4AB•••
- D RXM4GB•••

Reduction coefficient for inductive AC load (depending on power factor $\cos \phi$)



Reduction coefficient (A) Y

Maximum switching capacity on resistive DC load



- В RXM3AB•••
- С RXM4AB•••
- D RXM4GB•••

Note : These are typical curves, actual durability depends on load, environment, duty cycle, etc.

Mouser Electronics

Authorized Distributor

Click to View Pricing, Inventory, Delivery & Lifecycle Information:

Schneider Electric: RXM3AB2P7