## xmlc002b2s11



#### Main

IVIAITI	
Range of product	OsiSense XM
Product or component type	Electromechanical pressure sensor
Pressure sensor type	Electromechanical pressure sensor
Device short name	XMLC
Pressure sensor size	36.26 psi (2.5 bar)
Controlled fluid	Air (32320 °F (0160 °C)) Fresh water (32320 °F (0160 °C)) Hydraulic oil (32320 °F (0160 °C))
Fluid connection type	G 1/4 (female) conforming to ISO 228
Electrical connection	Screw-clamps terminals 1 x 0.52 x 2.5 mm <sup>2</sup>
AWG gauge	AWG 20AWG 14
Cable entry	Cable gland 913 mm
Contacts type and composition	2 C/O
Product specific application	-
Pressure switch type of operation	Regulation between 2 thresholds
Electrical circuit type	Control circuit
Scale type	Adjustable differential
Local display	With
Adjustable range of switching point on rising pressure	4.3536.26 psi (0.32.5 bar)
Adjustable range of switching point on falling pressure	2.4733.79 psi (0.172.33 bar)
Possible differential maximum at high setting	29.01 psi (2 bar)
Maximum permissible accidenta pressure	l 130.53 psi (9 bar)
Destruction pressure	261.07 psi (18 bar)
Pressure actuator	Diaphragm
Materials in contact with fluid	FPM, FKM Steel
Enclosure material	Zinc alloy
[In] rated current	3 A, B300, AC-15 (Ue = 120 V) conforming to EN/IEC 60947-5-1 1.5 A, B300, AC-15 (Ue = 240 V) conforming to EN/IEC 60947-5-1 0.1 A, R300, DC-13 (Ue = 250 V) conforming to EN/IEC 60947-5-1

## Complementary

Possible differential minimum at low setting	1.89 psi (0.13 bar) (+/- 0.02 bar)	
Possible differential minimum at high setting	2.47 psi (0.17 bar) (+/- 0.03 bar)	
Maximum permissible pressure - per cycle	72.52 psi (5 bar)	
Terminal block type	8 terminals	
Operating rate	120 cyc/mn	_
Repeat accuracy	< 2 %	
[Ui] rated insulation voltage	500 V conforming to EN/IEC 60947-1 300 V conforming to UL 508 300 V conforming to CSA C22.2 No 14	
[Uimp] rated impulse withstand voltage	6 kV conforming to EN/IEC 60947-1	
Auxiliary contacts operation	Simultaneous, snap action	
Contacts material	Silver contacts	_
Resistance across terminals	< 25 mOhm conforming to IEC 255-7 category 3 < 25 mOhm conforming to NF C 93-050 method A	



Short-circuit protection	10 A cartridge fuse type gG (gl)
Mechanical durability	8000000 cycles
Setting	External
Height	4.45 in (113 mm)
Depth	3.35 in (85 mm)
Width	1.81 in (46 mm)
Product weight	2.19 lb(US) (0.995 kg)

#### **Environment**

standards	CE EN/IEC 60947-5-1 UL 508 CSA C22.2 No 14	
product certifications	CSA UL EAC	
protective treatment	TC (standard version)	
ambient air temperature for operation	-13158 °F (-2570 °C)	
ambient air temperature for storage	-40158 °F (-4070 °C)	
operating position	Any position	
vibration resistance	4 gn (f = 30500 Hz) conforming to IEC 60068-2-6	
shock resistance	50 gn conforming to IEC 60068-2-27	
electrical shock protection class	Class I conforming to IEC 1140 Class I conforming to IEC 536 Class I conforming to NF C 20-030	
IP degree of protection	IP66 conforming to EN/IEC 60529	

### Offer Sustainability

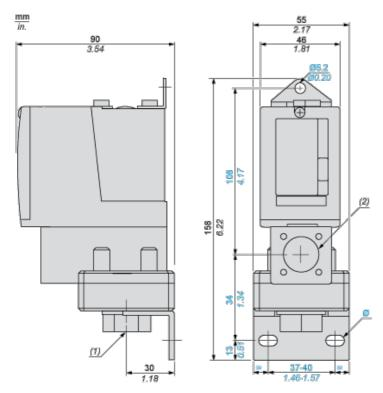
Not Green Premium product	Not Green Premium product
Compliant - since 0928 - Schneider Electric declaration of conformity	Compliant - since 0928 - Schneider Electric declaration of conformity
Reference not containing SVHC above the threshold	Reference not containing SVHC above the threshold
Need no specific recycling operations	Need no specific recycling operations
WARNING: This product can expose you to chemicals including:	WARNING: This product can expose you to chemicals including:
Diisononyl phthalate (DINP), which is known to the State of California to cause cancer, and	Diisononyl phthalate (DINP), which is known to the State of California to cause cancer, and
Di-isodecyl phthalate (DIDP), which is known to the State of California to cause birth defects or other reproductive harm.	eDi-isodecyl phthalate (DIDP), which is known to the State of California to cause birth defects or other reproductive harm.
For more information go to www.p65warnings.ca.gov	For more information go to www.p65warnings.ca.gov

#### Contractual warranty

Warranty period	18 months
wantanty penda	To months

#### **Dimensions**

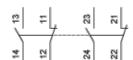




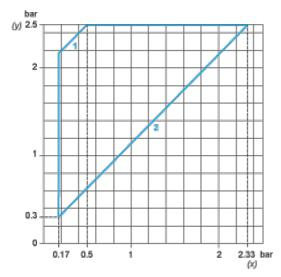
- (1) 1 fluid entry, tapped G1/4 (BSP female)
- (2) 1 electrical connections entry, tapped Pg 13.5
- Ø: 2 elongated holes Ø 10.2 x 5.2

#### **Wiring Diagram**

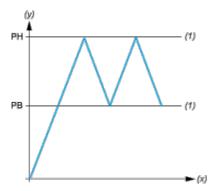
#### **Terminal Model**



## **Operating Curves**



- (y) Rising pressure
- (x) Falling pressure
- 1: Maximum differential
- 2: Minimum differential



- (y) Pressure
- (x) Time
- (1) Adjustable value

PH: High point PB: Below point

# **Mouser Electronics**

**Authorized Distributor** 

Click to View Pricing, Inventory, Delivery & Lifecycle Information:

Schneider Electric: XMLC002B2S11