Product availability: Stock - Normally stocked in distribution facility



| Main                            |                                  |
|---------------------------------|----------------------------------|
| Range of product                | Harmony XB5                      |
| Product or component type       | Head for illuminated push-button |
| Device short name               | ZB5                              |
| Product compatibility           | BA 9s                            |
| Bezel material                  | Dark grey plastic                |
| Mounting diameter               | 0.87 in (22 mm)                  |
| Sale per indivisible quantity   | 1                                |
| Head type                       | Standard                         |
| Shape of signaling unit head    | Round                            |
| Type of operator                | Spring return                    |
| Operator profile                | Green flush unmarked             |
| Operator additional information | With plain lens                  |

Complementary

| Complementary                      |   |  |  |  |
|------------------------------------|---|--|--|--|
| CAD overall width                  | 1.14 in (29 mm)   |  |  |  |
| CAD overall height                 | 1.14 in (29 mm)   |  |  |  |
| CAD overall depth                  | 1.26 in (32 mm)   |  |  |  |
| Product weight                     | 0.04 lb(US) (0.018 kg)  |  |  |  |
| Resistance to high pressure washer | 1015.26 psi (7000000 Pa) at 131 °F (55 °C),distance: 0.1 m  |  |  |  |
| Mechanical durability              | 10000000 cycles   |  |  |  |
| Station name                       | XALD 15 cut-outs<br>XALK 25 cut-outs  |  |  |  |
| Electrical composition code        | M7 for 6 contacts using single blocks in front mounting with BA 9s M8 for 6 contacts using single and double blocks in front mounting with BA 9s M9 for 2 contacts using single blocks in front mounting with BA 9s and trans- former MF2 for 2 contacts using single blocks in front mounting with BA 9s |  |  |  |

#### Environment

| Protective treatment                  | TC  |  |  |
|---------------------------------------|---|--|--|
| Ambient air temperature for storage   | -40158 °F (-4070 °C)  |  |  |
| Ambient air temperature for operation | -40131 °F (-4055 °C)  |  |  |
| Overvoltage category                  | Class II conforming to IEC 60536  |  |  |
| IP degree of protection               | IP69<br>IP67<br>IP66 conforming to IEC 60529<br>IP69K   |  |  |
| NEMA degree of protection             | NEMA 13<br>NEMA 4X  |  |  |
| IK degree of protection               | IK05 conforming to EN 50102   |  |  |
| Standards                             | UL 508 EN/IEC 60947-5-4 CSA C22.2 No 14 JIS C 4520 EN/IEC 60947-1 GB 14048.5 EN/IEC 60947-5-1 |  |  |

| Product certifications | UL listed   |
|------------------------|---|
|                        | RINA  |
|                        | GL  |
|                        | DNV   |
|                        | CSA   |
|                        | LROS (Lloyds register of shipping)  |
|                        | BV  |
| Vibration resistance   | 5 gn (f = 2500 Hz) conforming to IEC 60068-2-6                                    |
| Shock resistance       | 30 gn (duration = 18 ms) half sine wave acceleration conforming to IEC            |
|                        | 60068-2-27  |
|                        | 50 gn (duration = 11 ms) half sine wave acceleration conforming to IEC 60068-2-27 |

# Ordering and shipping details

| Category              | 22467 - PUSHBUTTONS,22MM(PLASTIC) NEW |  |  |  |
|-----------------------|---------------------------------------|--|--|--|
| Discount Schedule     | CS2                                   |  |  |  |
| GTIN                  | 00785901355151                        |  |  |  |
| Nbr. of units in pkg. | 1                                     |  |  |  |
| Package weight(Lbs)   | 4.00000000000001E-2                   |  |  |  |
| Returnability         | Υ                                     |  |  |  |
| Country of origin     | CZ                                    |  |  |  |

# Offer Sustainability

| California proposition 65 | WARNING: This product can expose you to chemicals including:   |
|---------------------------|--|
| Substance 1               | Lead and lead compounds, which is known to the State of California to cause cancer and birth defects or other reproductive harm. |
| More information          | For more information go to www.p65warnings.ca.gov  |

# Contractual warranty

| Warranty period | 18 months |
|-----------------|-----------|
|-----------------|-----------|

# Product data sheet Dimensions Drawings

# ZB5AW33

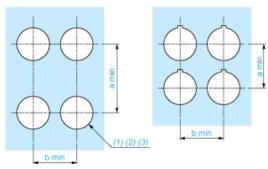
## **Dimensions**





## Panel Cut-out for Pushbuttons, Switches and Pilot Lights (Finished Holes, Ready for Installation)

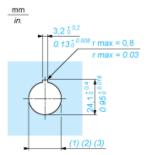
#### Connection by Screw Clamp Terminals or Plug-in Connectors or on Printed Circuit Board



- Diameter on finished panel or support
- For selector switches and Emergency stop buttons, use of an anti-rotation plate type ZB5AZ902 is recommended.  $\emptyset$ 22.5 mm recommended ( $\emptyset$ 22.3  $_0$   $^{+0.4}$ ) /  $\emptyset$ 0.89 in. recommended ( $\emptyset$ 0.88 in.  $_0$   $^{+0.016}$ )

| Connections                                   | a in mm | a in in. | b in mm | b in in. |
|---|---------|----------|---------|----------|
| By screw clamp terminals or plug-in connector | 40      | 1.57     | 30      | 1.18     |
| By Faston connectors                          | 45      | 1.77     | 32      | 1.26     |
| On printed circuit board                      | 30      | 1.18     | 30      | 1.18     |

#### **Detail of Lug Recess**



- (1) Diameter on finished panel or support
- For selector switches and Emergency stop buttons, use of an anti-rotation plate type ZB5AZ902 is recommended.
- Ø22.5 mm recommended (Ø22.3  $_0$  <sup>+0.4</sup>) / Ø0.89 in. recommended (Ø0.88 in.  $_0$  <sup>+0.016</sup>)

## Pushbuttons, Switches and Pilot Lights for Printed Circuit Board Connection

## Panel Cut-outs (Viewed from Installer's Side)



A: 30 mm min. / 1.18 in. min. B: 40 mm min. / 1.57 in. min.

# Printed Circuit Board Cut-outs (Viewed from Electrical Block Side)

## Dimensions in mm



A: 30 mm min. B: 40 mm min.

#### Dimensions in in.



A: 1.18 in. min. B: 1.57 in. min.

#### General Tolerances of the Panel and Printed Circuit Board

The cumulative tolerance must not exceed 0.3 mm / 0.012 in.: T1 + T2 = 0.3 mm max.

#### **Installation Precautions**

- Minimum thickness of circuit board: 1.6 mm / 0.06 in.
- Cut-out diameter: 22.4 mm ± 0.1 / 0.88 in. ± 0.004
- Orientation of body/fixing collar ZB5AZ009: ± 2°30' (excluding cut-outs marked a and b).
- Tightening torque of screws ZBZ006: 0.6 N.m (5.3 lbf.in) max.
- Allow for one ZB5AZ079 fixing collar/pillar and its fixing screws:
  - o every 90 mm / 3.54 in. horizontally (X), and 120 mm / 4.72 in. vertically (Y).
  - o with each selector switch head (ZB5AD•, ZB5AJ•, ZB5AG•).

The fixing centers marked a and b are diagonally opposed and must align with those marked 4 and 5.




- (1) Head ZB5AD•
- (2) Panel
- (2) Nut
- (4) Printed circuit board

#### Mounting of Adapter (Socket) ZBZ01•

- 1 2 elongated holes for ZBZ006 screw access
- 2 1 hole Ø 2.4 mm  $\pm$  0.05 / 0.09 in.  $\pm$  0.002 for centring adapter ZBZ01•
- 3 8 × Ø 1.2 mm / 0.05 in. holes
- 4 1 hole Ø 2.9 mm ± 0.05 / 0.11 in. ± 0.002, for aligning the printed circuit board (with cut-out marked a)
- 5 1 elongated hole for aligning the printed circuit board (with cut-out marked b)
- 6 4 holes Ø 2.4 mm / 0.09 in. for clipping in adapter ZBZ01•

Dimensions An + 18.1 relate to the Ø 2.4 mm  $\pm$  0.05 / 0.09 in.  $\pm$  0.002 holes for centring adapter ZBZ01•.

Electrical Composition Corresponding to Codes M1 and M7



Electrical Composition Corresponding to Codes M2 and M8



Electrical Composition Corresponding to Code M9



Electrical Composition Corresponding to Codes M5, M10, MF1, MR1 and MF2



Legend

Single contact



Double contact



Light block



Possible location



# **Mouser Electronics**

**Authorized Distributor** 

Click to View Pricing, Inventory, Delivery & Lifecycle Information:

Schneider Electric: ZB5AW33