

Main	
Range of product	Harmony XB5
Product or component type	Complete body/contact assembly and light block
Device short name	ZB5
Fixing collar material	Plastic
Sale per indivisible quantity	1
Head type	Standard
Contacts type and composition	1 NO
Contact operation	Slow-break
Connections - terminals	Screw clamp terminals: <= 2 x 1.5 mm ² with cable end conforming to EN 60947-1 Screw clamp terminals: >= 1 x 0.22 mm ² without cable end conforming to EN 60947-1
Light source	Bulb not included
Bulb base	BA 9s
Light block supply	Direct / <= 2.4 W

0-					ntary
	m	m	ıΔr	пог	marv
\sim	,,,,,	\mathbf{v}			itai v

Complementary		
CAD overall width	1.18 in (30 mm)	
CAD overall height	1.65 in (42 mm)	
CAD overall depth	1.26 in (32 mm)	
Terminals description ISO n°1	(13-14)NO	
Product weight	0.07 lb(US) (0.031 kg)	
Contacts usage	Standard	
Positive opening	Without positive opening	
Operating travel	0.1 in (2.6 mm) (NO changing electrical state) 0.17 in (4.3 mm) (total travel)	
Operating force	2.3 N (NO changing electrical state)	
Operating torque	0.44 lbf.in (0.05 N.m) (NO changing electrical state)	
Mechanical durability	5000000 cycles	
Tightening torque	7.0810.62 lbf.in (0.81.2 N.m) conforming to EN 60947-1	
Shape of screw head	Cross head compatible with Philips no 1 screwdriver Cross head compatible with pozidriv No 1 screwdriver Slotted head compatible with flat Ø 4 mm screwdriver Slotted head compatible with flat Ø 5.5 mm screwdriver	
Contacts material	Silver alloy (Ag/Ni)	
Short-circuit protection	10 A cartridge fuse type gG conforming to EN/IEC 60947-5-1	
[lth] conventional free air thermal current	10 A conforming to EN/IEC 60947-5-1	
[Ui] rated insulation voltage	600 V (degree of pollution: 3) conforming to EN 60947-1	
[Uimp] rated impulse withstand voltage	6 kV conforming to EN 60947-1	
[le] rated operational current	3 A at 240 V, AC-15, A600 conforming to EN/IEC 60947-5-1 6 A at 120 V, AC-15, A600 conforming to EN/IEC 60947-5-1 0.1 A at 600 V, DC-13, Q600 conforming to EN/IEC 60947-5-1 0.27 A at 250 V, DC-13, Q600 conforming to EN/IEC 60947-5-1 0.55 A at 125 V, DC-13, Q600 conforming to EN/IEC 60947-5-1 1.2 A at 600 V, AC-15, A600 conforming to EN/IEC 60947-5-1	

Electrical durability	1000000 cycles, AC-15, 2 A at 230 V, operating rate: <= 3600 cyc/h, load factor:			
•	0.5 conforming to EN/IEC 60947-5-1 appendix C			
	1000000 cycles, AC-15, 3 A at 120 V, operating rate: <= 3600 cyc/h, load factor:			
	0.5 conforming to EN/IEC 60947-5-1 appendix C 1000000 cycles, AC-15, 4 A at 24 V, operating rate: <= 3600 cyc/h, load factor:			
	0.5 conforming to EN/IEC 60947-5-1 appendix C			
	1000000 cycles, DC-13, 0.2 A at 110 V, operating rate: <= 3600 cyc/h, load fac-			
	tor: 0.5 conforming to EN/IEC 60947-5-1 appendix C 1000000 cycles, DC-13, 0.5 A at 24 V, operating rate: <= 3600 cyc/h, load factor:			
	0.5 conforming to EN/IEC 60947-5-1 appendix C			
Electrical reliability	Λ < 10exp(-6) at 5 V, 1 mA in clean environment conforming to EN/IEC			
	60947-5-4 Λ < 10exp(-8) at 17 V, 5 mA in clean environment conforming to EN/IEC			
	60947-5-4			
Signalling type	Steady			
[Us] rated supply voltage	<= 250 V			
Environment				
Protective treatment	TH			
Ambient air temperature for storage	-40158 °F (-4070 °C)			
Ambient air temperature for operation	-40158 °F (-4070 °C)			
Electrical shock protection class	Class II conforming to IEC 60536			
Standards	EN/IEC 60947-5-4			
	EN/IEC 60947-5-1 EN/IEC 60947-1			
	JIS C 4520			
	UL 508			
	CSA C22.2 No 14			
Product certifications	BV			
	RINA			
	CSA GL			
	UL listed			
	LROS (Lloyds register of shipping)			
	DNV			
Vibration resistance	5 gn (f = 2500 Hz) conforming to IEC 60068-2-6			
Shock resistance	30 gn (duration = 18 ms) half sine wave acceleration conforming to IEC 60068-2-27			
	50 gn (duration = 11 ms) half sine wave acceleration conforming to IEC			

Ordering and shipping details

Customizable

Grading and ompping actano			
Category	22469 - PUSHBUTTON,22MM ACCESSORIES-NEW		
Discount Schedule	CS2		
GTIN	00785901373292		
Nbr. of units in pkg.	1		
Package weight(Lbs)	5.9999999999998E-2		
Returnability	Υ		
Country of origin	FR		

No

Offer Sustainability

California proposition 65	WARNING: This product can expose you to chemicals including:
Substance 1	Lead and lead compounds, which is known to the State of California to cause cancer and birth defects or other reproductive harm.
More information	For more information go to www.p65warnings.ca.gov

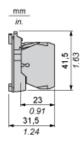
Contractual warranty

Warranty period	10 months	
Warranty period	18 months	

Product data sheet Dimensions Drawings

ZB5AW061

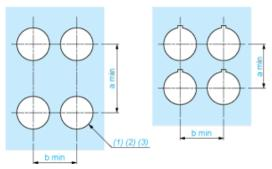
Dimensions



ZB5AW061

Panel Cut-out for Pushbuttons, Switches and Pilot Lights (Finished Holes, Ready for Installation)

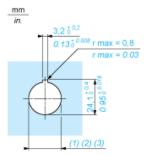
Connection by Screw Clamp Terminals or Plug-in Connectors or on Printed Circuit Board



- Diameter on finished panel or support
- For selector switches and Emergency stop buttons, use of an anti-rotation plate type ZB5AZ902 is recommended. Ø22.5 mm recommended (Ø22.3 $_0$ $^{+0.4}$) / Ø0.89 in. recommended (Ø0.88 in. $_0$ $^{+0.016}$)

Connections	a in mm	a in in.	b in mm	b in in.
By screw clamp terminals or plug-in connector	40	1.57	30	1.18
By Faston connectors	45	1.77	32	1.26
On printed circuit board	30	1.18	30	1.18

Detail of Lug Recess



- (1) Diameter on finished panel or support
- For selector switches and Emergency stop buttons, use of an anti-rotation plate type ZB5AZ902 is recommended.
- Ø22.5 mm recommended (Ø22.3 $_0$ ^{+0.4}) / Ø0.89 in. recommended (Ø0.88 in. $_0$ ^{+0.016})

Mouser Electronics

Authorized Distributor

Click to View Pricing, Inventory, Delivery & Lifecycle Information:

Schneider Electric: ZB5AW061