Product availability: Non-Stock - Not normally stocked in distribution facility



#### Main Range of product Harmony XB5 Product or component Complete illuminated double-headed push-button Device short name XB5 Bezel material Plastic Fixing collar material Plastic Head type Standard Mounting diameter 0.87 in (22 mm) Shape of signaling unit Rectangular head Type of operator Spring return Operator profile 1 flush - 1 projecting push-buttons - 1 central pilot Operators description Green "I" - red "O" Contacts type and com-1 NO + 1 NC position Contact operation Slow-break Connections - terminals Screw clamp terminals: <= 2 x 1.5 mm<sup>2</sup> with cable end conforming to EN/IEC 60947-1 Screw clamp terminals: >= 1 x 0.22 mm<sup>2</sup> without cable end conforming to EN/IEC 60947-1 Spring terminals: <= 2 x 1.5 mm<sup>2</sup> with cable end

conforming to EN/IEC 60947-1

conforming to EN/IEC 60947-1

Protected LED

24 V AC/DC, 50/60 Hz

Integral LED

Spring terminals: >= 1 x 0.22 mm<sup>2</sup> without cable end

### Complementary

Complementary				
Height	1.97 in (50 mm)			
Width	1.18 in (30 mm)			
Depth	2.32 in (59 mm)			
Terminals description ISO n°1	(13-14)NO (11-12)NC			
Product weight	0.15 lb(US) (0.066 kg)			
Resistance to high pressure washer	1015.26 psi (7000000 Pa) at 131 °F (55 °C),distance: 0.1 m			
Colour of marking	Black marking when white caps White marking when green, red or black caps			
Operator profile	Green flush, white I Red projecting, white O			
Contacts usage	Standard contacts			
Positive opening	With positive opening conforming to EN/IEC 60947-5-1 appendix K			
Operating travel	0.06 in (1.5 mm) (NC changing electrical state) 0.1 in (2.6 mm) (NO changing electrical state) 0.17 in (4.3 mm) (total travel)			
Operating force	3.5 N (NC changing electrical state) 3.8 N (NO changing electrical state)			
Mechanical durability	1000000 cycles			
Tightening torque	7.0810.62 lbf.in (0.81.2 N.m) conforming to EN 60947-1			

Light source

[Us] rated supply volt-

Bulb base

age

Shape of screw head	Cross head compatible with JIS No 1 screwdriver Cross head compatible with Philips no 1 screwdriver Cross head compatible with pozidriv No 1 screwdriver Slotted head compatible with flat Ø 4 mm screwdriver Slotted head compatible with flat Ø 5.5 mm screwdriver			
Contacts material	Silver alloy (Ag/Ni)			
Short-circuit protection	10 A cartridge fuse type gG conforming to EN/IEC 60947-5-1			
[lth] conventional free air thermal current	10 A conforming to EN/IEC 60947-5-1			
[Ui] rated insulation voltage	600 V (degree of pollution: 3) conforming to EN 60947-1			
[Uimp] rated impulse withstand voltage	6 kV conforming to EN 60947-1			
[le] rated operational current	3 A at 240 V, AC-15, A600 conforming to EN/IEC 60947-5-1 6 A at 120 V, AC-15, A600 conforming to EN/IEC 60947-5-1 0.1 A at 600 V, DC-13, Q600 conforming to EN/IEC 60947-5-1 0.27 A at 250 V, DC-13, Q600 conforming to EN/IEC 60947-5-1 0.55 A at 125 V, DC-13, Q600 conforming to EN/IEC 60947-5-1 1.2 A at 600 V, AC-15, A600 conforming to EN/IEC 60947-5-1			
Electrical durability	1000000 cycles, AC-15, 2 A at 230 V, operating rate: <= 3600 cyc/h, load factor: 0.5 conforming to EN/IEC 60947-5-1 appendix C 1000000 cycles, AC-15, 3 A at 120 V, operating rate: <= 3600 cyc/h, load factor: 0.5 conforming to EN/IEC 60947-5-1 appendix C 1000000 cycles, AC-15, 4 A at 24 V, operating rate: <= 3600 cyc/h, load factor: 0.5 conforming to EN/IEC 60947-5-1 appendix C 1000000 cycles, DC-13, 0.2 A at 110 V, operating rate: <= 3600 cyc/h, load factor: 0.5 conforming to EN/IEC 60947-5-1 appendix C 1000000 cycles, DC-13, 0.5 A at 24 V, operating rate: <= 3600 cyc/h, load factor: 0.5 conforming to EN/IEC 60947-5-1 appendix C			
Electrical reliability	$\Lambda$ < 10exp(-6) at 5 V, 1 mA in clean environment conforming to EN/IEC 60947-5-4 $\Lambda$ < 10exp(-8) at 17 V, 5 mA in clean environment conforming to EN/IEC 60947-5-4			
Signalling type	Steady			
Light source colour	Yellow			
Supply voltage limits	19.230 V DC 21.626.4 V AC			
Current consumption	18 mA			
Service life	100000 yr at rated voltage and 25 °C			
Surge withstand	1 kV conforming to IEC 61000-4-5			
ompatibility code XB5				

### Environment

Protective treatment	TH			
Ambient air temperature for storage	-40158 °F (-4070 °C)			
Ambient air temperature for operation	-40158 °F (-4070 °C)			
Overvoltage category	Class II conforming to IEC 61140			
IP degree of protection	IP69 conforming to IEC 60529 IP66 conforming to IEC 60529 IP69K			
NEMA degree of protection	NEMA 13 NEMA 4X			
IK degree of protection	IK05 conforming to IEC 50102			
Standards	EN/IEC 60947-5-1 EN/IEC 60947-1 JIS C 4520 UL 508 CSA C22.2 No 14 EN/IEC 60947-5-4			
Product certifications	DNV RINA UL listed LROS (Lloyds register of shipping) GL BV CSA			
Vibration resistance	5 gn (f = 2500 Hz) conforming to IEC 60068-2-6			
Shock resistance  30 gn (duration = 18 ms) half sine wave acceleration conforming to I 60068-2-27 50 gn (duration = 11 ms) half sine wave acceleration conforming to I 60068-2-27				

Resistance to fast transients 2 kV conforming to IEC 61000-4-4		
Resistance to electromagnetic fields	9.14 V/yd (10 V/m) conforming to IEC 61000-4-3	
Resistance to electrostatic discharge	6 kV on contact (on metal parts) conforming to IEC 61000-4-2 8 kV in free air (in insulating parts) conforming to IEC 61000-4-2	
Electromagnetic emission	Class B conforming to IEC 55011	
Customizable	No	

## Ordering and shipping details

Category	22467 - PUSHBUTTONS,22MM(PLASTIC) NEW
Discount Schedule	CS2
GTIN	00785901965572
Nbr. of units in pkg.	1
Package weight(Lbs)	0.140000000000001
Returnability	N
Country of origin	FR

## Offer Sustainability

California proposition 65	WARNING: This product can expose you to chemicals including:			
Substance 1	Lead and lead compounds, which is known to the State of California to cause cancer and birth defects or other reproductive harm.			
More information	For more information go to www.p65warnings.ca.gov			

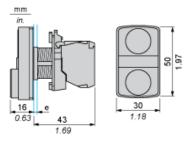
### Contractual warranty

Warranty period	18 months	
Warranty period	10 monuis	

# Product data sheet Dimensions Drawings

## XB5AW73731B5

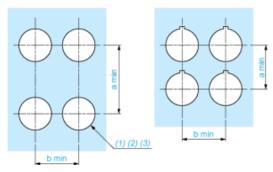
### **Dimensions**



e: clamping thickness: 1 to 6 mm / 0.04 to 0.24 in.

### Panel Cut-out for Pushbuttons, Switches and Pilot Lights (Finished Holes, Ready for Installation)

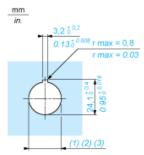
Connection by Screw Clamp Terminals or Plug-in Connectors or on Printed Circuit Board



- Diameter on finished panel or support
- (2) For selector switches and Emergency stop buttons, use of an anti-rotation plate type ZB5AZ902 is recommended.
   (3) Ø22.5 mm recommended (Ø22.3 0 +0.4) / Ø0.89 in. recommended (Ø0.88 in. 0 +0.016)

Connections	a in mm	a in in.	b in mm	b in in.
By screw clamp terminals or plug-in connector	40	1.57	30	1.18
By Faston connectors	45	1.77	32	1.26
On printed circuit board	30	1.18	30	1.18

### **Detail of Lug Recess**



- Diameter on finished panel or support
- For selector switches and Emergency stop buttons, use of an anti-rotation plate type ZB5AZ902 is recommended.
- Ø22.5 mm recommended (Ø22.3  $_0$  <sup>+0.4</sup>) / Ø0.89 in. recommended (Ø0.88 in.  $_0$  <sup>+0.016</sup>)

# **Mouser Electronics**

**Authorized Distributor** 

Click to View Pricing, Inventory, Delivery & Lifecycle Information:

Schneider Electric: XB5AW73731B5