# XB5AW34G5

# red flush complete illum pushbutton Ø22 spring return 1NO+1NC 110...120V

Product availability: Stock - Normally stocked in distribution facility



Main				
Range of product	Harmony XB5			
Product or component type	Illuminated push-button			
Device short name	XB5			
Bezel material	Dark grey plastic			
Fixing collar material	Plastic			
Head type	Standard			
Mounting diameter	0.87 in (22 mm)			
Sale per indivisible quantity	1			
Shape of signaling unit head	Round			
Type of operator	Spring return			
Operator profile	Red flush unmarked			
Operator additional in- formation	With plain lens			
Contacts type and composition	1 NO + 1 NC			
Contact operation	Slow-break			
Connections - terminals	Screw clamp terminals: <= 2 x 1.5 mm² with cable end conforming to EN/IEC 60947-1 Screw clamp terminals: 1 x 0.222 x 2.5 mm² without cable end conforming to EN/IEC 60947-1			
Light source	Protected LED			
Bulb base	Integral LED			
[Us] rated supply volt- age	110120 V AC, 50/60 Hz			

### Complementary

Complementary				
Height	1.65 in (42 mm)			
Width	1.18 in (30 mm)			
Depth	2.24 in (57 mm)			
Terminals description ISO n°1	(21-22)NC (13-14)NO			
Product weight	0.12 lb(US) (0.056 kg)			
Resistance to high pressure washer	1015.26 psi (7000000 Pa) at 131 °F (55 °C),distance: 0.1 m			
Contacts usage	Standard contacts			
Positive opening	With positive opening conforming to EN/IEC 60947-5-1 appendix K			
Operating travel	0.06 in (1.5 mm) (NC changing electrical state) 0.1 in (2.6 mm) (NO changing electrical state) 0.17 in (4.3 mm) (total travel)			
Operating force	3.5 N (NC changing electrical state) 3.8 N			
Mechanical durability	10000000 cycles			
Tightening torque	7.0810.62 lbf.in (0.81.2 N.m) conforming to EN 60947-1			
Shape of screw head	Cross head compatible with Philips no 1 screwdriver Cross head compatible with pozidriv No 1 screwdriver Slotted head compatible with flat $\emptyset$ 4 mm screwdriver Slotted head compatible with flat $\emptyset$ 5.5 mm screwdriver			
Contacts material	Silver alloy (Ag/Ni)			
Short-circuit protection	10 A cartridge fuse type gG conforming to EN/IEC 60947-5-1			

[lth] conventional free air thermal current	10 A conforming to EN/IEC 60947-5-1			
[Ui] rated insulation voltage	600 V (degree of pollution: 3) conforming to EN/IEC 60947-1			
[Uimp] rated impulse withstand voltage	6 kV conforming to EN/IEC 60947-1			
[le] rated operational current	3 A at 240 V, AC-15, A600 conforming to EN/IEC 60947-5-1 6 A at 120 V, AC-15, A600 conforming to EN/IEC 60947-5-1 0.1 A at 600 V, DC-13, Q600 conforming to EN/IEC 60947-5-1 0.27 A at 250 V, DC-13, Q600 conforming to EN/IEC 60947-5-1 0.55 A at 125 V, DC-13, Q600 conforming to EN/IEC 60947-5-1 1.2 A at 600 V, AC-15, A600 conforming to EN/IEC 60947-5-1			
Electrical durability	1000000 cycles, AC-15, 2 A at 230 V, operating rate: <= 3600 cyc/h, load factor: 0.5 conforming to EN/IEC 60947-5-1 appendix C 1000000 cycles, AC-15, 3 A at 120 V, operating rate: <= 3600 cyc/h, load factor: 0.5 conforming to EN/IEC 60947-5-1 appendix C 1000000 cycles, AC-15, 4 A at 24 V, operating rate: <= 3600 cyc/h, load factor: 0.5 conforming to EN/IEC 60947-5-1 appendix C 1000000 cycles, DC-13, 0.2 A at 110 V, operating rate: <= 3600 cyc/h, load factor: 0.5 conforming to EN/IEC 60947-5-1 appendix C 1000000 cycles, DC-13, 0.5 A at 24 V, operating rate: <= 3600 cyc/h, load factor 0.5 conforming to EN/IEC 60947-5-1 appendix C			
Electrical reliability	$\Lambda$ < 10exp(-6) at 5 V, 1 mA in clean environment conforming to EN/IEC 60947-5-4 $\Lambda$ < 10exp(-8) at 17 V, 5 mA in clean environment conforming to EN/IEC 60947-5-4			
Signalling type	Steady			
Supply voltage limits	100132 V AC			
Current consumption	14 mA			
Service life	100000 h at rated voltage and 25 °C			
Surge withstand	1 kV conforming to IEC 61000-4-5			
Device presentation	Complete product			

### Environment

Protective treatment	TH			
Ambient air temperature for storage	-40158 °F (-4070 °C)			
Ambient air temperature for operation	-40158 °F (-4070 °C)			
Overvoltage category	Class II conforming to IEC 60536			
IP degree of protection	IP69 IP67 IP66 conforming to IEC 60529 IP69K			
NEMA degree of protection	NEMA 13 NEMA 4X			
IK degree of protection	IK05 conforming to IEC 50102			
Standards	UL 508 EN/IEC 60947-5-4 CSA C22.2 No 14 JIS C 4520 EN/IEC 60947-1 EN/IEC 60947-5-1			
Product certifications	CSA LROS (Lloyds register of shipping) BV DNV RINA UL listed GL			
Vibration resistance	5 gn (f = 2500 Hz) conforming to IEC 60068-2-6			
Shock resistance	30 gn (duration = 18 ms) half sine wave acceleration conforming to IEC 60068-2-27 50 gn (duration = 11 ms) half sine wave acceleration conforming to IEC 60068-2-27			
Resistance to fast transients	2 kV conforming to IEC 61000-4-4			
Resistance to electromagnetic fields	9.14 V/yd (10 V/m) conforming to IEC 61000-4-3			
Resistance to electrostatic discharge	6 kV on contact (on metal parts) conforming to IEC 61000-4-2 8 kV in free air (in insulating parts) conforming to IEC 61000-4-2			
Electromagnetic emission	Class B conforming to IEC 55011			

## Ordering and shipping details

Category	22467 - PUSHBUTTONS,22MM(PLASTIC) NEW	
Discount Schedule	CS2	
GTIN	00785901384571	
Nbr. of units in pkg.	1	
Package weight(Lbs)	0.12	
Returnability	Υ	
Country of origin	FR	

## Offer Sustainability

California proposition 65	WARNING: This product can expose you to chemicals including:
Substance 1	Lead and lead compounds, which is known to the State of California to cause cancer and birth defects or other reproductive harm.
More information	For more information go to www.p65warnings.ca.gov

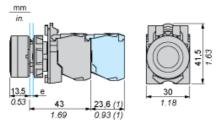
## Contractual warranty

Warranty period	18 months
-----------------	-----------

# Product data sheet Dimensions Drawings

# XB5AW34G5

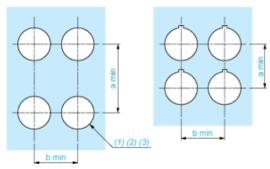
### **Dimensions**



- e: clamping thickness: 1 to 6 mm / 0.04 to 0.24 in.
- (1) Additional row of contacts or double contact.

#### Panel Cut-out for Pushbuttons, Switches and Pilot Lights (Finished Holes, Ready for Installation)

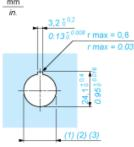
Connection by Screw Clamp Terminals or Plug-in Connectors or on Printed Circuit Board



- Diameter on finished panel or support
- (2) For selector switches and Emergency stop buttons, use of an anti-rotation plate type ZB5AZ902 is recommended.
   (3) Ø22.5 mm recommended (Ø22.3 0 +0.4) / Ø0.89 in. recommended (Ø0.88 in. 0 +0.016)

Connections	a in mm	a in in.	b in mm	b in in.
By screw clamp terminals or plug-in connector	40	1.57	30	1.18
By Faston connectors	45	1.77	32	1.26
On printed circuit board	30	1.18	30	1.18

#### **Detail of Lug Recess**



- Diameter on finished panel or support
- For selector switches and Emergency stop buttons, use of an anti-rotation plate type ZB5AZ902 is recommended.
- Ø22.5 mm recommended (Ø22.3  $_0$  <sup>+0.4</sup>) / Ø0.89 in. recommended (Ø0.88 in.  $_0$  <sup>+0.016</sup>)

# **Mouser Electronics**

**Authorized Distributor** 

Click to View Pricing, Inventory, Delivery & Lifecycle Information:

Schneider Electric: XB5AW34G5