XB5AVM6

blue complete pilot light \tilde{A} 22 plain lens with integral LED 230...240V

Product availability: Non-Stock - Not normally stocked in distribution facility



Main	
Range of product	Harmony XB5
Product or component type	Complete pilot light
Device short name	XB5
Bezel material	Dark grey plastic
Fixing collar material	Plastic
Head type	Standard
Mounting diameter	0.87 in (22 mm)
Sale per indivisible quantity	1
Shape of signaling unit head	Round
Cap/operator or lens colour	Blue
Operator additional information	With plain lens
Light source	Protected LED
Bulb base	Integral LED
Light source colour	Blue

230...240 V AC, 50/60 Hz

Complete product

Complementary

Complementary				
Height	1.65 in (42 mm)			
Width	1.18 in (30 mm)			
Depth	2.13 in (54 mm)			
Terminals description ISO n°1	(X1-X2)PL			
Product weight	0.08 lb(US) (0.038 kg)			
Resistance to high pressure washer	1015.26 psi (7000000 Pa) at 131 °F (55 °C),distance: 0.1 m			
Connections - terminals	Screw clamp terminals 1 x 0.222 x 2.5 mm² without cable end EN/IEC 60947-1 Screw clamp terminals <= 2 x 1.5 mm² with cable end EN/IEC 60947-1			
[Ui] rated insulation voltage	250 V (degree of pollution: 3) conforming to EN 60947-1			
[Uimp] rated impulse withstand voltage	4 kV conforming to EN 60947-1			
Signalling type	Steady			
Supply voltage limits	195264 V AC			
Current consumption	14 mA			
Service life	100000 h at rated voltage and 25 °C			
Surge withstand	1 kV conforming to IEC 61000-4-5			

[Us] rated supply volt-

Device presentation

Environment

Protective treatment	TH	
Ambient air temperature for storage	-40158 °F (-4070 °C)	
Ambient air temperature for operation	-40158 °F (-4070 °C)	
Overvoltage category	Class II conforming to IEC 60536	
IP degree of protection	IP69 conforming to IEC 60529 IP69K conforming to ISO 20653 IP66 conforming to IEC 60529 IP67 conforming to IEC 60529	

NEMA degree of protection	NEMA 13			
	NEMA 4X			
IK degree of protection	IK05 conforming to IEC 50102			
Standards	EN/IEC 60947-1			
	EN/IEC 60947-5-1			
	EN/IEC 60947-5-4			
	JIS C 4520			
	UL 508			
	CSA C22.2 No 14			
Product certifications	CSA			
	UL listed			
Vibration resistance	5 gn (f = 12500 Hz) conforming to IEC 60068-2-6			
Shock resistance	50 gn (duration = 18 ms) half sine wave acceleration conforming to IEC			
	60068-2-27			
	30 gn (duration = 11 ms) half sine wave acceleration conforming to IEC 60068-2-27			
Resistance to fast transients	2 kV conforming to IEC 61000-4-4			
Resistance to electromagnetic fields	9.14 V/yd (10 V/m) conforming to IEC 61000-4-3			
Electromagnetic compatibility	Electrostatic discharge 8 kV in free air (in insulating parts) IEC 61000-4-2			
	Electrostatic discharge 6 kV on contact (on metal parts) IEC 61000-4-2			
	Electromagnetic emission class B IEC 55011			
Resistance to electrostatic discharge	6 kV on contact (on metal parts) conforming to IEC 61000-4-2			
-	8 kV in free air (in insulating parts) conforming to IEC 61000-4-2			
Electromagnetic emission	Class B conforming to IEC 55011			

Ordering and shipping details

Category	22467 - PUSHBUTTONS,22MM(PLASTIC) NEW		
Discount Schedule	CS2		
GTIN	00785901493662		
Nbr. of units in pkg.	1		
Package weight(Lbs)	0.1000000000000001		
Returnability	N		
Country of origin	FR		

Offer Sustainability

California proposition 65	WARNING: This product can expose you to chemicals including:
Substance 1	Lead and lead compounds, which is known to the State of California to cause cancer and birth defects or other reproductive harm.
More information	For more information go to www.p65warnings.ca.gov

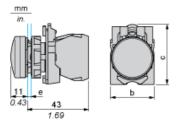
Contractual warranty

Warranty period	18 months

Product data sheet **Dimensions Drawings**

XB5AVM6

Dimensions

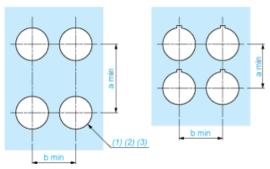


- clamping thickness: 1 to 6 mm / 0.04 to 0.24 in. 30 mm / 1.18 in. 41.5 mm / 1.63 in.
- b:

XB5AVM6

Panel Cut-out for Pushbuttons, Switches and Pilot Lights (Finished Holes, Ready for Installation)

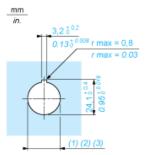
Connection by Screw Clamp Terminals or Plug-in Connectors or on Printed Circuit Board



- Diameter on finished panel or support
- For selector switches and Emergency stop buttons, use of an anti-rotation plate type ZB5AZ902 is recommended. Ø22.5 mm recommended (Ø22.3 $_0$ $^{+0.4}$) / Ø0.89 in. recommended (Ø0.88 in. $_0$ $^{+0.016}$)

Connections	a in mm	a in in.	b in mm	b in in.
By screw clamp terminals or plug-in connector	40	1.57	30	1.18
By Faston connectors	45	1.77	32	1.26
On printed circuit board	30	1.18	30	1.18

Detail of Lug Recess



- (1) Diameter on finished panel or support
- For selector switches and Emergency stop buttons, use of an anti-rotation plate type ZB5AZ902 is recommended.
- Ø22.5 mm recommended (Ø22.3 $_0$ ^{+0.4}) / Ø0.89 in. recommended (Ø0.88 in. $_0$ ^{+0.016})

Mouser Electronics

Authorized Distributor

Click to View Pricing, Inventory, Delivery & Lifecycle Information:

Schneider Electric: XB5AVM6