Product availability: Stock - Normally stocked in distribution facility



Main Harmony XB5 Range of product Product or component Complete pilot light Device short name XB5 Bezel material Dark grey plastic Fixing collar material Plastic Head type Standard Mounting diameter 0.87 in (22 mm) Sale per indivisible quantity Shape of signaling unit Round Cap/operator or lens Blue colour Operator additional in-With plain lens

Protected LED Integral LED

110...120 V AC, 50/60 Hz

Complete product

Blue

Complementary

Complementary				
Height	1.65 in (42 mm)			
Width	1.18 in (30 mm)			
Depth	2.13 in (54 mm)			
Terminals description ISO n°1	(X1-X2)PL			
Product weight	0.08 lb(US) (0.038 kg)			
Resistance to high pressure washer	1015.26 psi (7000000 Pa) at 131 °F (55 °C),distance: 0.1 m			
Connections - terminals	Screw clamp terminals 1 x 0.222 x 2.5 mm² without cable end EN/IEC 60947-1 Screw clamp terminals <= 2 x 1.5 mm² with cable end EN/IEC 60947-1			
[Ui] rated insulation voltage	250 V (degree of pollution: 3) conforming to EN 60947-1			
[Uimp] rated impulse withstand voltage	4 kV conforming to EN 60947-1			
Signalling type	Steady			
Supply voltage limits	100132 V AC			
Current consumption	14 mA			
Service life	100000 h at rated voltage and 25 °C			
Surge withstand	1 kV conforming to IEC 61000-4-5			

formation Light source

Bulb base

Light source colour
[Us] rated supply volt-

Device presentation

Environment

Protective treatment	TH			
Ambient air temperature for storage	-40158 °F (-4070 °C)			
Ambient air temperature for operation	-40158 °F (-4070 °C)			
Overvoltage category	Class II conforming to IEC 60536			
IP degree of protection	IP69 conforming to IEC 60529 IP69K conforming to ISO 20653 IP66 conforming to IEC 60529 IP67 conforming to IEC 60529			

NEMA degree of protection	NEMA 13				
	NEMA 4X				
IK degree of protection	IK05 conforming to IEC 50102				
Standards	EN/IEC 60947-1				
	EN/IEC 60947-5-4				
	JIS C 4520				
	EN/IEC 60947-5-1				
	CSA C22.2 No 14				
	UL 508				
Product certifications	CSA				
	UL listed				
Vibration resistance	5 gn (f = 12500 Hz) conforming to IEC 60068-2-6				
Shock resistance	50 gn (duration = 18 ms) half sine wave acceleration conforming to IEC				
	60068-2-27				
	30 gn (duration = 11 ms) half sine wave acceleration conforming to IEC				
	60068-2-27				
Resistance to fast transients	2 kV conforming to IEC 61000-4-4				
Resistance to electromagnetic fields	9.14 V/yd (10 V/m) conforming to IEC 61000-4-3				
Electromagnetic compatibility	Electrostatic discharge 8 kV in free air (in insulating parts) IEC 61000-4-2				
	Electrostatic discharge 6 kV on contact (on metal parts) IEC 61000-4-2				
	Electromagnetic emission class B IEC 55011				
Resistance to electrostatic discharge	6 kV on contact (on metal parts) conforming to IEC 61000-4-2				
-	8 kV in free air (in insulating parts) conforming to IEC 61000-4-2				
Electromagnetic emission	Class B conforming to IEC 55011				
	Class B conforming to IEC 55011				
Ordering and shipping details					
	<u> </u>				

Category	22467 - PUSHBUTTONS,22MM(PLASTIC) NEW			
Discount Schedule	CS2			
GTIN	00785901384083			
Nbr. of units in pkg.	1			
Package weight(Lbs)	7.00000000000007E-2			
Returnability	Υ			
Country of origin	FR			

Offer Sustainability

California proposition 65	WARNING: This product can expose you to chemicals including:
Substance 1	Lead and lead compounds, which is known to the State of California to cause cancer and birth defects or other reproductive harm.
More information	For more information go to www.p65warnings.ca.gov

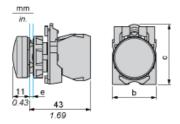
Contractual warranty

Warranty period	18 months

Product data sheet **Dimensions Drawings**

XB5AVG6

Dimensions

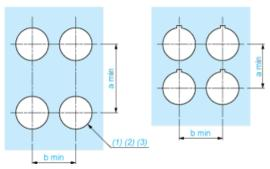


- clamping thickness: 1 to 6 mm / 0.04 to 0.24 in. 30 mm / 1.18 in. 41.5 mm / 1.63 in.
- b:

XB5AVG6

Panel Cut-out for Pushbuttons, Switches and Pilot Lights (Finished Holes, Ready for Installation)

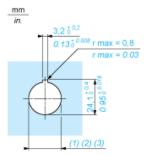
Connection by Screw Clamp Terminals or Plug-in Connectors or on Printed Circuit Board



- Diameter on finished panel or support
- For selector switches and Emergency stop buttons, use of an anti-rotation plate type ZB5AZ902 is recommended. Ø22.5 mm recommended (Ø22.3 $_0$ $^{+0.4}$) / Ø0.89 in. recommended (Ø0.88 in. $_0$ $^{+0.016}$)

Connections	a in mm	a in in.	b in mm	b in in.
By screw clamp terminals or plug-in connector	40	1.57	30	1.18
By Faston connectors	45	1.77	32	1.26
On printed circuit board	30	1.18	30	1.18

Detail of Lug Recess



- (1) Diameter on finished panel or support
- For selector switches and Emergency stop buttons, use of an anti-rotation plate type ZB5AZ902 is recommended.
- Ø22.5 mm recommended (Ø22.3 $_0$ ^{+0.4}) / Ø0.89 in. recommended (Ø0.88 in. $_0$ ^{+0.016})

Mouser Electronics

Authorized Distributor

Click to View Pricing, Inventory, Delivery & Lifecycle Information:

Schneider Electric: XB5AVG6