### Product data sheet Characteristics

### XB5AS9442 red Ø40 Emergency stop, switching off pushbutton Ø22 latching key release 1NC

Green Premium"



Product availability:	Non-Stock - Not normally stocked in a	distribution facility

### Main

Main		
Range of product	Harmony XB5	
Product or component type	Complete emergency switching off push-button Emergency stop push-button	
Device short name	XB5	
Bezel material	Plastic	
Fixing collar material	Plastic	
Head type	Standard	
Mounting diameter	0.87 in (22 mm)	
Sale per indivisible quantity	1	
Shape of signaling unit head	Round	
Type of operator	Trigger action and mechanical latching	
Reset	Key release	
Operator profile	Red mushroom Ø 40 mm unmarked	
Type of keylock	Ronis 455	
Key withdrawal position	Center	
Contacts type and composition	1 NC	
Contact operation	Slow-break	
Connections - terminals	Screw clamp terminals: <= 2 x 1.5 mm <sup>2</sup> with cable end conforming to EN 60947-1 Screw clamp terminals: >= 1 x 0.22 mm <sup>2</sup> without ca- ble end conforming to EN 60947-1	

#### Complementary

ounpichicitary	
Height	1.69 in (43 mm)
Width	1.57 in (40 mm)
Depth	3.94 in (100 mm)
Terminals description ISO n°1	(11-12)NC
Product weight	0.17 lb(US) (0.075 kg)
Resistance to high pressure washer	1015.26 psi (7000000 Pa) at 131 °F (55 °C),distance: 0.1 m
Contacts usage	Standard contacts
Positive opening	With positive opening conforming to EN/IEC 60947-5-1 appendix K
Operating travel	0.06 in (1.5 mm) (NC changing electrical state) 0.17 in (4.3 mm) (total travel)
Mechanical durability	300000 cycles
Tightening torque	7.0810.62 lbf.in (0.81.2 N.m) conforming to EN 60947-1
Shape of screw head	Cross head compatible with Philips no 1 screwdriver Cross head compatible with pozidriv No 1 screwdriver Slotted head compatible with flat Ø 4 mm screwdriver Slotted head compatible with flat Ø 5.5 mm screwdriver
Contacts material	Silver alloy (Ag/Ni)
Short-circuit protection	10 A cartridge fuse type gG conforming to EN/IEC 60947-5-1
[Ith] conventional free air thermal current	10 A conforming to EN/IEC 60947-5-1
[Ui] rated insulation voltage	600 V (degree of pollution: 3) conforming to EN 60947-1
[Uimp] rated impulse withstand voltage	6 kV conforming to EN 60947-1



[le] rated operational current	3 A at 240 V, AC-15, A600 conforming to EN/IEC 60947-5-1 6 A at 120 V, AC-15, A600 conforming to EN/IEC 60947-5-1 0.1 A at 600 V, DC-13, Q600 conforming to EN/IEC 60947-5-1 0.27 A at 250 V, DC-13, Q600 conforming to EN/IEC 60947-5-1 0.55 A at 125 V, DC-13, Q600 conforming to EN/IEC 60947-5-1 1.2 A at 600 V, AC-15, A600 conforming to EN/IEC 60947-5-1
Electrical durability	1000000 cycles, AC-15, 2 A at 230 V, operating rate: <= 3600 cyc/h, load factor: 0.5 conforming to EN/IEC 60947-5-1 appendix C 1000000 cycles, AC-15, 3 A at 120 V, operating rate: <= 3600 cyc/h, load factor: 0.5 conforming to EN/IEC 60947-5-1 appendix C 1000000 cycles, AC-15, 4 A at 24 V, operating rate: <= 3600 cyc/h, load factor: 0.5 conforming to EN/IEC 60947-5-1 appendix C 1000000 cycles, DC-13, 0.2 A at 110 V, operating rate: <= 3600 cyc/h, load fac- tor: 0.5 conforming to EN/IEC 60947-5-1 appendix C 1000000 cycles, DC-13, 0.5 A at 24 V, operating rate: <= 3600 cyc/h, load fac- tor: 0.5 conforming to EN/IEC 60947-5-1 appendix C 1000000 cycles, DC-13, 0.5 A at 24 V, operating rate: <= 3600 cyc/h, load factor: 0.5 conforming to EN/IEC 60947-5-1 appendix C
Electrical reliability	$\Lambda$ < 10exp(-6) at 5 V, 1 mA in clean environment conforming to EN/IEC 60947-5-4 $\Lambda$ < 10exp(-8) at 17 V, 5 mA in clean environment conforming to EN/IEC 60947-5-4

### Environment

Protective treatment	ТН		
Ambient air temperature for storage	-40158 °F (-4070 °C)		
Ambient air temperature for operation	-40158 °F (-4070 °C)		
Overvoltage category	Class II conforming to IEC 60536		
IP degree of protection	IP69 IP67 IP66 conforming to IEC 60529 IP69K		
NEMA degree of protection	NEMA 13 NEMA 4X		
IK degree of protection	IK03 conforming to IEC 50102		
Standards	EN/IEC 60947-5-5 UL 508 EN/ISO 13850 JIS C 4520 EN/IEC 60204-1 EN/IEC 60947-1 CSA C22.2 No 14 EN/IEC 60947-5-4 EN/IEC 60947-5-1 IEC 60364-5-53		
Product certifications	RINA UL listed LROS (Lloyds register of shipping) GL BV CSA DNV		
Vibration resistance	5 gn 2500 Hz IEC 60068-2-6		
Shock resistance	30 gn (duration = 18 ms) half sine wave acceleration conforming to IEC 60068-2-27 50 gn (duration = 11 ms) half sine wave acceleration conforming to IEC 60068-2-27		

### Ordering and shipping details

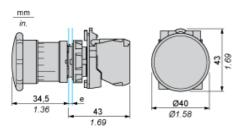
22467 - PUSHBUTTONS,22MM(PLASTIC) NEW		
CS2		
00785901949510		
1		
0.200000000000001		
Ν		
CZ		

#### Offer Sustainability Sustainable offer status Green Premium product Compliant - since 0627 - Schneider Electric declaration of conformity RoHS (date code: YYWW) der Electric declaration of conformity REACh Reference not containing SVHC above the threshold Product environmental profile Available Product end of life instructions Available California proposition 65 WARNING: This product can expose you to chemicals including: Lead and lead compounds, which is known to the State of California to cause can----- Substance 1 cer and birth defects or other reproductive harm. Di-isodecyl phthalate (DIDP), which is known to the State of California to cause ---- Substance 2 birth defects or other reproductive harm. ---- More information For more information go to www.p65warnings.ca.gov

Product data sheet Dimensions Drawings

## XB5AS9442

### Dimensions

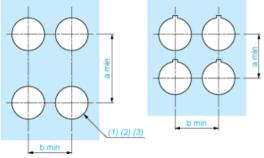


e: clamping thickness: 1 to 6 mm / 0.04 to 0.24 in.

# XB5AS9442

### Panel Cut-out for Pushbuttons, Switches and Pilot Lights (Finished Holes, Ready for Installation)

Connection by Screw Clamp Terminals or Plug-in Connectors or on Printed Circuit Board

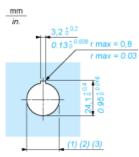


Diameter on finished panel or support (1)

- For selector switches and Emergency stop buttons, use of an anti-rotation plate type ZB5AZ902 is recommended. Ø22.5 mm recommended (Ø22.3  $_0^{+0.4}$ ) / Ø0.89 in. recommended (Ø0.88 in.  $_0^{+0.016}$ ) (2)
- (3)

Connections	a in mm	a in in.	b in mm	b in in.
By screw clamp terminals or plug-in connector	40	1.57	30	1.18
By Faston connectors	45	1.77	32	1.26
On printed circuit board	30	1.18	30	1.18

#### **Detail of Lug Recess**



(1) Diameter on finished panel or support

- For selector switches and Emergency stop buttons, use of an anti-rotation plate type ZB5AZ902 is recommended. (2)
- (3) Ø22.5 mm recommended (Ø22.3  $_{0}^{+0.4}$ ) / Ø0.89 in. recommended (Ø0.88 in.  $_{0}^{+0.016}$ )

# **Mouser Electronics**

Authorized Distributor

Click to View Pricing, Inventory, Delivery & Lifecycle Information:

Schneider Electric: XB5AS9442