## Product data sheet Characteristics

## XB5AA86102 blue flush reset pushbutton Ø22 marked R for 17...120 mm actuation distance

Product availability: Stock - Normally stocked in distribution facility



Main	
Range of product	Harmony XB5
Product or component type	Complete manual overload reset push-button
Device short name	XB5
Bezel material	Plastic
Fixing collar material	Plastic
Head type	Standard
Mounting diameter	0.87 in (22 mm)
Shape of signaling unit head	Round
Operator profile	Blue flush, white R
Activating distance	0.674.72 in (17120 mm)

### Complementary

Complementary	
Height	1.14 in (29 mm)
Width	1.14 in (29 mm)
Depth	4.72 in (120 mm)
Product weight	0.06 lb(US) (0.027 kg)
Resistance to high pressure washer	1015.26 psi (7000000 Pa) at 131 °F (55 °C),distance: 0.1 m
Operating travel	0.39 in (10 mm)
Customizable	No

### Environment

Littlion		
Protective treatment	ТН	
Ambient air temperature for storage	-40158 °F (-4070 °C)	
Ambient air temperature for operation	-40158 °F (-4070 °C)	
Electrical shock protection class	Class II conforming to IEC 60536	
IP degree of protection	IP66 conforming to IEC 60529	
NEMA degree of protection	NEMA 4X	
IK degree of protection	IK03 conforming to IEC 50102	
Standards	EN/IEC 60947-1	
Product certifications	UL listed	

### Ordering and shipping details

Category	22467 - PUSHBUTTONS,22MM(PLASTIC) NEW		
Discount Schedule	CS2		
GTIN	00785901383611		
Nbr. of units in pkg.	1		
Package weight(Lbs)	5.99999999999998E-2		
Returnability	Y		
Country of origin	FR		



Offer Sustainability	
California proposition 65 WARNING: This product can expose you to chemicals includin	
Substance 1	Nickel compounds, which is known to the State of California to cause cancer, and
Substance 2	Di-isodecyl phthalate (DIDP), which is known to the State of California to cause birth defects or other reproductive harm.
More information	For more information go to www.p65warnings.ca.gov

### Contractual warranty

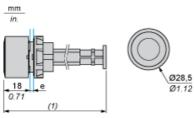
Warranty period

18 months

Product data sheet **Dimensions Drawings** 

# XB5AA86102

### Dimensions



clamping thickness: 1 to 6 mm / 0.04 to 0.24 in. e:

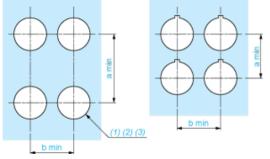
(1) Actuation distance: see table below

	Actuation distance in mm Actuation distance in in.	
XB5AA801	36 to 145	1.42 to 5.71
XB5AA802	145 to 255	5.71 to 10.04

# XB5AA86102

### Panel Cut-out for Pushbuttons, Switches and Pilot Lights (Finished Holes, Ready for Installation)

Connection by Screw Clamp Terminals or Plug-in Connectors or on Printed Circuit Board

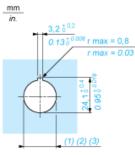


Diameter on finished panel or support (1)

- For selector switches and Emergency stop buttons, use of an anti-rotation plate type ZB5AZ902 is recommended.  $\emptyset$ 22.5 mm recommended ( $\emptyset$ 22.3  $_0^{+0.4}$ ) /  $\emptyset$ 0.89 in. recommended ( $\emptyset$ 0.88 in.  $_0^{+0.016}$ ) (2)
- (3)

Connections	a in mm	a in in.	b in mm	b in in.
By screw clamp terminals or plug-in connector	40	1.57	30	1.18
By Faston connectors	45	1.77	32	1.26
On printed circuit board	30	1.18	30	1.18

### **Detail of Lug Recess**



- (1) Diameter on finished panel or support
- For selector switches and Emergency stop buttons, use of an anti-rotation plate type ZB5AZ902 is recommended. (2)
- (3) Ø22.5 mm recommended (Ø22.3  $_{0}^{+0.4}$ ) / Ø0.89 in. recommended (Ø0.88 in.  $_{0}^{+0.016}$ )

# **Mouser Electronics**

Authorized Distributor

Click to View Pricing, Inventory, Delivery & Lifecycle Information:

Schneider Electric: XB5AA86102