

General Purpose Power Entry Module with Switch



- Rated currents up to 10 A
- High quality 2-pole rocker switch
- Optional reduced leakage current versions (A/B type)
- Complies with IEC/EN 60601-1

Snap-in versions (S type)

Good attenuation performance



Performance indicators							
Attenuation performance							
standard	ŀ	nigh	very high				
1							
Rated current [A	J						
0 4	8	12	16	2			
1		10					

Technical Specifications

Maximum continuous operating voltage	250 VAC, 50/60 Hz
Nominal operating voltage	230 VAC
Rated currents	1 to 10 A @ 40℃
Operating frequency	DC to 400 Hz
High potential test voltage	P -> PE 2000 VAC for 2 sec (Standard) P -> PE 2500 VAC for 2 sec (B-types) P -> N 760 VAC for 2 sec
Temperature range (operation and storage)	-25℃ to +85℃ (25/85/21) -25℃ to +85℃ (25/85/21)
Protection category	IP 40 according to IEC 60529
Flammability corresponding to	UL 94 V-2 or better
Design corresponding to	UL 60939-3, CSA Std C22.2 No. 8, IEC/EN 60939-3, GB/ T15287, GB/T15288
MTBF (Mil-HB-217F)	>616,000 h @ 40°C/230 V
Switch ratings	
Function	2-pole, dark not illuminated Marking I – 0
Electrical specifications	Inrush current 100 A 50,000 on-off operations for 10 A according to EN 610581-1
Europe (ENEC)	10 A (4 A), 250 VAC* 5E4
USA (UL)	20 A, 125 VAC 1 HP 250 VAC 2 HP

* Value in () relates to the inductive current charge: cos(phi) = 0.65



Features and Benefits

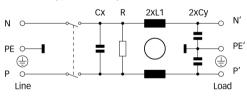
- Excellent conducted attenuation performance, based on chokes with high saturation resistance and good thermal behavior
- High quality 2-pole rocker switch for all-pole disconnection
- Faston terminals for easy assembly
- FN 9264 B versions comply with the requirements of 1MOP acc. to IEC/EN 60601-1 for creepage and clearance, leakage current and high potential testing
- As flange mount and snap-in types available

Typical Applications

- Portable electrical and electronic equipment
- EDP and office equipment
- Single-phase power supplies
- Switch-mode power supplies
- Test and measurement equipment
- Medical electrical devices (MD) and In-Vitro
- Diagnostic (IVD) medical devices

Typical electrical schematic

Standard types and B types



Filter Selection Table

Filter	Rated current	Leakage current*	Inductance**	Capacitance**		Capacitance**		Capacitance**		Capacitance** Resistance**		Weight
	@ 40°C (25°C)	@ 250 VAC/50 Hz	L	Cx Cy		R	connections					
		(@120 VAC/60Hz)										
							Π					
	[A]	[mA]	[mH]	[μF]	[nF]	[kΩ]		[g]				
FN 9264xx-1-06-y	1 (1.2)	0.31 (0.18)	5.15	0.1	2.2	1000	-06	55				
FN 9264xx-2-06-y	2 (2.3)	0.31 (0.18)	2.7	0.1	2.2	1000	-06	55				
FN 9264xx-3-06-y	3 (3.6)	0.31 (0.18)	2		2.2	1000	-06	55				
FN 9264xx-4-06-y	4 (4.6)	0.31 (0.18)	1	0.1	2.2	1000	-06	55				
FN 9264xx-6-06-y	6 (6.9)	0.31 (0.18)	0.3	0.1	2.2	1000	-06	55				
FN 9264xx-10-06-y	10 (11.5)	0.31 (0.18)	0.21	0.1	2.2	1000	-06	55				

* Leakage current under normal operating conditions (acc. to IEC60939-3). Note: if the neutral line is interrupted, worst case leakage could reach twice this level.

** Tolerances apply: Inductance: -30/+50%, Capacitance: ±20%, Resistance: ±10%

Product selector

FN 9264)	кх-уу-уу-у						
			Snap-in ra	nge for S version only			
	Blank:			Snap-in panel thickness range 1.0 to 2.5 mm			
30:			30:	Snap-in panel thickness range >2.5 to 3.5 mm			
	06: 1 to 10:		06:	Faston 6.3 x 0.8mm (spade/soldering)			
			1 to 10:	Rated current			
	Blank:		Blank:	Standard version			
			В:	Medical version (without Y2-capacitor, leakage current max 2 μ A*)			
		_ •	Blank:	Standard housing with mounting flanges			
			S:	Snap-in version, snappper on vertical side			

For example: FN 9264-1-06, FN 9264 B-6-06, FN 9264 SB-4-06-30

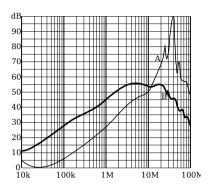
Typical Filter Attenuation

Per CISPR 17; A=50 Ω /50 Ω sym; B=50 Ω /50 Ω asym

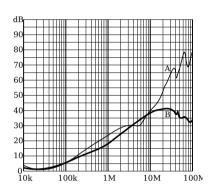
1 A Standard types

2 A Standard types

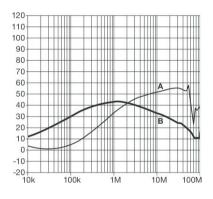
80



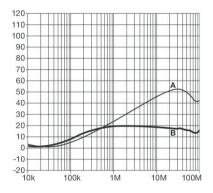
6 A Standard types



1 A B-types

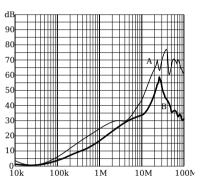


6 A B-types

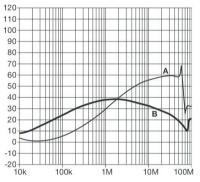


70 60 50 40 30 0 10k 100k 1M 10M 100N

10 A Standard types



10 A Standard types

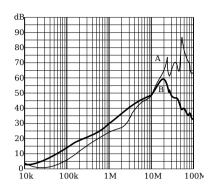


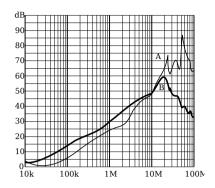
10 A B-types

120				TTTTT
110				
100				
90				
80				
70				
60				
50			A	
40			XIII - I	N.
30				
20				
10			В	
0				
-10				
-20				
104	1004	114	1014	1001

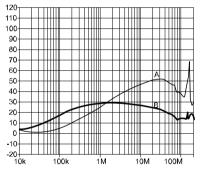
3 A Standard types



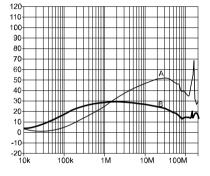




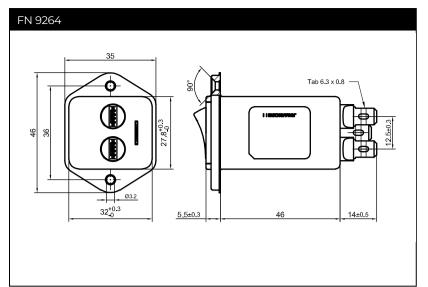
3 A B-types

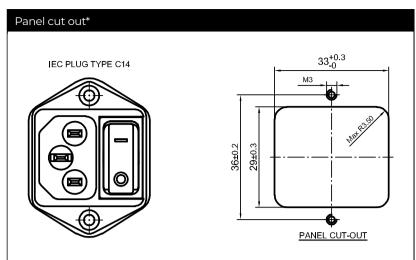


4 B types

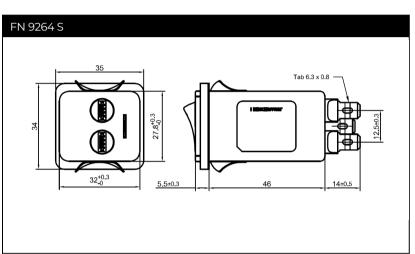


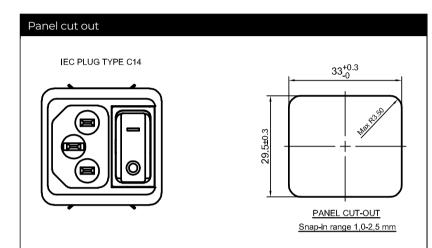
Mechanical Data

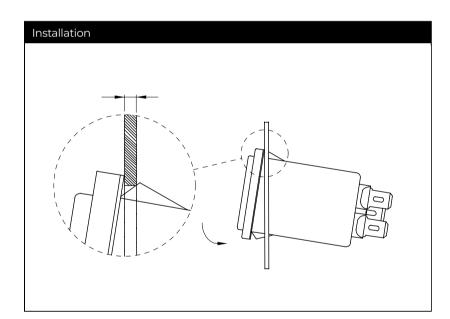




**Recommended torque for M3 (90° countersunk flat head) is 0.5 Nm







Accessories

IL 13P IEC C13 Rewireable Connectors with Locking System



The locking system has a tensile force of typical 300N. It is recommended to use it with flange mount filters. For details refer to our Application Note "Using IEC Lock Power Cords with IEC Inlets and Filters".

Schaffner power connector with IEC lock guard against accidental disconnection of all electrical appliances with an IEC inlet. No exchange or modification of the IEC inlet or IEC inlet filter system is needed. Easy retrofit .for all electronic equipments and devices

IL 13P IEC C13 Rewireable Angled Connectors with Locking System



- Protects appliances that are vulnerable to vibration
- Connector cannot be accidentally pulled or vibrated out of the inlet
- Space availability/constraints
- Different angles for ease of access
- Space saving
- Release locking mechanism
- Prevents accidental disconnection

Power Cord with angled Locking System C13



- Protects appliances that are vulnerable to vibration
- Connector cannot be accidentally pulled or vibrated out of the inlet
- Space availability/constraints
- Different angles for ease of access
- Space saving
- Release locking mechanism
- Prevents accidental disconnection

Headquarters, Global Innovation and Development

Switzerland

Schaffner Group Industrie Nord Nordstrasse 5 4542 Luterbach +41 32 681 66 26 info@schaffner.com

To find your local partner within Schaffner's global network <u>schaffner.com</u>

© 2025 Schaffner Group

The content of this document has been carefully checked and understood. However, neither Schaffner nor its subsidiaries assume any liability whatsoever for any errors or inaccuracies of this document and the consequences thereof. Published specifica-tionsw are subject to change without notice. Product suitability for any area of application must ultimately be determined by the customer. In all cases, products must never be operated outside their published specifications. Schaffner does not guarantee the availability of all published products. This disclaimer shall be governed by substantive Swiss law and resulting disputes shall be settled by the courts at the place of business of Schaffner Holding AG. Latest publications and a complete disclaimer can be downloa-ded from the Schaffner website. All trademarks recoanized.

Finland

Schaffner Oy Lohjanharjuntie 1109 08500 Lohja + 358 50 468 72 84 finlandsales@schaffner.com

France

Schaffner EMC S.A.S. 16-20 Rue Louis Rameau 95875 Bezons +33 1 34 34 30 60 francesales@schaffner.com

Germany

Schaffner Deutschland GmbH Ohiostr. 8 76149 Karlsruhe +49 721 56910 germanysales@schaffner.com

Italy

Schaffner EMC S.r.l. Via Ticino, 30 20900 Monza (MB) +39 335 120 44 32 italysales@schaffner.com

Japan

Schaffner EMC K.K. ISM Sangenjaya 7F 1-32-12 Kamiuma Setagaya-ku 154-0011 Tokyo +81 3 5712 3650 japansales@schaffner.com

Singapore

Schaffner EMC Pte Ltd. Blk 3015A Ubi Road 1 #05-09 Kampong Ubi Industrial Estate 408705 Singapore +65 63773283

singaporesales@schaffner.com

Sweden

Schaffner EMC AB Östermalmstrorg 1 114 42 Stockholm +46 8 5050 2425 swedensales@schaffner.com

Switzerland

Schaffner EMV AG Industrie Nord Nordstrasse 5 4542 Luterbach +41 32 681 66 26 switzerlandsales@schaffner.com

India

Schaffner India Pvt. Ltd Regus World Trade Centre WTC 22nd Floor Unit No 2238 Brigade Gateway Campus 26/1 Dr. Rajkumar Road Malleshwaram (W) 560055 Bangalore +91 8067935355 indiasales@schaffner.com

United Kingdom

Schaffner Ltd. Suite 1 Oakmede Place Terrace Road RG42 4JF Binfield +44 118 9770070 schaffner.uksales@te.com

United States

Schaffner EMC Inc. 52 Mayfield Avenue Edison, New Jersey +1 732 225 9533 usasales@schaffner.com

Mouser Electronics

Authorized Distributor

Click to View Pricing, Inventory, Delivery & Lifecycle Information:

Schaffner:

FN9264S1-10-06 FN9264S1-6-06