

RS101M THRU RS107M

SINGLE-PHASE GLASS PASSIVATED SILICON BRIDGE RECTIFIER

VOLTAGE RANGE 50 to 1000 Volts CURRENT 1.0 Ampere

FEATURES

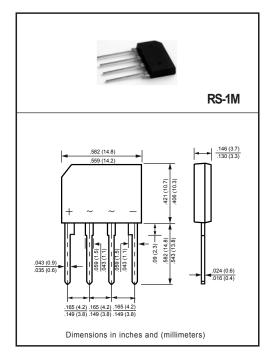
- * Low leakage
- * Low forward voltage
- * Low cost
- * Mounting position: Any

MECHANICAL DATA

* Epoxy: Device has UL flammability classification 94V-O

MAXIMUM RATINGS AND ELECTRICAL CHARACTERISTICS

Ratings at 25 °C ambient temperature unless otherwise specified. resistive or inductive load.



MAXIMUM RATINGS (@ TA=25 °C unless otherwise noted)

RATINGS	SYMBOL	RS101M	RS102M	RS103M	RS104M	RS105M	RS106M	RS107M	UNITS
Maximum Recurrent Peak Reverse Voltage	V_{RRM}	50	100	200	400	600	800	1000	Volts
Maximum RMS Voltage	V _{RMS}	35	70	140	280	420	560	700	Volts
Maximum DC Blocking Voltage	V _{DC}	50	100	200	400	600	800	1000	Volts
Maximum Average Forward Rectified Current at T _A = 50°C	I ₀	1.0						Amps	
Insulation voltage	Viso	3000					Volts		
Peak Forward Surge Current 8.3 ms single half sine-wave superimposed on rated load (JEDEC method)	I _{FSM}	I _{FSM} 30					Amps		
Current Squarad Time	I^2T	3.7					A ² /Sec		
Typical Thermal Resistance (Note 1)	$R_{\Theta JC}$	15							°C/W
Typical Thermal Nesistance (Note 1)	$R_{\Theta JA}$	50							
Operating and Storage Temperature Range	T _J , T _{STG}	G -55 to + 150						٥C	

ELECTRICAL CHARACTERISTICS (@T_A=25 $^{\circ}$ C unless otherwise noted)

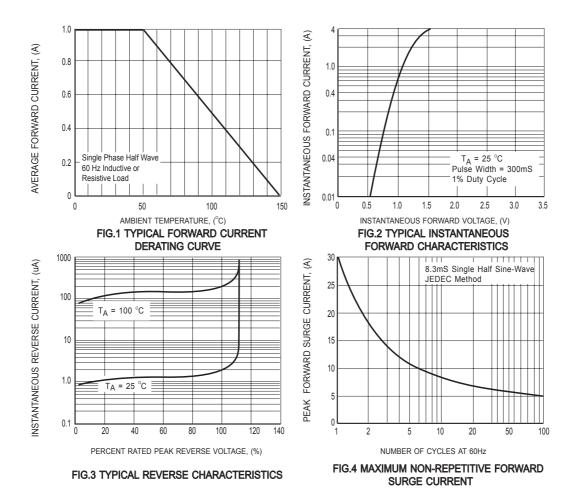
CHARACTERISTICS		SYMBOL	RS101M	RS102M	RS103M	RS104M	RS105M	RS106M	RS107M	UNITS
Maximum Instantaneous Forward Voltage at 1.0A DC		V _F	1.1							Volts
Maximum DC Reverse Current	@T _A = 25°C	- I _R	2.0							
at Rated DC Blocking Voltage	@T _A = 100°C		200						uAmps	

NOTES: 1. Thermal Resistance: Heat-sink case mounted or if PCB mounted. 2. "Fully ROHS compliant", "100% Sn plating (Pb-free)".

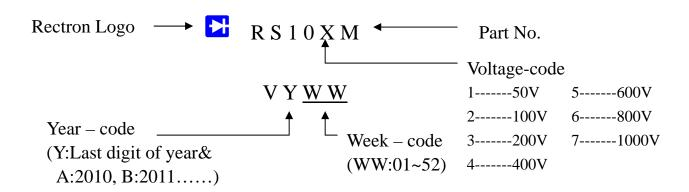
3. Available in Halogen-free epoxy by adding suffix -HF after the part nbr.

2016-12 REV:C

RATING AND CHARACTERISTICS CURVES (RS101M THRU RS107M)



Marking Description



PACKAGING OF DIODE AND BRIDGE RECTIFIERS

TUBE PACK

PACKAGE	PACKING CODE	EA PER BOX	INNER BOX SIZE (mm)	CARTON SIZE (mm)	EA PER CARTON	WEIGHT(Kg)
RS-1M	-C	1,350	540*118*118	560*259*144	2,700	12.03

DISCLAIMER NOTICE

Rectron Inc reserves the right to make changes without notice to any product specification herein, to make corrections, modifications, enhancements or other changes. Rectron Inc or anyone on its behalf assumes no responsibility or liability for any errors or inaccuracies. Data sheet specifications and its information contained are intended to provide a product description only. "Typical" parameters which may be included on RECTRON data sheets and/ or specifications can and do vary in different applications and actual performance may vary over time. Rectron Inc does not assume any liability arising out of the application or use of any product or circuit.

Rectron products are not designed, intended or authorized for use in medical, life-saving implant or other applications intended for life-sustaining or other related applications where a failure or malfunction of component or circuitry may directly or indirectly cause injury or threaten a life without expressed written approval of Rectron Inc. Customers using or selling Rectron components for use in such applications do so at their own risk and shall agree to fully indemnify Rectron Inc and its subsidiaries harmless against all claims, damages and expenditures.



Mouser Electronics

Authorized Distributor

Click to View Pricing, Inventory, Delivery & Lifecycle Information:

Rectron:

RS104M RS102M RS107M RS103M RS106M RS101M RS105M