# T1/CEPT/ISDN-PRI TRANSFORMERS Quad Port SMT Transformer Modules with IC Side Protection





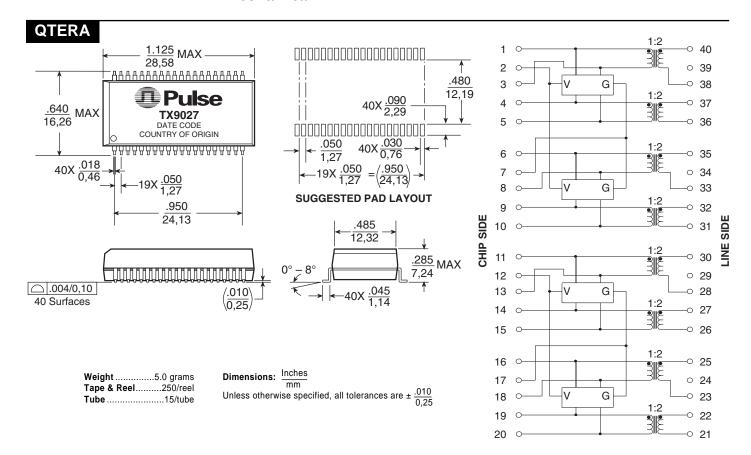
- Eight transformers in a low profile surface mount package
- Includes IC Side Protection Circuit on each channel to suppress low voltage transients
- Compatible with PMC-Sierra's PM 4329 HDLIU
- Low DCR
- Patented "Interlock Base" construction for high reliability
- Minimum Isolation voltage: 1500 Vrms

Electrical Specifications @ 25°C								
Part Number	Turns Ratio (Pri:Sec ±2%)		OCL Line Side (mH MIN)	<b>Cw/w</b> (pF MAX)	LL (µH MAX)	Package/ Schematic		
	TX	RX	(IIII IVIIIV)	(PF MAX)	(µ⊓ IVIAA)	Schematic		
EXTENDED TEMPERATURE RANGE MODEL - OPERATING TEMPERATURE -40°C TO +85°C								
TX9027	1:2	1:2	1.2	30	.5	QTERA		

NOTE: The crosstalk attenuation is typically 50 dB or better.

#### **Mechanical**

#### **Schematic**

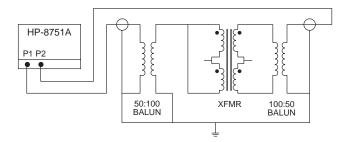


# T1/CEPT/ISDN-PRI TRANSFORMER Quad Port SMT Transformer Module with **IC Side Protection**

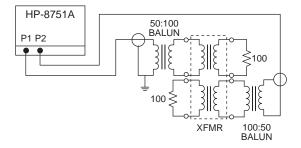


#### **Application Notes**

- Flammability Materials used in the products are recognized as UL94-VO approved. Products meet the requirements of IEC 695-2-2 (Needle Flame Test).
- Balance Characteristics The transformers meet the requirements for longitudinal balance of FCC part 68.
- Common Mode Rejection Ratio the CMRR for all transformers is better than 50 dB at 1 MHz. A typical test circuit is shown below.



Crosstalk Attenuation — In the dual packages, which contain transmit and receive transformers side by side, sufficient crosstalk attenuation is achieved by the inherent characteristics of the toroid cores as well as by their proper positioning. The crosstalk attenuation is typically 50 dB or better from 100  $\,$  kHz to 10 MHz. This result was established with the test circuit shown below.



Return Loss — ITU-T G.703 and European national regulatory documents specify minimum return loss levels. The transformers will allow these limits to be complied within the situations where they are applicable.

Frequency	50-100 kHz	100 kHz-2 MHz	2-3 MHz
Return Loss			
XMIT	9 dB	15 dB	11 dB
REC	12 dB	18 dB	14 dB

- Surge Voltage Capability All transformers and chokes meet surge voltage tests according to the most stringent regulatory documents when system designs include the proper voltage and current suppression devices.
- Isolation Voltage 100% of transformers are tested during production to the specified isolation voltage level.
- $\begin{array}{ll} \textbf{General Information} & -\text{The TX9027} \text{ is specifically designed for use in 1.544 Mbps (T1), 2.048 Mbps (CEPT) and ISDN Primary \\ \end{array}$ rate (PRI) interface applications. Use of the proper transformer allows the interface circuit to comply with ITU-T G.703 and other standards regarding pulse waveform, return loss, and balance.

#### For More Information:

**UNITED KINGDOM UNITED STATES FRANCE SINGAPORE** TAIWAN, R.O.C. **HONG KONG** (Northern Europe) (China/Hong Kong) (Worldwide) (Northern Asia) (Southern Europe) (Southern Asia) 12220 World Trade Drive 5 Huxley Road 9/F, Phase 2, Tai Sang Zone Industrielle 150 Kampong Ampat 3F-4, No. 81, Sec. 1 Surrey Research Park Shatin Warehouse Centre San Diego, CA 92128 F-39270 #07-01/02 HsinTai Wu Road U.S.A. Guildford, Surrey GU2 5RE Orgelet KA Centre Hsi-Chih, Taipei Hsien http://www.pulseeng.com United Kingdom Singapore 368324 Taiwan R.O.C. France TEL: 858 674 8100 TEL: 44 1483 401700 TEL: 33 3 84 35 04 04 TEL: 65 6287 8998 Tel: 886 2 2698 0228 FAX: 44 1483 401701 FAX: 886 2 2698 0948 FAX: 852 2776 1055 FAX: 858 674 8262 FAX: 33 3 84 25 46 41 FAX: 65 6280 0080

6 Wong Chuk Yeung Street Fotan, Shatin, Hong Kong TEL: 852 2788 6588

Performance warranty of products offered on this data sheet is limited to the parameters specified. Data is subject to change without notice. Other brand and product names mentioned herein may be products and/or registered trademarks of their respective owners

**DISTRIBUTOR** 

## **Mouser Electronics**

**Authorized Distributor** 

Click to View Pricing, Inventory, Delivery & Lifecycle Information:

### Pulse:

TX9027NL TX9027NLT