

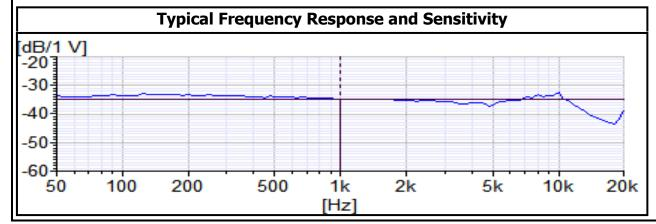
# POM-3535L-3-R Omni-Directional Microphone



3541 Stop Eight Road • Dayton, Ohio 45414

### **Product Overview**


- 6mm overall diameter and 3.5mm height with solder pads
- -35 dB sensitivity for picking up low level sound
- Wide 2 to 10 VDC operating voltage and 50-16,000 Hz frequency response
- >68 dB signal-to-noise ratio and 2.2 kOhm impedance
- Omni-directional polar pattern for great off-axis response
- Built-in 33 pf and 10 pf capacitors filter out GSM TDMA noise





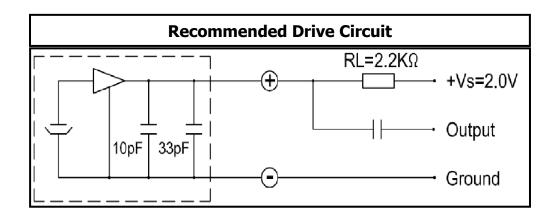







## POM-3535L-3-R Omni-Directional Microphone

Mechanical and Environment Testing			
Test Description	Test Condition		
High Temperature	70°C with random humidity for 200 hours		
Low Temperature	-25°C with random humidity for 200 hours		
Humidity	40°C with 90% relative humidity for 200 hours		
Vibration	3 mm movement for 3 minutes in each of 3 axis		
Drop Test	70 cm free fall onto 20 mm thick board, two directions		
Temperature Cycle Test	-10°C to 50°C, 5 cycles		



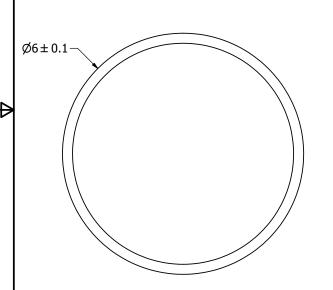


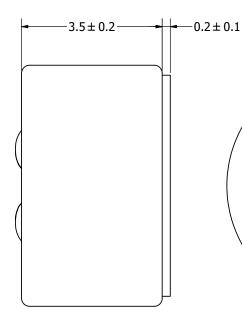
SPECIFICATIONS				
VALUES	UNIT			
OMINI	-			
-35 ± 4	dB			
2	Vdc			
10	Vdc			
0.5	mΑ			
2.2	KOhm			
68	dB			
SOLDER PADS	-			
10 & 33	pF			
	VALUES  OMINI  -35 ± 4  2  10  0.5  2.2  68  SOLDER PADS			


THIS DOCUMENT CONTAINS DATA PROPRIETARY TO PROJECTS UNLIMITED, INC. ANY USE OR REPRODUCTION, IN ANY FORM, WITHOUT PRIOR WRITTEN PERMISSION OF PROJECTS UNLIMITED,

INC. IS PROHIBITED.
©2003. Projects Unlimited Inc.

	REVISION HISTORY			
	LTR	DESCRIPTION	DATE	APPROVED
ı	-	RELEASED FROM ENGINEERING	11/21/2012	
[	Α	REVISED SIGNAL TO NOISE & CAPACITOR	5/9/2013	B.R.
[	В	REVISED TO INVENTOR 3-D DRAWING TEMPLATE	7/22/2013	B.R.
[	С	REVISED SOLDER PAD LAYOUT	3/18/2014	M.L.









#### NOTES:

- 1. ALL DIMENSIONS ARE IN MILLIMETERS.
- 2. SPECIFICATIONS SUBJECT TO CHANGE OR WITHDRAWL WITHOUT NOTICE.
- 3. THIS PART IS RoHS 2011/65/EU COMPLIANT.
- 4. THIS PART IS BACK ELECTRET.

INLESS OTHERWISE		Designed by	Date	Che
SPECIFIED:	SIZE	B.M.	11/21/2012	N
MILLIMETERS,		$\infty$		
TOLERANCES ARE ±0.5 AND ANGLES ARE ±3°.	A3		pul	тм
POM-3535I	L-3-R.idw		a projects unlimited co	Inc mpany

necked by	Date	Approved by	Date	Drawn Date	
M.L.	11/21/2012	B.R.	11/21/2012	7/22/2013	
POM-3535L-3-R					

Edition Microphone 1/1

## **Mouser Electronics**

**Authorized Distributor** 

Click to View Pricing, Inventory, Delivery & Lifecycle Information:

**PUI** Audio:

POM-3535L-3-R