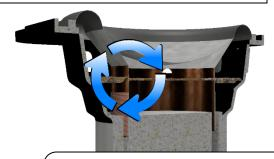
©2019, PUI Audio Inc.





Data Sheet AS04504PS-X-R

PUI Audio's eXtreme Series speakers are purpose-built for superior performance using Klippel-optimized motor designs. Forced-air vented voice coils combine with a high-grade neodymium motor for extreme power handling, extremely flat frequency response, and a surprising amount of bass when used with tuned-port or passive radiator assisted enclosures.



Air is forced into the magnetic loop on both sides of the voice coil for improved heat dissipation

#### Features:

- Poly-coated paper cone for warm natural sound and improved ruggedness
- Large voice coil diameter for high power handling
- Convenient mounting frame for easy integration
- Venting in the magnetic motor creates forced-air cooling limiting power compression
- Two-layer copper-clad aluminum wire for great transient response
- Water and dustproof to IP65
- Low Qts design for use in ultra-small enclosures without inhibiting performance

#### **Specifications**

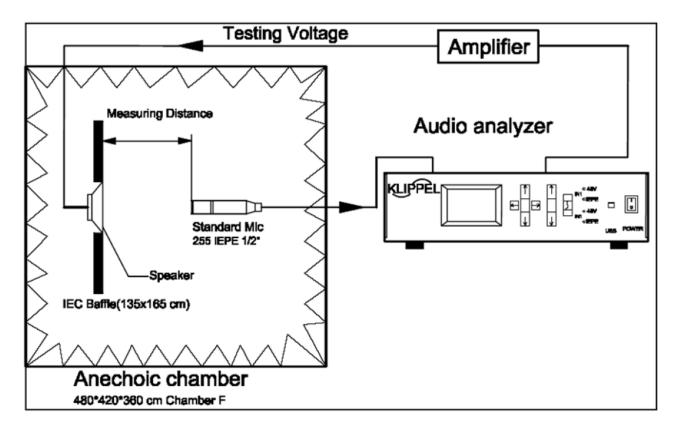
Parameters	Values	Units
Rated Input Power	10	Watts
Max Input Power	20	Watts
Impedance	4 ± 15%	Ohms
SPL @ 1W/0.5m		
(Average 0.8, 1.0, 1.2, 1.5 kHz)	86 ± 3	dB
Resonant Frequency	170 ± 20%	Hz
Frequency Range (-10 dB)	90 ~ 20,000+	Hz
Frame Material	Stamped Steel	-
Magnet Material	NdFeB	-
Weight	63	Grams
Ingress Protection Rating	IP65	-
Recommended Sealed Enclosure Volume Range (Qtc ≤ 0.707)*	$0.05 \sim 0.40$	Liters
Recommended Vented Enclosure Volume*	0.40	Liters
Vent Size and Tuning Frequency	20mm dia. x 244mm L, 100 Hz	-

<sup>\*</sup>Recommended enclosure volumes do not include volume displaced by speaker or vent

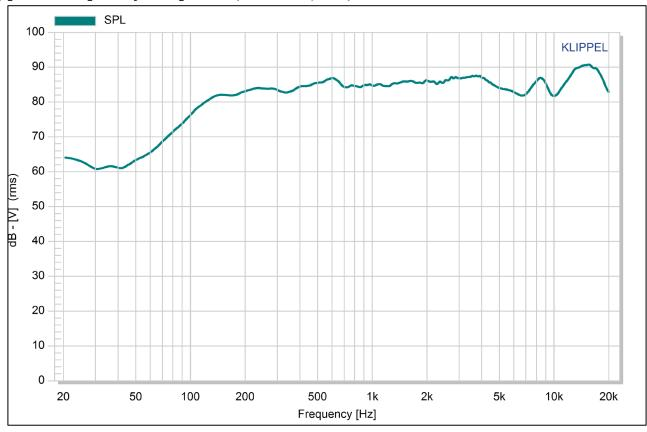
## **Speaker Specifications (continued)**

Acceptable Soldering Methods	Hand Solder	-
Buzz, Rattle, etc.	Should not be audible with 6.32V sine wave from 90 Hz to 20 kHz	-
Environmental Compliances	RoHS 2015/863/EU, REACH 197	-
Polarity	Cone shall move forward when a positive voltage is applied to the positive terminal	-
Operating Temperature	-25 ~ +60	°C

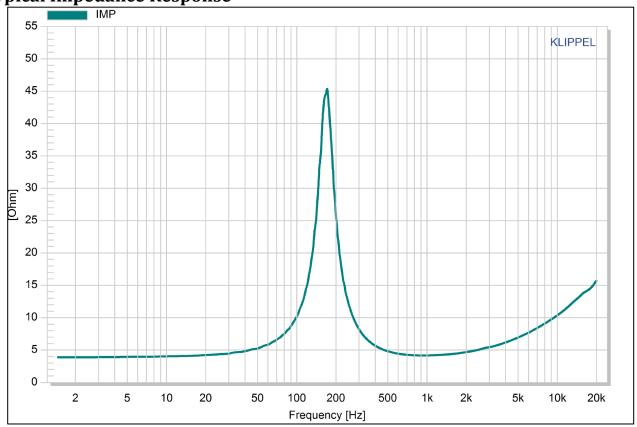
#### Measurement Method (1W input power with microphone spaced at 50cm)



### Typical Frequency Response (Tested at 1W/50cm)



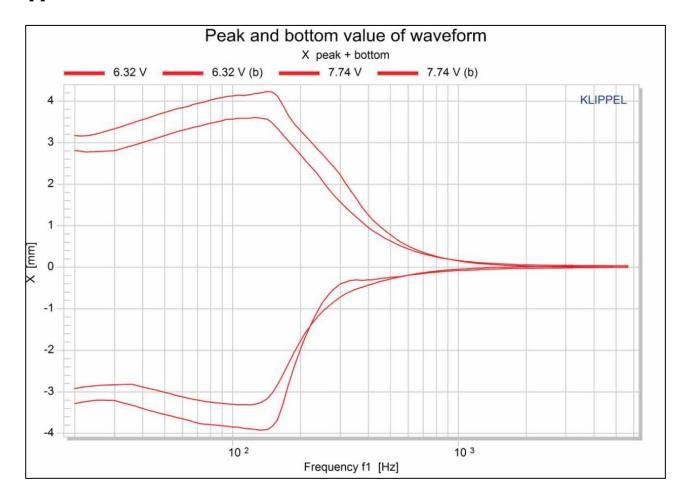
**Typical Impedance Response** 



Typical Thiele-Small Parameters (based on Golden Sample, up to 20% variance is normal)

Specification	Value	Description
Re	3.7 Ohms	DC resistance
Le	0.093 mH	Inductance @ 10 kHz
Fs	166 Hz	Resonant Frequency
Mms	1.114 grams	Moving Mass
Bl	2.86 N/A	Magnet Force Factor
Qms	4.556	Mechanical Q-factor
Qes	0.528	Electrical Q-factor
Qts	0.473	Total Q-factor
Vas	0.0907 liters	Equivalent Air Volume of Suspension
Xmax	4 mm	One-Way Voice Coil Travel @ 15W Input

### **Klippel Tested Excursion**

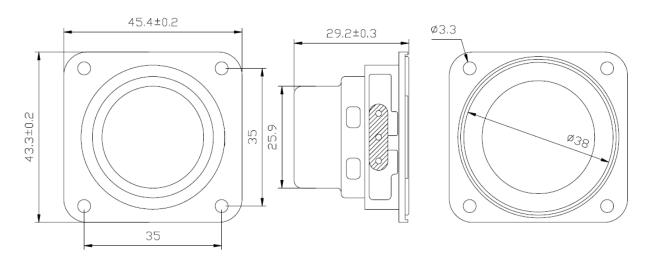


#### **Reliability Testing**

Type of Test	Test Specifications
High Temperature Test	96 hours at +60°C ± 2°C followed by three hours
	in normal room temperature
	96 hours at -20°C ± 3°C followed by three hours
Low Temperature Test	in normal room temperature
	96 hours at +40°C ± 2°C with relative humidity
	between 90% and 95% followed by 6 hours in
Humidity Test	normal room temperature
Temperature Cycle Testing	+60°C  1 Hour  10 s.  Total 4 Cycles  TO Start  Room Temperature +25°C  1 hour
	Frequency 30±15 Hz, Amplitude 1.5 mm for 3 Hours. After test, SPL shall not deviate by
Vibration Test	±3 dB from pre-test measurement
Drop Test	75 cm free falling on concrete floor, 10 times.
	Speaker should not fail after applying 20 Hz ~ 20 kHz pink noise with HPF rated power input
Load Tost	
Load Test	(RMS), 96 hours.

After each test, SPL shall not deviate by more than ±3 dB from pre-test measurement.

# $\label{lem:def:Dimensions} \textbf{Dimensions} \textbf{ (Left terminal is positive and is indicated by + on the terminal board)}$



**Note:** Recommended speaker baffle opening is 41mm. Always test-fit prior to closing mechanical design. Please maintain at least 6mm distance between top of frame and next surface.

This document contains data proprietary to PUI Audio Inc. Any use or reproduction, in any form, without prior written permission of PUI Audio Inc. is prohibited.

©2019, PUI Audio Inc.

**Specifications Revisions** 

Specifications Revisions		
Revision	Description	Date
-	Released from Engineering	6/14/19

#### Note:

- 1. Unless otherwise specified:
  - A. All dimensions are in millimeters.
  - B. Default tolerances are  $\pm 0.5$ mm and angles are  $\pm 3^{\circ}$ .
- 2. Specifications subject to change or withdrawal without notice.

## **Mouser Electronics**

**Authorized Distributor** 

Click to View Pricing, Inventory, Delivery & Lifecycle Information:

PUI Audio: