



Data Sheet AS01608MS-SC9-WP-R

PUI Audio's **Mobile Series** line of speakers and receivers is designed for cuttingedge applications such as smart watches and pendants, Wi-Fi enabled security devices and action cameras, mobile radios and smart phones, as well as IoT devices. Each **Mobile Series** product features an IP67-rated face for protection against dust and water ingress.

The eight ohm 16mm x 9mm **AS01608MS-SC9-WP-R** speaker is designed for high fidelity audio reproduction in the thinnest size possible—only 2.5mm thick! Spring contacts allow for easy electrical connection.

#### **Features:**

- PEEK diaphragm for flat frequency response
- 89 dB output (2.37V @ 10cm)
- High-energy neodymium motor
- Only 2.5 mm thick
- Dustproof and waterproof IP67-rated face

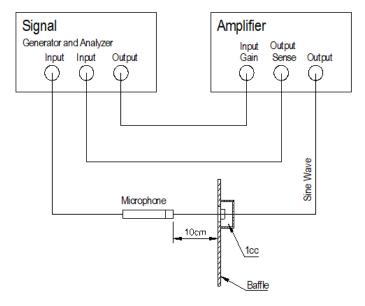
### **Specifications**

Parameters	Values	Units
Rated Input Power	0.7	Watts
Max Input Power	1	Watts
Impedance	8 ±15%	Ohms
Sensitivity (SPL @ 2.37V/10cm)		
Average of 0.8, 1.0, 1.5, and 2.0	89 ± 3	dB
kHz in 1cc enclosure		
Resonant Frequency		
(in 1cc enclosure)	850 ± 20%	Hz
Frequency Range	500 ~ 20,000	Hz
Frame Material	PPA	-
Magnet Material	NdFeB	-
Weight	1.3	Grams
Environmental Protection Rating	IP67	-

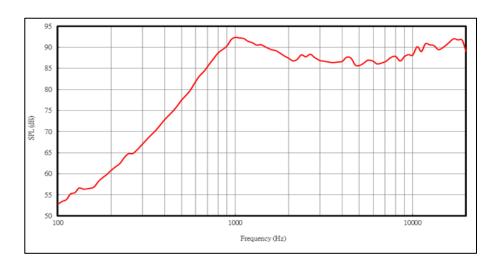
## **Specifications (continued)**

Buzz, Rattle, etc.	Should not be audible with 2.37V sine sweep from 850 Hz to 10 kHz installed in a 1cc enclosure	-
Polarity	When positive voltage is applied to the positive terminal, the diaphragm will move outward	-
Storage Temperature	-40 ~ +85	°C
Operating Temperature	-20 ∼ +70	°C

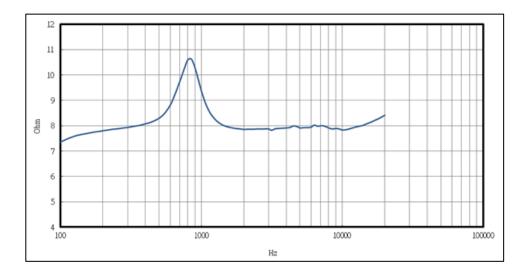
# $\begin{tabular}{ll} \textbf{Measurement Method} & (measured with 2.37V, Temperature: 15 $\sim$ 35 °C, Relative Humidity: 45 % $\sim$ 85 %) \\ & Speaker Measurement Circuit \\ \end{tabular}$



## Frequency Response (measured with 2.37V @ 10cm in 1cc enclosure)



## Impedance Response (Measured with speaker in a 1cc enclosure)

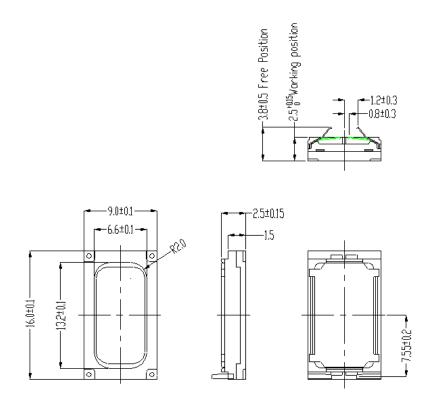


## **Reliability Testing**

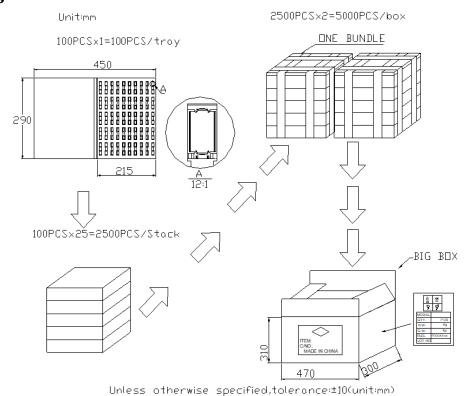
Type of Test	Test Specifications
	96 hours at +85°C ± 3°C followed by three hours in
High Temperature Test	normal room temperature
	96 hours at -40°C ± 3°C followed by three hours in
Low Temperature Test	normal room temperature
	96 hours at +55°C ± 3°C with relative humidity at
Humidity Test	95% in accordance with IEC 68-2-67.
	The part shall be subjected to 20 cycles using the following procedure:
	Low temperature: -40°C±3°C
Temperature Cycle Testing	High temperature: +85°C±3°C
	Cycle: 30 mins at High, 10 seconds High to Low, 30
	mins at Low, 10 seconds minutes Low to High
	10 to 55 to 10 Hz sine sweep, per minute @
	1.5mm amplitude
Vibration Test	2 hours in each axis X, Y, and Z
	Mount speaker to 150g fixture, drop fixture 1.5
Drop Test	meters, twice per side and twice for each corner
	DUTs shall be tested under each specified climatic
	condition; input shall be simulated program
	signal (per IEC 268-1) with crest factor of 1.8 to
	2.2 in rated frequency range for a period of 1
	second. And the test shall be repeated 60 times
Load Test	with intervals of 1 min. Refer to IEC 268-5.

After each test, the speaker's SPL shall be ±3 dB of the original SPL

# Dimensions (Right contact is positive on the far right drawings below)



## **Packaging**



This document contains data proprietary to PUI Audio Inc. Any use or reproduction, in any form, without prior written permission of PUI Audio Inc. is prohibited.

©2017, PUI Audio Inc.

#### **Specifications Revisions**

Revision	Description	Date
-	Released from Engineering	11/20/2017

#### Note:

- 1. Unless otherwise specified:
  - A. All dimensions are in millimeters.
  - B. Default tolerances are  $\pm 0.5$ mm and angles are  $\pm 3^{\circ}$ .
- 2. Specifications subject to change or withdrawal without notice.
- 3. This part is RoHS 2011/65/EU Compliant.

# **Mouser Electronics**

**Authorized Distributor** 

Click to View Pricing, Inventory, Delivery & Lifecycle Information:

**PUI** Audio:

AS01608MS-SC9-WP-R