
©2020, PUI Audio Inc.





**Data Sheet** 

AR01532MS-SC15-WP-R

PUI Audio's **Mobile Series** line of speakers and receivers is designed for cuttingedge applications such as smart watches and pendants, Wi-Fi enabled security devices and action cameras, mobile radios and smart phones, as well as IoT devices. Each **Mobile Series** product features an IP67-rated face for protection against dust and water ingress.

The 32-ohm 15mm x 6mm **AR01532MS-SC15-WP-R** receiver is designed for high fidelity audio reproduction in near-phone and headphone applications. Spring contacts and a 2mm thickness make mounting easy, even in the thinnest applications.

#### Features:

- Custom-molded poly cone designed for voice articulation
- High 108 dB output with 179mV in Artificial Ear (1cm)
- High energy neodymium motor
- Only 2 mm thick
- Dustproof and waterproof IP67-rated face

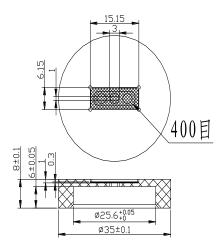
### **Specifications**

Parameters	Values	Units
Rated Input Power	20	mWatts
Max Input Power	30	mWatts
Impedance	32 ± 15%	Ohms
Sensitivity (SPL @ 1kHz)		
179mV in Type 3.2 HL Ear	$108 \pm 3$	dB Pa/V
Resonant Frequency (179mV in free air)	400 ± 20%	Hz
Frequency Range	100 ~ 7,000	Hz
Frame Material	PPA	-
Magnet Material	NdFeB	-
Weight	0.5	Grams
Environmental Protection Rating	IP67	-

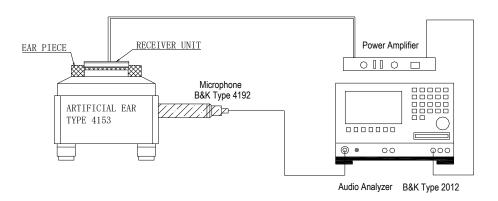
## **Specifications (continued)**

Buzz, Rattle, etc.	Should not be audible with 20mW sine wave from 300 Hz to 7 kHz	-
Polarity	When positive voltage is applied to the positive terminal, the diaphragm will move outward	-
Operating Temperature	-40 ~ +80	°C

## $Measurement\ Method\ (measured\ with\ 179mV,\ Temperature:\ 15\ \sim\ 35^\circ\text{C},\ Relative\ Humidity:\ 45\%\sim85\%)$

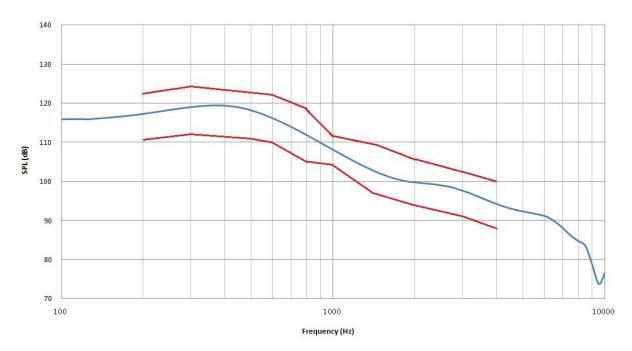


Receiver Test Baffle



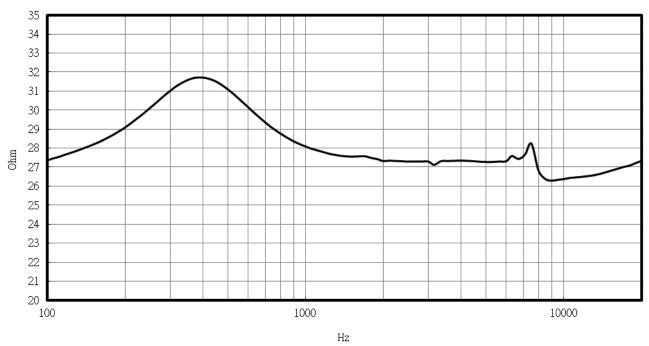
Measurement System

# Frequency Response (measured at 179 mV in Type 3.2HL Ear)



Frequency (Hz)	Lower limit (dB)	Upper Limit (dB)
200	111	123
300	112	124
500	111	123
600	110	122
800	106	118
1000	105	111
1500	97	109
2000	94	106
3000	91	103
4000	88	100

## Impedance Response (measured at 179 mV in Type 3.2HL Ear)

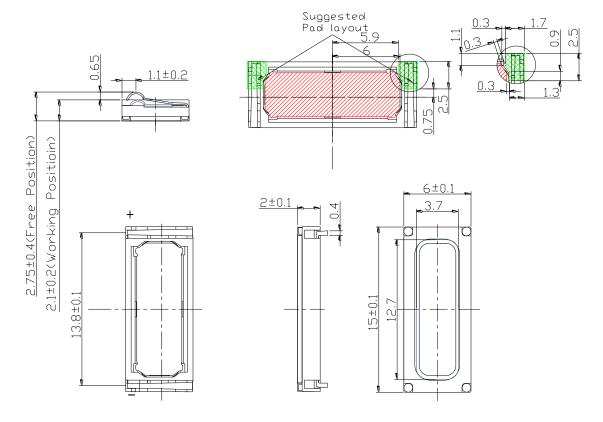


### **Reliability Testing**

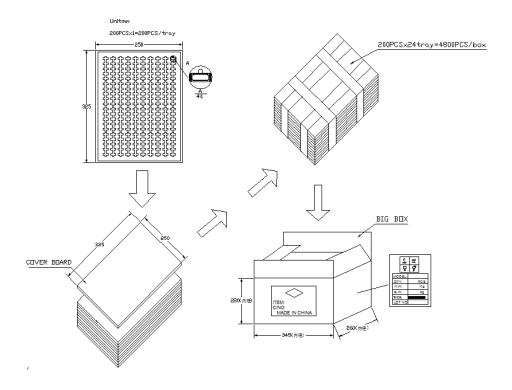
Type of Test	Test Specifications
High Temperature Test	96 hours at +80°C ± 3°C followed by three hours in normal room temperature
Low Temperature Test	96 hours at $-40$ °C $\pm$ 3°C followed by three hours in normal room temperature
Humidity Test	96 hours at +40°C ± 3°C with relative humidity at 95% followed by 3 hours in normal room temperature
	The part shall be subjected to 5 cycles using the following procedure:
Temperature Cycle Testing	Low temperature: -40°C±3°C High temperature:+80°C±3°C Cycle: 1 hour/cycle each
	10 to 55 to 10 Hz sine sweep, 15 minutes per cycle @ 5G constant.
Vibration Test	2 hours in each axis X, Y, and Z.
Drop Test	Drop the speakers onto a 20mm thick board 10 times from a height of 100cm, once each side
Load Test and Max Power Test	White noise is applied at the speakers rated power for 96 hours at room temperature; max power is applied for 1 minute on, 2 minutes off; 10 cycles.

After each test, the speaker's SPL shall be ±3 dB of the original SPL

### **Dimensions**



### **Packaging**



This document contains data proprietary to PUI Audio Inc. Any use or reproduction, in any form, without prior written permission of PUI Audio Inc. is prohibited.

©2020, PUI Audio Inc.

**Specifications Revisions** 

Revision	Description	Date
-	Released from Engineering	11/20/2017
A	Revised Frequency Response	2/27/2020

#### Note:

- 1. Unless otherwise specified:
  - A. All dimensions are in millimeters.
  - B. Default tolerances are  $\pm 0.5$ mm and angles are  $\pm 3^{\circ}$ .
- 2. Specifications subject to change or withdrawal without notice.
- 3. This part is RoHS 2011/65/EU Compliant.

# **Mouser Electronics**

**Authorized Distributor** 

Click to View Pricing, Inventory, Delivery & Lifecycle Information:

**PUI** Audio:

AR01532MS-SC15-WP-R