

Data Sheet

AR01232MS-SC12-WP-R

PUI Audio's **Mobile Series** line of speakers and receivers is designed for cuttingedge applications such as smart watches and pendants, Wi-Fi enabled security devices and action cameras, mobile radios and smart phones, as well as IoT devices. Each **Mobile Series** product features an IP67-rated face for protection against dust and water ingress.

The 32-ohm 12mm x 6mm **AR01232MS-SC12-WP-R** receiver is designed for high fidelity audio reproduction in near-phone and headphone applications. Spring contacts and a 2mm thickness make mounting easy, even in the thinnest applications.

Features:

- Custom-molded poly cone designed for voice articulation
- High 116 dB output with 800mV in Artificial Ear (1cm)
- High energy neodymium motor
- Only 2 mm thick
- Dustproof and waterproof IP67-rated face

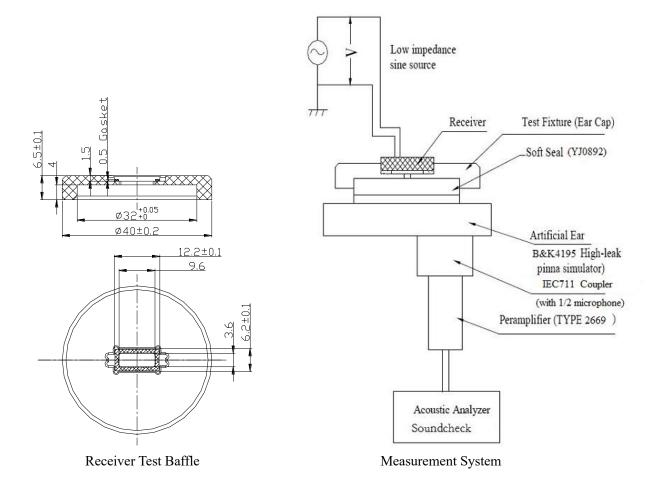
Specifications

Parameters	Values	Units
Rated Input Power	20	mWatts
Max Input Power	30	mWatts
Impedance	$32 \pm 15\%$	Ohms
Sensitivity (SPL @ 1kHz)		
800mV in Type 3.2 HL Ear	117 ± 3	dB Pa/V
Resonant Frequency	450 ± 20%	Hz
(800mV in free air)		
Frequency Range	300 ~ 7,000	Hz
Frame Material	PPA	-
Magnet Material	NdFeB	-
Weight	0.4	Grams
Environmental Protection Rating	IP67	-

Specifications (continued)

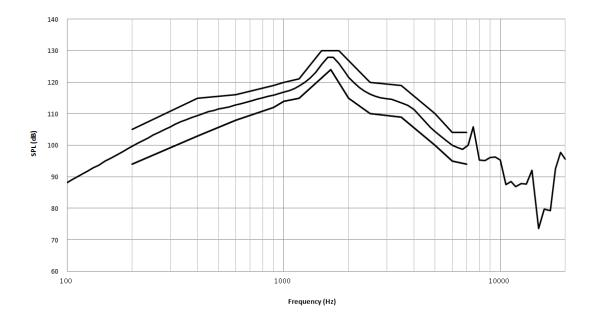
Buzz, Rattle, etc.	Should not be audible with 20mW sine wave from 300 Hz to 7 kHz	-
Polarity	When positive voltage is applied to the positive terminal, the diaphragm will move outward	-
Operating Temperature	-40 ~ +80	°C

Measurement Method (measured with 800mV, Temperature: 15 ~ 35°C, Relative Humidity: 45%~85%)



This document contains data proprietary to PUI Audio Inc. Any use or reproduction, in any form, without prior written permission of PUI Audio Inc. is prohibited. ©2020, PUI Audio Inc.

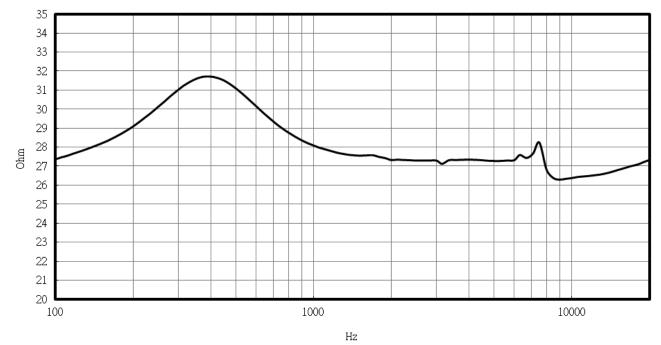
Frequency Response (measured at 800 mV in Type 3.2HL Ear)



Frequency (Hz)	Lower limit (dB)	Frequency (Hz)	Upper limit (dB)
200	94	200	105
400	103	400	115
600	108	600	116
900	112	900	119
1000	114	1000	120
1180	115	1180	121
1650	124	1500	130
2000	115	1800	130
2500	110	2500	120
3500	109	3500	119
5000	100	5000	110
6000	95	6000	104
7000	94	7000	104

PUI Audio, Inc., 3541 Stop Eight Road, Dayton, OH 45414 Tel: (937) 415-5901 Fax: (937) 415-5925

This document contains data proprietary to PUI Audio Inc. Any use or reproduction, in any form, without prior written permission of PUI Audio Inc. is prohibited. ©2020, PUI Audio Inc.



Impedance Response (measured at 800 mV in Type 3.2HL Ear)

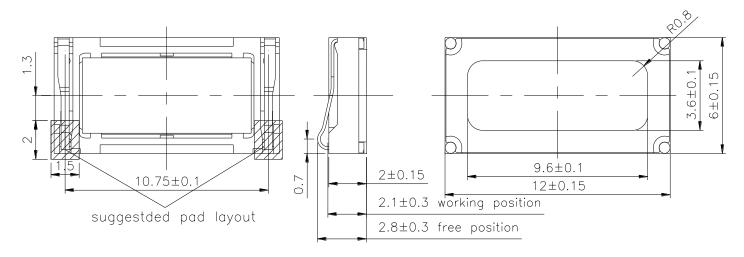
Reliability Testing

Type of Test	Test Specifications
High Temperature Test	96 hours at +80°C ± 3°C followed by three hours in normal room temperature
Low Temperature Test	96 hours at -40° C ± 3°C followed by three hours in normal room temperature
Humidity Test	96 hours at +40°C ± 3°C with relative humidity at 95% followed by 3 hours in normal room temperature
	The part shall be subjected to 5 cycles using the following procedure:
Temperature Cycle Testing	Low temperature: -40°C±3°C High temperature:+80°C±3°C Cycle: 1 hour/cycle each
	10 to 55 to 10 Hz sine sweep, 15 minutes per cycle @ 5G constant.
Vibration Test	2 hours in each axis X, Y, and Z.
Drop Test	Drop the speakers onto a 20mm thick board 10 times from a height of 100cm, once each side
	White noise is applied at the speakers rated power for 96 hours at room temperature; max power is
Load Test and Max Power Test	applied for 1 minute on, 2 minutes off; 10 cycles.

After each test, the speaker's SPL shall be ±3 dB of the original SPL

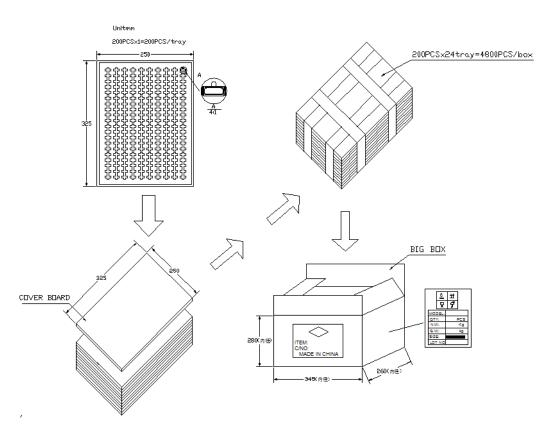
This document contains data proprietary to PUI Audio Inc. Any use or reproduction, in any form, without prior written permission of PUI Audio Inc. is prohibited. ©2020, PUI Audio Inc.

Dimensions (Positive is the left spring contact in the suggested pad layout drawing)





Packaging



PUI Audio, Inc., 3541 Stop Eight Road, Dayton, OH 45414 Tel: (937) 415-5901 Fax: (937) 415-5925

This document contains data proprietary to PUI Audio Inc. Any use or reproduction, in any form, without prior written permission of PUI Audio Inc. is prohibited. ©2020, PUI Audio Inc.

Specifications Revisions Revision Description Date -**Released from Engineering** 11/20/2017 A **Revised SPL Rating** 2/27/2020

Note:

- Unless otherwise specified: 1.

 - A. All dimensions are in millimeters.B. Default tolerances are ±0.5mm and angles are ±3°.
- Specifications subject to change or withdrawal without notice. 2.
- 3. This part is RoHS 2011/65/EU Compliant.

Mouser Electronics

Authorized Distributor

Click to View Pricing, Inventory, Delivery & Lifecycle Information:

PUI Audio: AR01232MS-SC12-WP-R