

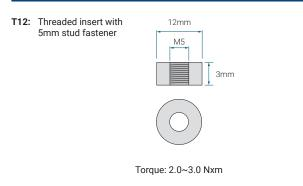




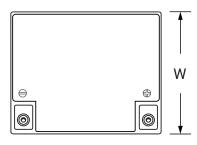
# PG-12V28 FR 12V 28.0 AH @20-hr. 12V 26.3 AH @ 10-hr.

Rechargeable Sealed Lead Acid Battery PG – Long Life Series

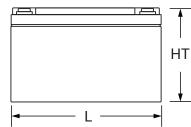
#### TERMINALS: (mm)

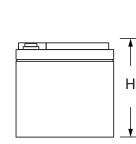


#### **DIMENSIONS:** inch (mm)



L: 6.54 (166) W: 6.93 (175) H: 4.92 (125) HT: 4.92 (125) Tolerances are +/- 0.04 in. (+/- 1mm) and +/- 0.08 in. (+/- 2mm) for height dimensions. All data subject to change without notice.





#### GLOBAL HEADQUARTERS (USA AND INTERNATIONAL EXCLUDING EMEA)

Power-Sonic Corporation 365 Cabela Dr Suite 300, Reno, Nevada 89439 USA T: +1 775 824 6500 E: customer-service@power-sonic.com POWER-SONIC EMEA (EMEA – EUROPE, MIDDLE EAST AND AFRICA)

Smitspol 4, 3861 RS Nijkerk, The Netherlands T NL: + 31 33 7410 700 T UK: + 44 1268 560 686 T FR: + 33 344 32 18 17 E: salesEMEA@power-sonic.com

To ensure safe and efficient operation always refer to the latest edition of our Technical Manual, as published on our website. © 2018. Power-Sonic Corporation. All rights reserved. All trademarks are the property of their respective owners. All data subject to change without notice. E&0.E

## **FEATURES**

- Absorbent Glass Mat (AGM) technology for superior performance
- Superb high-rate discharge characteristics ensures reliable performance in UPS and telecom applications
- Proven valve regulated technology that guarantees safe operation without maintenance
- Rugged impact resistant ABS case and cover, flame retardant to UL94:V-0
- Thick plate design and efficient gas recombination yield a service life of 10 – 12 years in standby mode

## **APPROVALS**

- Approved for transport by air. D.O.T., I.A.T.A., F.A.A. and C.A.B. certified
- U.L recognized
- ISO9001:2015 Quality management systems

#### PERFORMANCE SPECIFICATIONS

Nominal Voltage	12 volts (6 cells)
Nominal Capacity   20-hr. (1.40A to 10.50 volts)   10-hr. (2.63A to 10.50 volts)   5-hr. (4.78A to 10.50 volts)   1-hr. (18.2A to 9.60 volts)	28.0 AH 26.3 AH 23.9 AH 18.2 AH
Approximate Weight	18.5 lbs. (8.4 kg)
Internal Resistance (approx.)	14.0 milliohms
Max Short-Duration Discharge Current (5 Sec.)	420 amperes
Shelf Life	
PG series batteries may be stored for up to 6 months at 25 C (77F) and then a freshening charge is required. For higher temperatures the time interval will be shorter.	
Operating Temperature Range	

-4°F (-20°C) to 104°F (40°C) 5°F (-15°C) to 122°F (50°C) ABS Plastic flame retardant to UL94:V-0

**Power Sonic Chargers** 

Charge

Case

Discharge

PSC-124000ACX

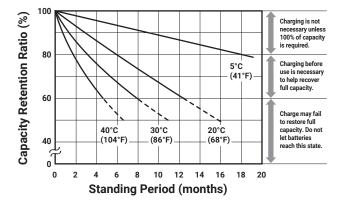
## power-sonic.com



#### PG-12V28 FR 12V 28.0 AH @20-hr. 12V 26.3 AH @ 10-hr.

Rechargeable Sealed Lead Acid Battery PS – General Purpose Series

#### **GENERAL RELATION OF CAPACITY VS. STORAGE TIME**



## **CHARGERS**

Power Sonic offers a wide range of chargers suitable for batteries with a variety of capacities.

Please refer to our website for more information on our switch mode and transformer type chargers.

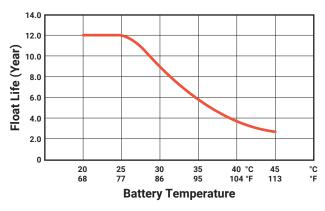
Please contact our technical department for advice if you have difficulty in locating a suitable charger.

## **FURTHER INFORMATION**

Please refer to our website **www.power-sonic.com** for a complete range of useful downloads, such as product catalogs, material safety data sheets (MSDS), ISO certification, etc.



#### FLOAT LIFE IN YEARS VS. TEMPERATURE



## **CHARGING**

**Cycle Applications:** Apply constant voltage charge at 14.4V – 15.0V at 25°C. Initial charging current should be set at less than 8.4 Amps. Switch to float charge to avoid overcharging.

**"Float" or "Stand-By" Service:** Apply constant voltage charge of 13.5V to 13.8V at 25°C. Initial charging current should be set at less than 8.4 Amps. When held at this voltage, the battery will seek its own current level and maintain itself in a fully charged condition.

**Temperature Compensation:** Charging Voltage for both Cyclic and Standby applications should be regulated in relation to ambient temperature. As temperature rises charging voltage should be reduced to prevent overcharge and increased as temperature falls to avoid undercharge.

For further charging information including temperature compensation factors, see Power Sonic Technical Manual/ Power Sonic Charger specifications.

## **APPLICATIONS**

A whole range of CYCLIC applications including but not limited to:

- Fire and Security
- Telecommunications

#### GLOBAL HEADQUARTERS (USA AND INTERNATIONAL EXCLUDING EMEA)

Power-Sonic Corporation 365 Cabela Dr Suite 300, Reno, Nevada 89439 USA T: +1 775 824 6500 E: customer-service@power-sonic.com • Emergency

Lighting

WindUPS

Utility

Solar

#### POWER-SONIC EMEA (EMEA – EUROPE, MIDDLE EAST AND AFRICA)

Smitspol 4, 3861 RS Nijkerk, The Netherlands T NL: + 31 33 7410 700 T UK: + 44 1268 560 686 T FR: + 33 344 32 18 17 E: salesEMEA@power-sonic.com

To ensure safe and efficient operation always refer to the latest edition of our Technical Manual, as published on our website. © 2018. Power-Sonic Corporation. All rights reserved. All trademarks are the property of their respective owners. All data subject to change without notice. E&0.E

power-sonic.com

# **Mouser Electronics**

Authorized Distributor

Click to View Pricing, Inventory, Delivery & Lifecycle Information:

Power-Sonic: PG-12V28 FR PG-12V28 M5 PG-12V28 M5 FR