



August 2019

- The Pletronics' WX Series is a cylindrical watch crystal.
- 32.768 KHz only
- XY Cut Crystal

 Available in 2 sizes - WX:3x8mm, WX26:2x6mm

# Pletronics Inc. certifies this device is in accordance with the RoHS 3 and WEEE 2 directives.

Pletronics Inc. guarantees the device does not contain the following: Cadmium, Hexavalent Chromium, Mercury, PBB's, PBDE's
Weight of the Device: 0.042 grams
Moisture Sensitivity Level: 1 As defined in J-STD-020C
Second Level Interconnect code: e3

### Part Number:

| WX26 | -32.768K | -6pF | -SMD | -xxx |  |
|------|----------|------|------|------|--|
|      |          |      |      |      | Internal code or blank   |
|      |          |      |      |      | Only WX26 available in SMD   |
|      |          |      |      |      | WX26 available @ 6.0pF & 12.5pF load<br>WX available @ 12.5pF load |
|      |          |      |      |      | Nominal Frequency in KHz   |
|      |          |      |      |      | Model Number:<br>WX: 3x8mm<br>WX26: 2x6mm                          |

#### **Reliability: Environmental Compliance**

| Parameter        | Condition                            |  |  |
|------------------|--------------------------------------|--|--|
| Mechanical Shock | MIL-STD-883 Method 2002, Condition A |  |  |
| Vibration        | MIL-STD-883 Method 2007, Condition A |  |  |
| Solderability    | MIL-STD-883 Method 2003              |  |  |
| Thermal Shock    | MIL-STD-883 Method 1011, Condition A |  |  |

Product informatin is current as of publication date. The product conforms to specifications per the terms of the Pletronics standard warranty. Production processing does not necesarily include testing of all parameters.

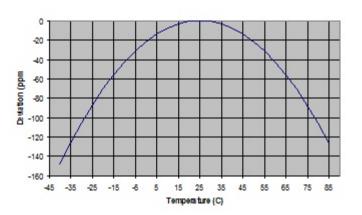


### WX Series Low Frequency Crystal August 2019

### **Electrical Specification:**

| Item  | Min    | Мах  | Unit    | Condition                              |
|---|--------|------|---------|--|
| Frequency   | 32.768 |      | kHz     |  |
| Calibration Frequency Tolerance                     | -20    | +20  | ppm     | at +25°C, (+/- 30 ppm @6.0 pF Load)    |
| Equivalent Series Resistance                        |        | 40K  | Ohms    |  |
| Drive Level   |        | 1.0  | uW      |  |
| Turn Over Temperature                               | 20     | 30   | °C      | Nominal is 25°C                        |
| Temperature Coefficient                             | -0.034 |      | ppm/°C² | typical                                |
| Q Factor  | 30000  |      | Q       |  |
| Load Capacitance                                    | 12.5   |      | pF      | Standard (see options in part # table) |
| Shunt Capacitance                                   | 1      | .7   | pF      | Pin to Pin Capacitance, Max            |
| Aging (for first year)                              | -3     | +3   | ppm/Yr  | at 25°C <u>+</u> 3°C                   |
| Crystal Cut   | XY Cut |      |         |  |
| Operating Temperature Range<br>for thru hole models | -10    | +60  | °C      |  |
| Operating Temperature Range<br>For WX26-32.768K-SMD | -40    | +85  | °C      | (30 ppm Std)                           |
| Storage Temperature Range                           | -55    | +125 | °C      |  |
| Shock Resistance                                    | -5     | +5   | ppm     |  |
| Vibration Resistance                                | -5     | +5   | ppm     |  |
| Reflow Resistance                                   | -10    | +10  | ppm     |  |

### XY Crystal Frequency versus Temperature Typical Performance:



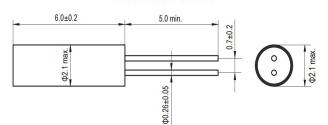


### WX Series Low Frequency Crystal August 2019

#### Mechanical:

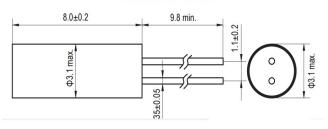
WX26:

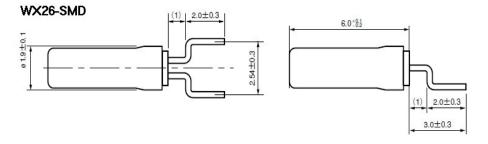
2.0x6.0 mm

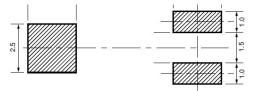


WX:

## 3.0x8.0 mm









# WX Series Low Frequency Crystal

August 2019

### Package Labeling

Label is 1" x 2.6" (25.4mm x 66.7mm) Font is Courier New Bar code is 39-Full ASCII

| P/N:<br>wx26-32.768k<br>Customer P/N:<br>12345678 |     |  |  |  |  |
|---|-----|--|--|--|--|
| Qty: 1000<br>1000<br>MSL: 1                       | D/C |  |  |  |  |

Label is 1" x 2.6" (25.4mm x 66.7mm) Font is Arial

RoHS Compliant 2nd LvL Interconnect Category=e3 Max Safe Temp=260C for 10s (Reflow only) 2X Max Max Safe Temp=280C for 15s (Wave solder only)

### **Part Marking:**

- · Marking consists of an internal manufacturing date code
- Orientation of marking may be mixed on the tape
- Traceability of part's specification is lost once removed from reel

### Layout and application information

- Trace lengths to the crystal should be kept as short as possible.
- The crystal connections are sensitive to noise.



# WX Series Low Frequency Crystal

August 2019

#### IMPORTANT NOTICE

Pletronics Incorporated (PLE) reserves the right to make corrections, improvements, modifications and other changes to this product at anytime. PLE reserves the right to discontinue any product or service without notice. Customers are responsible for obtaining the latest relevant information before placing orders and should verify that such information is current and complete. All products are sold subject to PLE's terms and conditions of sale supplied at the time of order acknowledgment.

PLE warrants performance of this product to the specifications applicable at the time of sale in accordance with PLE's limited warranty. Testing and other quality control techniques are used to the extent PLE deems necessary to support this warranty. Except where mandated by specific contractual documents, testing of all parameters of each product is not necessarily performed.

PLE assumes no liability for application assistance or customer product design. Customers are responsible for their products and applications using PLE components. To minimize the risks associated with the customer products and applications, customers should provide adequate design and operating safeguards.

PLE products are not designed, intended, authorized or warranted to be suitable for use in life support applications, weapons, weapon systems or space applications, devices or systems or other critical applications that may involve potential risks of death, personal injury or severe property or environmental damage. Inclusion of PLE products in such applications is understood to be fully at the risk of the customer. Use of PLE products in such applications requires the written approval of an appropriate PLE officer. Questions concerning potential risk applications should be directed to PLE.

PLE does not warrant or represent that any license, either express or implied, is granted under any PLE patent right, copyright, artwork or other intellectual property right relating to any combination, machine or process which PLE product or services are used. Information published by PLE regarding third-party products or services does not constitute a license from PLE to use such products or services or a warranty or endorsement thereof. Use of such information may require a license from a third party under the patents or other intellectual property of the third party, or a license from PLE under the patents or other intellectual property of PLE.

Reproduction of information in PLE data sheets or web site is permissible only if the reproduction is without alteration and is accompanied by associated warranties, conditions, limitations and notices. Reproduction of this information with alteration is an unfair and deceptive business practice. PLE is not responsible or liable for such altered documents.

Resale of PLE products or services with statements different from or beyond the parameters stated by PLE for that product or service voids all express and implied warranties for the associated PLE product or service and is an unfair or deceptive business practice. PLE is not responsible for any such statements.

#### **Contacting Pletronics Inc.**

Pletronics Inc. 19013 36<sup>th</sup> Ave. W, Suite H Lynnwood, WA 98036-5761 USA Tel: 425-776-1880 Fax: 425-776-2760 E-mail: <u>ple-sales@pletronics.com</u> URL: www.pletronics.com

Copyright © 2019, Pletronics Inc.

# **Mouser Electronics**

Authorized Distributor

Click to View Pricing, Inventory, Delivery & Lifecycle Information:

 Pletronics:

 WX26-32.768K
 WX32.768K