

# 5W Fixed Blade USB Charger - UK





#### **Features**

- Fixed Blade
- Halogen Free
- Low Profile
- Low Cost
- Halogen Free
- Ecodesign/ErP Lot 7 (EU) 2019/1782 Compliance
- The charging scheme: Data Lines (Pins 2 and 3) Shorted

#### **Applications**

- Smart Phones
- PDAs
- Personal Electronics
- Digital Cameras

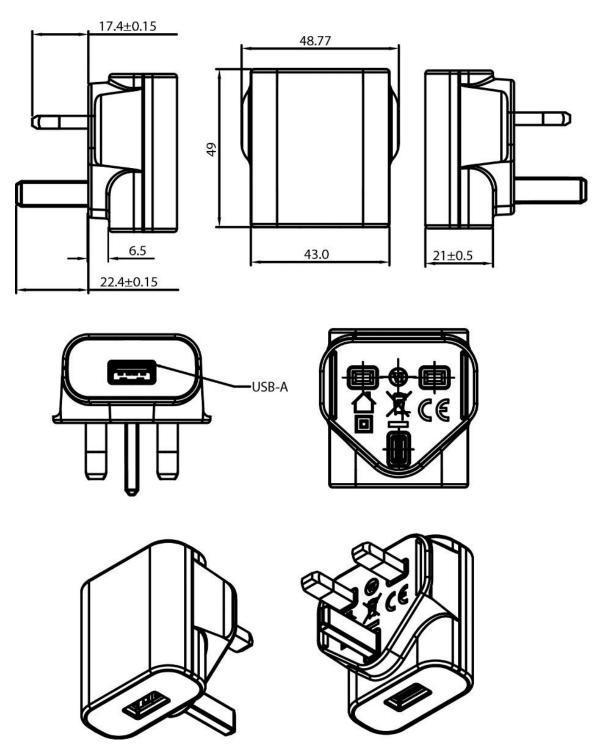


# PSA05K Specifications<sup>1</sup>

Model		PSA05K-050QL6-H <sup>2</sup>	PSA05K-050QL6WS-H <sup>2</sup>	
Output	DC Output Voltage	5.0V		
	Max Current	1.0A		
	Output Power	5.0W		
	Regulation	± 5%		
	Ripple & Noise P-P(max) <sup>3</sup>	200mV		
Input	AC Input Voltage Range	90 to 264VAC		
	AC Input Frequency	47 to 63Hz		
	Input Current	0.15A(RMS) max		
	No Load Power Consumption at 115VAC Input	≤ 0.1W		
	No Load Power Consumption at 230VAC Input	≤ 0.075W		
	115VAC Average Efficiency <sup>4</sup>	≥ 73.62%		
	230VAC Average Efficiency <sup>4</sup>	≥ 73.77%		
	Leakage Current	5uA max		
Protection	Over-Voltage	7.0V max		
	Short Circuit	Auto restart		
	Over-Current	1.5A max		
Environmental	Operating Temperature	0°C to +40°C		
	Non-Operating Temperature	-40° to +85°C		
	Operating Humidity	90% RH max		
Safety Approvals and EMC	Dielectric Withstand (HI-POT)	Primary to Secondary: 3000VAC for 1min, 10mA		
	Insulation Resistance	Primary to Secondary: 10M ohm for 500VDC		
	Standards	IEC 62368-1		
	EMI Emissions	EN 55032/CISPR 32 Class B Conducted and Radiated		
	Harmonic Current Emissions	IEC 61000-3-2		
	Voltage Fluctuations & Flicker	IEC 61000-3-3		
	Immunity	EN 55035/CISPR 35: IEC 61000-4-2 (Contact:+/- 4KV, Air:+/- 8KV), IEC 61000-4-3, IEC 61000-4-4, IEC 61000-4-5 (+/- 1kV), IEC 61000-4-6, IEC 61000-4-8, IEC 61000-4-11		
Mechanical	Dimensions (L x W x H)	49.0mm (1.93in) x 48.8mm (1.92in) x 43.4mm (1.71in)		
	Weight	-		
	DC Output Connector	USB-A		
	Case Color	Black	White	
Notes	Special order item. Minimum ordi     20MHz bandwidth frequency osc connector terminals (nominal line	ications defined are at ambient temperature of 25C, unless otherwise specified.  der item. Minimum order quantity applies.  ndwidth frequency oscilloscope, add a 0.1µF multilayer Cap. and Low ESR Electrolytic Cap. (10µF) at output terminals (nominal line voltage, full load).  is measured after 30 minutes burn-in.		



## **PSA05K Outline Drawing**



## Supplier's Declaration of Conformity 47 CFR § 2.1077 Compliance Information

Phihong USA Corporation 47800 Fremont Boulevard Fremont, CA 94538 Telephone: (510) 445-0100 www.phihong.com

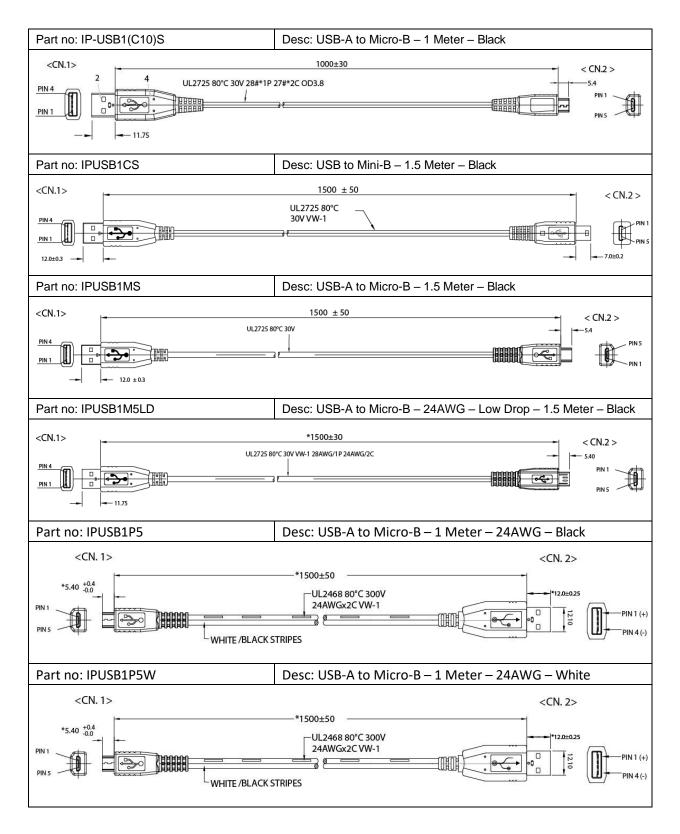
NOTE: This model has/The models in this products series have been tested and found to comply with the limits for a Class B digital device, pursuant to part 15 of the FCC Rules. These limits are designed to provide reasonable protection against harmful interference in a residential installation. This equipment generates, uses and can radiate radio frequency energy and, if not installed and used in accordance with the instructions, may cause harmful interference to radio communications. However, there is no guarantee that interference will not occur in a particular installation. If this equipment does cause harmful interference to radio or television reception, which can be determined by turning the equipment off and on, the user is encouraged to try to correct the interference by one or more of the following measures:

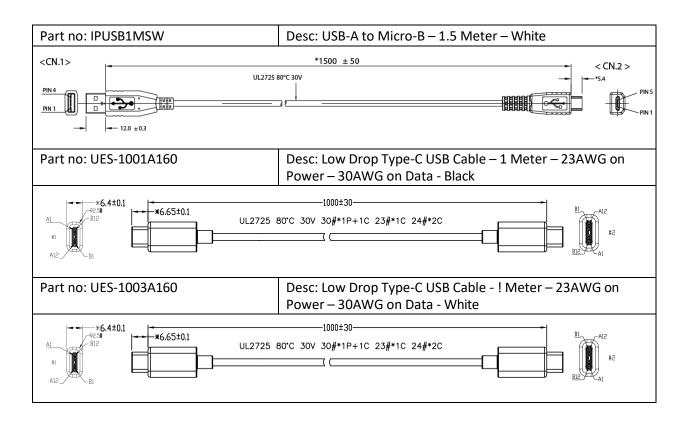
- -Reorient or relocate the receiving antenna.
- —Increase the separation between the equipment and receiver.
- —Connect the equipment into an outlet on a circuit different from that to which the receiver is connected.
- —Consult the dealer or an experienced radio/TV technician for help.

Changes or modifications to equipment not expressly approved by PHIHONG could void the user's authority to operate the equipment.



# USB Cables – Sold Separately Unit: mm





### **Mouser Electronics**

**Authorized Distributor** 

Click to View Pricing, Inventory, Delivery & Lifecycle Information:

### Phihong:

PSA05K-050QL6WS PSA05K-050QL6