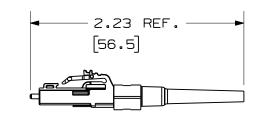
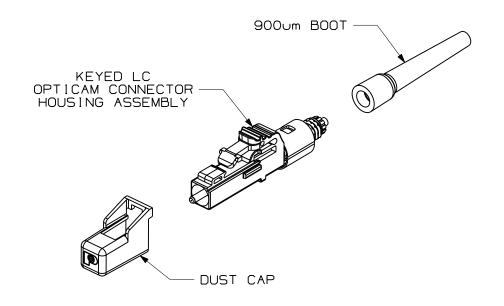
+

THIS COPY IS PROVIDED ON A RESTRICTED BASIS AND IS NOT TO BE USED IN ANY WAY DETRIMENTAL TO THE INTERESTS OF PANDUIT CORP.



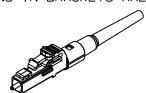


PANDUIT PART NUMBER	FIBER TYPE
FLCSMC5* ¹ ** ²	50/125um MULTIMODE
FLCSMC6* ¹ ** ²	62.5/125um MULTIMODE
FLCSMCX* ¹ ** ²	50/125um OM3 MULTIMODE
FLCSSC*1**2	9/125um SINGLEMODE

* ALPHA KEY DESIGNATOR (SEE TABLE 2, SHEET 2)
** KEY COLOR DESIGNATOR (SEE TABLE 2, SHEET 2)

NOTES:

- 1. SEE CATALOG FOR ADDITIONAL PART NUMBER SUFFIXES TO INDICATE COLOR AND/OR PACKAGE QUANTITY.
- 2. ACCEPTS 50/125um, 62.5/125um, 50/125 OM3 MULTIMODE OR 9/125um SINGLEMODE 900um BUFFERED GLASS OPTICAL FIBER.
- 3. FULLY COMPLIES WITH THE FIBER OPTIC CONNECTOR PERFORMANCE REQUIREMENTS AS SPECIFIED BY TIA/EIA-568-B.3.
- 4. MATERIAL:
 BODY/HARDWARE: PLASTIC
 BOOT: THERMOPLASTIC RUBBER
 FERRULE: ZIRCONIA CERAMIC
- 5. ALL MATERIALS AND COMPONENTS USED MEET THE MATERIAL RESTRICTIONS OF ROHS, (EUROPEAN DIRECTIVE 2002/95/EC ON THE RESTRICTION OF HAZARDOUS SUBSTANCES) AS PROPOSED BY THE ROHS TECHNICAL ADAPTATION COMMITTEE.
- 6. DIMENSIONS IN BRACKETS ARE METRIC [mm].



									KEYED OPTICAM SIMPLEX LC CONNECTOR CUSTOMER DRAWING				
										TINLEY PARK, ILL 60477 ALL DIMENSIONS ARE GIVEN IN INCHES UNLESS OTHERWISE SPECIFIED. DIMENSIONAL TOLERANCES ARE: MO2759AB_DC_SIM_OOE			
									THIRD ANGLÉ PROJECTION	(.XX) (.XXXI:.010 (0.3) (.XXI:.03 (0.8) ANGLES REVIEW DRAWING NUMBERS	PART NO.		
	03-19-08	мС		RELEASED TO PRODUCTION	02759-09				DATE 12-04-07			I Z	
REV	DATE	BY	СНК	DESCRIPTION	ECN -	 CUST	SUP	отн	CHK'D PJI		02759-09 (SHT, 1 of 2)	Α	

THIS COPY IS PROVIDED ON A RESTRICTED BASIS AND IS NOT TO BE USED IN ANY WAY DETRIMENTAL TO THE INTERESTS OF PANDUIT CORP.

TABLE 2 - KEYED LC CONNECTOR PART NUMBER AND HOUSING KEY CONFIGURATIONS									
KEY: -A-	KEY: -B-	KEY: -C-	KEY: -D-	KEY: -E-	KEY: -F-				
MULTIMODE CONNECTOR P/N: FLCSMC*ABL	MULTIMODE CONNECTOR P/N: FLCSMC*BRD	MULTIMODE CONNECTOR P/N: FLCSMC*CGR	MULTIMODE CONNECTOR P/N: FLCSMC*DYL	MULTIMODE CONNECTOR P/N: FLCSMC*EOR	MULTIMODE CONNECTOR P/N: FLCSMC*FDB				
SINGLEMODE CONNECTOR P/N: FLCSSCABL	SINGLEMODE CONNECTOR P/N: FLCSSCBRD	SINGLEMODE CONNECTOR P/N: FLCSSCCGR	SINGLEMODE CONNECTOR P/N: FLCSSCDYL	SINGLEMODE CONNECTOR P/N: FLCSSCEOR	SINGLEMODE CONNECTOR P/N: FLCSSCFDB				
COLOR: BLACK	COLOR: RED	COLOR: GREEN	COLOR: YELLOW	COLOR: ORANGE	COLOR: DARK				

* - DESIGNATES MULTIMODE FIBER TYPE (SEE TABLE 1, SHEET 1)

										KEYED	ED OPTICAM SIMPLEX LC CONNECTOR CUSTOMER DRAWING				
											TINLEY PARK, ILL 60477 ALL DIMENSIONS ARE GIVEN IN INCHES UNLESS OTHERWISE SPECIFIED. TINLEY PARK, ILL 60477 ALL DIMENSIONS ARE GIVEN IN INCHES MO2759AB_DC_SIM_008.pr				
										THIRD ANGLE PROJECTION DRAWN BY MC	DIMENSIONAL TOLERANCES ARE: [.X] [.XXX]:.010 [0.3] [.XXI:.03 [0.8] ANGLES REVIEW DRAWING NUMBERS	NONE PART NO. SEE TABL	F 2		
R	03-19-08	мС		RELEASED TO PRODUCTION	02759-09					DATE 12-04-07			SIZE		
REV	DATE	BY	СНК	DESCRIPTION	ECN -	R	CUST	SUP	ОТН	CHK.D b7I		(SHT. 2 of 2)	A		

Mouser Electronics

Authorized Distributor

Click to View Pricing, Inventory, Delivery & Lifecycle Information:

Panduit: FLCSMCXBRD