

Slide DIP Switch

A6H

Slide DIP Switches with Ultla-low profile and Half-pitch

- Industry's lowest-class profile of 1.55 mm.
- Half-pitch (1.27-mm) design reduces mounting space by 63%.
 - (compared with conventional models)
- Washable, with seal tape available.
- Embossed taping available for small reel 100 pcs/ 500 pcs.

RoHS Compliant



■List of Models

Tube Packaging

Туре	Flat actuator						
Туре	Standard		With seal tape	With seal tape			
Number of poles	Carrent Car	Quantity per tube	THE PROPERTY OF	Quantity per tube			
2	A6H-2101	125	A6H-2102	125			
4	A6H-4101	75	A6H-4102	75			
6	A6H-6101	54	A6H-6102	54			
8	A6H-8101	40	A6H-8102	40			
10	A6H-0101	33	A6H-0102	33			

Note: Order in multiples of the package quantity.

Embossed Taping

Type	Flat actuator											
Туре	Standard					With seal tape						
	The state of the s				C. C							
Number of poles	Standard reel	Quantity per reel	Small reel	Quantity per reel	100 pcs reel	Quantity per reel	Standard reel	Quantity per reel	Small reel	Quantity per reel	100 pcs reel	Quantity per reel
2	A6H-2101- P		A6H-2101- PM		A6H-2101- R100		A6H-2102- P		A6H-2102- PM		A6H-2102- R100	
4	A6H-4101- P		A6H-4101- PM		A6H-4101- R100		A6H-4102- P		A6H-4102- PM		A6H-4102- R100	
6	A6H-6101- P	4,000	A6H-6101- PM	500	A6H-6101- R100	100	A6H-6102- P	4,000	A6H-6102- PM	500	A6H-6102- R100	100
8	A6H-8101- P		A6H-8101- PM	101-	A6H-8101- R100		A6H-8102- P		A6H-8102- PM		A6H-8102- R100	
10	A6H-0101- P		A6H-0101- PM		A6H-0101- R100		A6H-0102- P		A6H-0102- PM		A6H-0102- R100	

Note: Order in multiples of the package quantity.

■Ratings/Characteristics

Rating (resistive load)		25 mA at 24 VDC 10 μA (minimum current) at 3.5 VDC				
Ambient operating temperature		-20 to +70°C at 60% max. (with no icing or condensation)				
Ambient operating humidity		35% to 95% (at +5 to +35°C)				
Insulation resistance		100 MΩ min. (at 250 VDC with insulation tester)				
Contact resistance (initial value)		200 mΩ max.				
Dielectric strength	Between terminals	300 VAC for 1 min				
Vibration resistance	Malfunction	10 to 55 Hz, 1.5-mm double amplitude				
Shock resistance	Malfunction	300 m/s ² min.				
Durability Electrical		1,000 operations min.				
Washing		Standard models: Not possible, Models with seal tape: Possible				
Degree of protection		IEC IP40				
Operating force		0.29 to 4.9 N {30 to 500 gf}				
Weight		0.06 g (2 poles) 0.09 g (4 poles) 0.12 g (6 poles) 0.15 g (8 poles) 0.18 g (10 poles)				

■Dimensions (Unit: mm)

● Flat Actuator

Standard

A6H-□101

A6H-□101-P

A6H-□101-PM

A6H-□101-R100



With Seal Tape

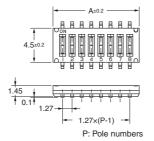
A6H-□102

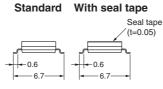
A6H-□102-P

A6H-□102-PM

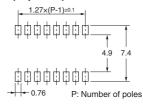
A6H-□102-R100







Dimensions of PCB Pad (Reference) (Top View)



No. of poles	Mo	Dimension A	
	Standard		
2	A6H-2101	A6H-2102	3.77
4	A6H-4101	A6H-4102	6.31
6	A6H-6101	A6H-6102	8.85
8	A6H-8101	A6H-8102	11.39
10	A6H-0101	A6H-0102	13.93

Note: Unless otherwise specified, a tolerance of ±0.4 mm applies to all dimensions.

■Internal Connection

Contact Form (Top View)



■Precautions

Be sure to read the Safety precautions common to all DIP Switches for correct use.

Contact: www.omron.com/ecb

Note: Do not use this document to operate the Unit.

Application examples provided in this document are for reference only. In actual applications, confirm equipment functions and safety before using the product.
 Consult your OMRON representative before using the product under conditions which are not described in the manual or applying the product to nuclear control systems, railroad systems, aviation systems, vehicles, combustion systems, medical equipment, amusement machines, safety equipment, and other systems or equipment that may have a serious influence on lives and property if used improperly. Make sure that the ratings and performance characteristics of the product provide a margin of safety for the system or equipment, and be sure to provide the system or equipment with double safety mechanisms.

Mouser Electronics

Authorized Distributor

Click to View Pricing, Inventory, Delivery & Lifecycle Information:

Omron:

A6H-0102-PM A6H-4101-PM