HS(M) Series

Aluminum Housed Resistors





Ohmite and Arcol's aluminum housed resistors are now available in this new version. The HS(M) has the ability to connect with a faston connector and does not need to solder wires to the standard terminals. This saves time and ensures a good connection to the resistor.

FEATURES

- High power to volume
- · Wound to maximize High Pulse capability
- Values from R005 to 100K
- Custom designs welcome
- Ability to connect to a 250 series faston connector
- RoHS Compliant

SERIES SPECIFICATIONS											
	Power	Watts						Typical	Standard Heatsink		
Size	rating on std. heat- sink @25°C	with no heatsink @25°C	Resistance range	Limiting element voltage	Voltage proof AC Peak	Voltage proof AC rms	Approx weight (g)	surface rise HS mounted	cm ²	Thick- ness (mm)	
HS25M	25	9	R005-36K	550	3500	2500	14	4.2	535	1	
HS50M	50	14	R01-86K	1250	3500	2500	32	3.0	535	1	
HS75M	75	24	R01-50K	1400	6363	4500	85	1.1	995	3	
HS100M	100	30	R01-70K	1900	6363	4500	115	1.0	995	3	
HS150M	150	45	R01-100K	2500	6363	4500	175	1.0	995	3	

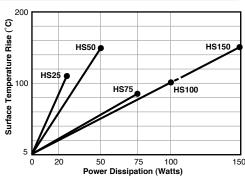
	CHARAC	TERISTICS		
Tolerance (Code)	Standard $\pm 5\%$ (J) and $\pm 10\%$ (K). Also available $\pm 1\%$ (F), $\pm 2\%$ (G) and $\pm 3\%$ (H)	Heat Dissipation Whilst the use of resistances is accomaximum heat tracompound be appochassis mounting hot spot temperatesistor must be resistance for the		
Tolerance for low Ω values	Typically ≥ R05 ±5% ≤ R047 ±10%			
Temperature coefficients	Typical values < 1K 100ppm Std. > 1K 25ppm Std. For lower TCR's please contact Ohmite			
Insulation resis- tance (Dry)	10,000 MΩ minimum			
Power dissipation	At high ambient temperature dissipation derates linearly to zero at 200°C			
Ohmic values	From R005 to 100K depending on wattage size	reliip. Kise & Pur		
Low inductive (NHS)	Specify by adding N before HS(M) Series code, e.g. NHSM50	Surface tempera- ture of resistor related to power dissipation. The		
NHS ohmic value	Divide standard HS(M) maximum value by 4			
NHS working volts	Divide standard HS(M) maximum working voltage by 1.414	resistor is stan- dard heatsink		

Heat Dissipation

Whilst the use of proprietary heat sinks with lower thermal resistances is acceptable, uprating is not recommended. For maximum heat transfer it is recommended that a heat sink compound be applied between the resistor base and heat sink chassis mounting surface. It is essential that the maximum hot spot temperature of 200°C is not exceeded, therefore, the resistor must be mounted on a heat sink of correct thermal resistance for the power being dissipated.

Temp. Rise & Power Dissipation

Surface temperature of resistor related to power dissipation. The resistor is standard heatsink mounted using a proprietary heatsink compound.



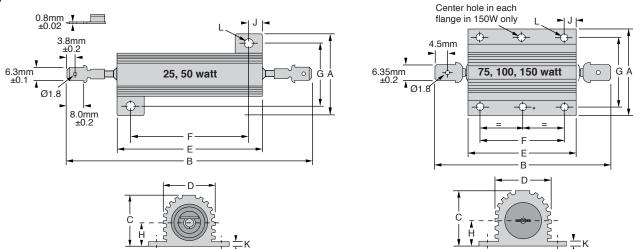
(continued)

HS(M) Series

Aluminum Housed Resistors

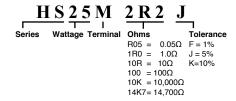
DIMENSIONS

(mm)



Size	A max.	B max.	C max.	D max.	E max.	F ±0.3	G ±0.3	H max.	J max.	K max.	L ±0.25
HS25M	28.0	68.5	14.8	14.2	27.3	18.3	19.8	7.7	5.2	2.6	3.2
HS50M	28.0	93.0	14.8	14.2	49.1	39.7	21.4	8.4	5.2	2.6	3.2
HS75M	47.5	76.7	24.1	27.3	48.7	29.0	37.0	11.8	10.4	3.7	4.4
HS100M	47.5	93.2	24.1	27.3	65.2	35.0	37.0	11.8	15.4	3.7	4.4
HS150M	47.5	125.7	24.1	27.3	97.7	58.0	37.0	11.8	20.4	3.7	4.4

ORDERING INFORMATION





Mouser Electronics

Authorized Distributor

Click to View Pricing, Inventory, Delivery & Lifecycle Information:

Ohmite:

HS25M 100R J M303 HS25M 220R J M303 HS50M 47R J M303 HS25M 22R J M303 HS25M 6R8 J M303 HS25M 4R7 J M303 HS25M 33R J M303 HS75M 16R J M407 HS50M 22R J M303 HS50M 33R J M303 HS25M 15R J M303 HS50M 2K2 J M303 HS50 M10R J M303 HS50M 15R J M303 HS50M 1R J M303 HS100M 100R JM407 HS100M 150R JM407 HS150M 33R J M407 HS150M 330R JM407 HS150M 4R7 JM407 HS150M 1R J M407 HS150M 3R3 JM407 HS150M 10R JM407 HS25M 27R J M303 HS50M 50R J M303 HS25M 47R J M303 HS100M 220R JM407 HS25M 68R J M303 HS25M 1R J M303 HS25M 56R J M303 HS100M 47R JM407 HS25M 2R2 J M303 HS75M 220R J M407 HS25M 150R J M303 HS50M 1K J M303 HS25M 10R J M303 HS25M 15K J M303 HS25M 10R J M303 HS25M 10R J M303 HS25M 15K J M303 HS75M R1 J M407 HS25M 10K J M303 HS150M 100R JM407 HS50M 4R7 J M303 HS25M 4K7 J M303