RX/TX WIRELESS CHARGING COILS

AWCCA-20N20H20-C01-B



FEATURES

- Wireless Charging Transmitter or Receiver Coil
- 6.3µH inductance
- Optimzed for 5V operation
- Space saving 20.0mm diameter
- Low 2.0mm profile
- High permeability shielding to protect sensitive electronics
- Durable construction, industrial -25°C to 85°C operating temperature

APPLICATIONS

- Wearables and IoT
- **Smart Watches**
- **Medical Devices**
- Digital Cameras and Camcorders
- Consumer Electronics
- **Portable Electronics**
- Portable Audio
- Portable lighting

MAXIMUM RATINGS

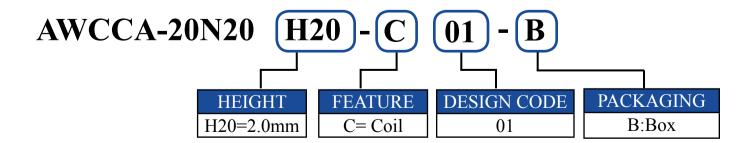
Item	Value
Operating Temperature	$T=-25^{\circ}C \sim 85^{\circ}C$,
Range	RH≤ 90%.
Storage Temperature	-25°C~85°C,
Range	70%RH (Max.)

ELECTRICAL SPECIFICATIONS

Part Number	Inductance	DC Resistance	Q	
AWCCA-20N20H20-C01-B	$6.3 \mu H \pm 10\%$	150mΩ MAX	34±30%	
Test Condition	100KHz / 1V	20±10°C	100KHz/1V	
Test Equipment	Agilent E4980A			
Test Environment	Temperature: 20±10°C, RH: 65% ±20%			

Test Conditions: Ambient Temperature: $20\pm10^{\circ}$ C, RH: $65\% \pm 20\%$.

PART IDENTIFICATION



REVISED: 08/09/2016

> ABRACON IS ISO9001-2008 CERTIFIED



5101 Hidden Creek Lane Spicewood TX 78669 Phone: 512-371-6159 | Fax: 512-351-8858 For terms and conditions of sale please visit: www.abracon.com

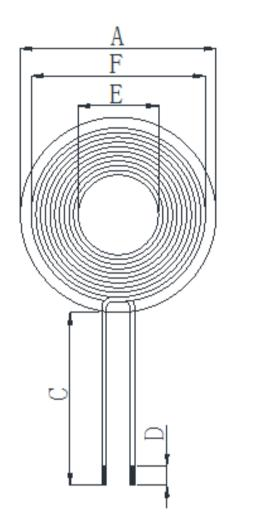
RX/TX WIRELESS CHARGING COILS

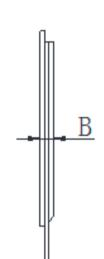
AWCCA-20N20H20-C01-B



MECHANICAL DIMENSIONS (ALL DIMENSIONS ARE IN mm)

Tolerances are ±0.2mm, unless otherwise specified*





Dimensions of AWCCA-20N20H20-C01-B

Item	A	В	C	D	E	\mathbf{F}
Spec	20.0 REF	2.5MAX	20.0 REF	3.0 REF	7.0 REF	17.5 REF

Winding Details of AWCCA-20N20H20-C01-B

Number of Coils	Wire	Number of Turns	Inductance
1	φ 0.08*24	18	6.3±10%µH

Wave Soldering Profile: Not suitable for wave soldering

Manual Soldering: 350°C Max, 3secs

Packaging: Box, 100pcs MOQ

STORAGE AND OPERATIONAL CONDITIONS

Storage Conditions

- 1. Recommended storage conditions: -25°C~85°C, 70%RH (Max.)
- 2. Service life: Within the limits of six month from being produced.
- 3. The appearance and solder ability should be checked, if product is not in expiry date.

Operation Conditions

1. Use condition limit: $T=-25^{\circ}C \sim 85^{\circ}C$, $RH \le 90\%$.

Pho For

5101 Hidden Creek Lane Spicewood TX 78669 Phone: 512-371-6159 | Fax: 512-351-8858 For terms and conditions of sale please visit: www.abracon.com **REVISED:** 08/09/2016

ABRACON IS ISO9001-2008 CERTIFIED



RX/TX WIRELESS CHARGING COILS

AWCCA-20N20H20-C01-B



NOTES

- 1. The parts are manufactured in accordance with this specification. If other conditions and specifications which are required for this specification, please contact ABRACON for more information.
- 2. ABRACON will supply the parts in accordance with this specification unless we receive a written request to modify prior to an order placement.
- 3. In no case shall ABRACON be liable for any product failure from in appropriate handling or operation of the item beyond the scope of this specification.
- 4. When changing your production process, please notify ABRACON immediately.
- 5. ABRACON LLC's products are COTS Commercial-Off-The-Shelf products; suitable for Commercial, Industrial and, where designated, Automotive Applications. ABRACON's products are not specifically designed for Military, Aviation, Aerospace, Life-dependant Medical applications or any application requiring high reliability where component failure could result in loss of life and/or property. For applications requiring high reliability and/or presenting an extreme operating environment, written consent and authorization from ABRACON LLC is required. Please contact ABRACON LLC for more information.
- 6. All specifications and Marking will be subject to change without notice.



REVISED:

08/09/2016

ABRACON IS ISO9001-2008 CERTIFIED

Mouser Electronics

Authorized Distributor

Click to View Pricing, Inventory, Delivery & Lifecycle Information:

ABRACON:

AWCCA-20N20H20-C01-B